

1.20M

TOTAL SALES

141

AVERAGE SALES

8523

NO OF ITEMS

3.9

Avg Rating

FILTER PANNEL

Outlet Location Type

All

Outlet Size

All

Item Type

All

Total Sales

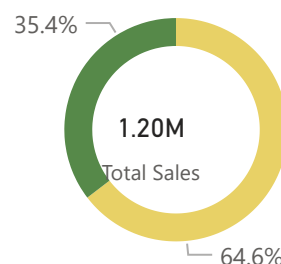
Average Sales

No.of Items

Avg Rating

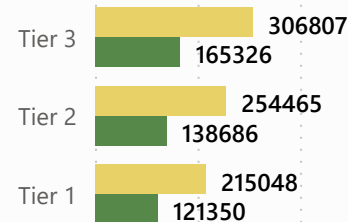
FAT CONTENT

Low Fat Regular

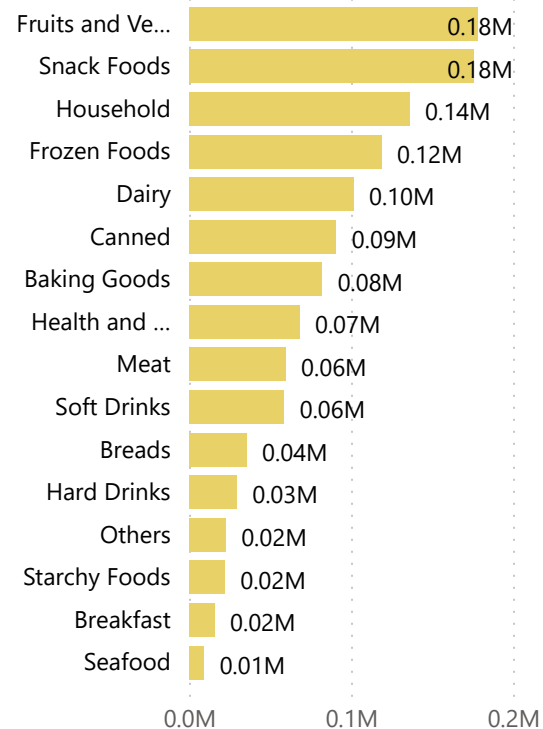


FAT BY OUTLET

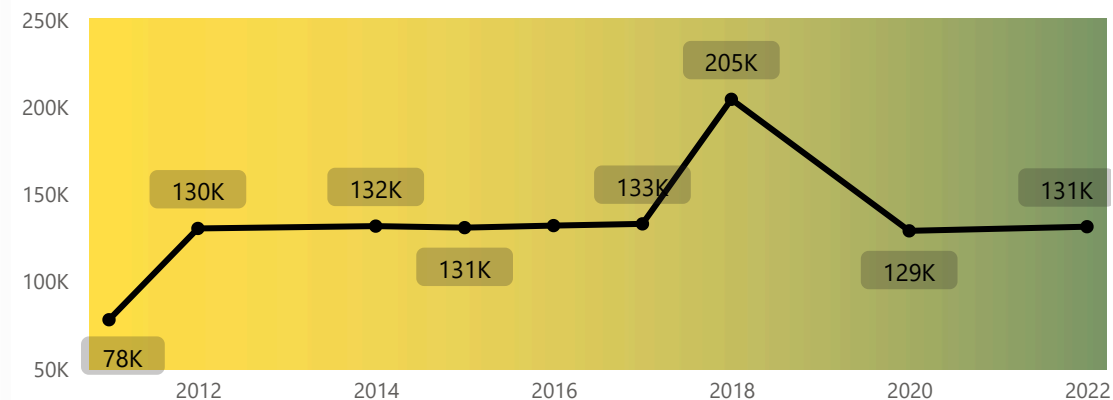
Low Fat Regular



ITEM TYPE

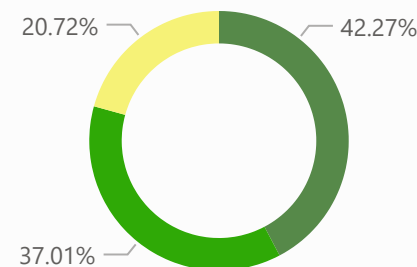


OUTLET ESTABLISHMENT

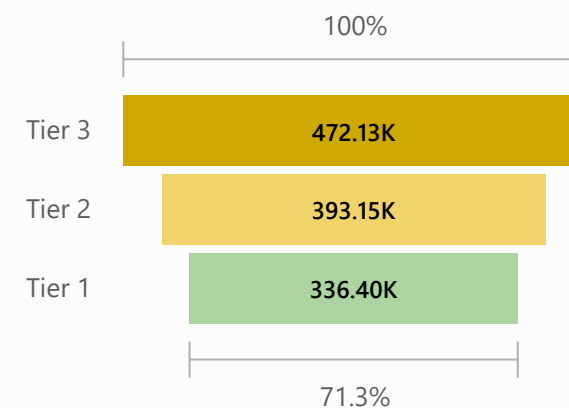


OUTLET SIZE

Medium Small High



OUTLET LOCATION



Outlet Type	Total Sales	No.of Items	Average Sales	Avg Rating	Item Visibility
Grocery Store	151.94K	1083	140.29	4	0.10
Supermarket Type2	131.48K	928	141.68	4	0.06
Supermarket Type1	787.55K	5577	141.21	4	0.06
Supermarket Type3	130.71K	935	139.80	4	0.06