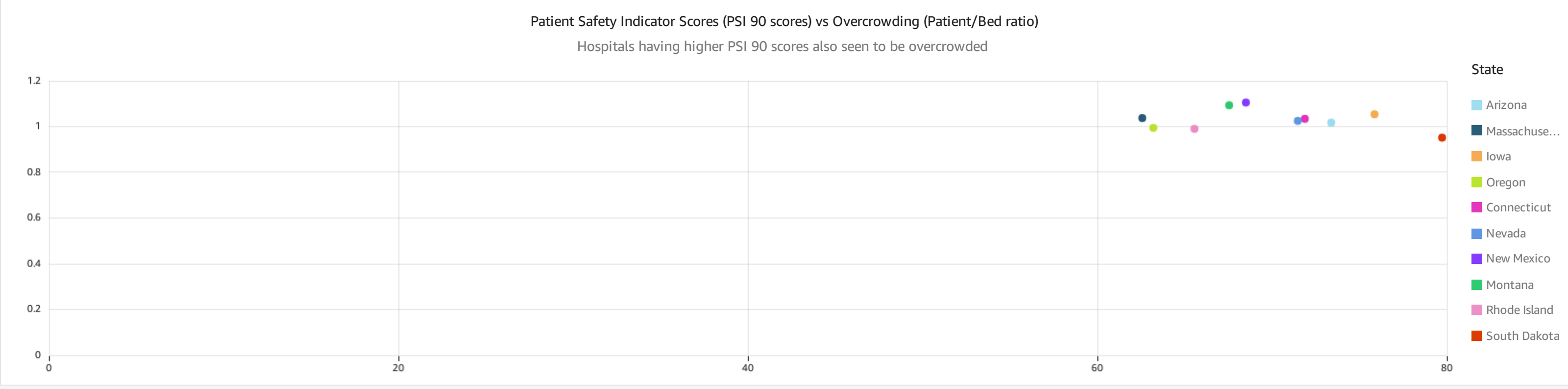
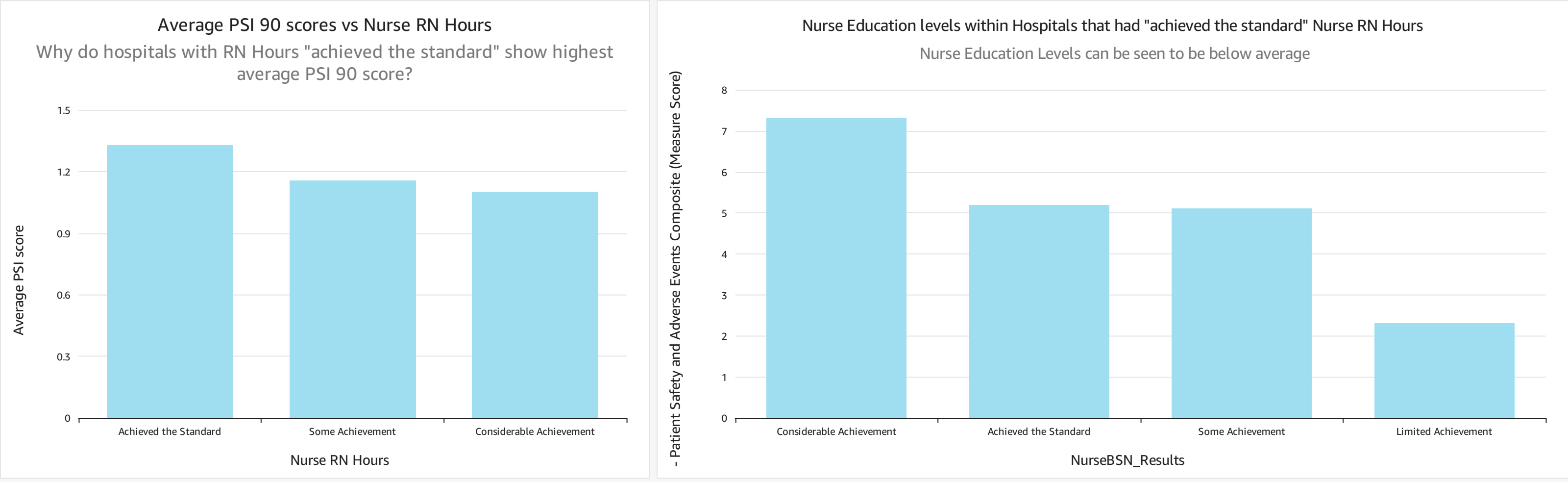
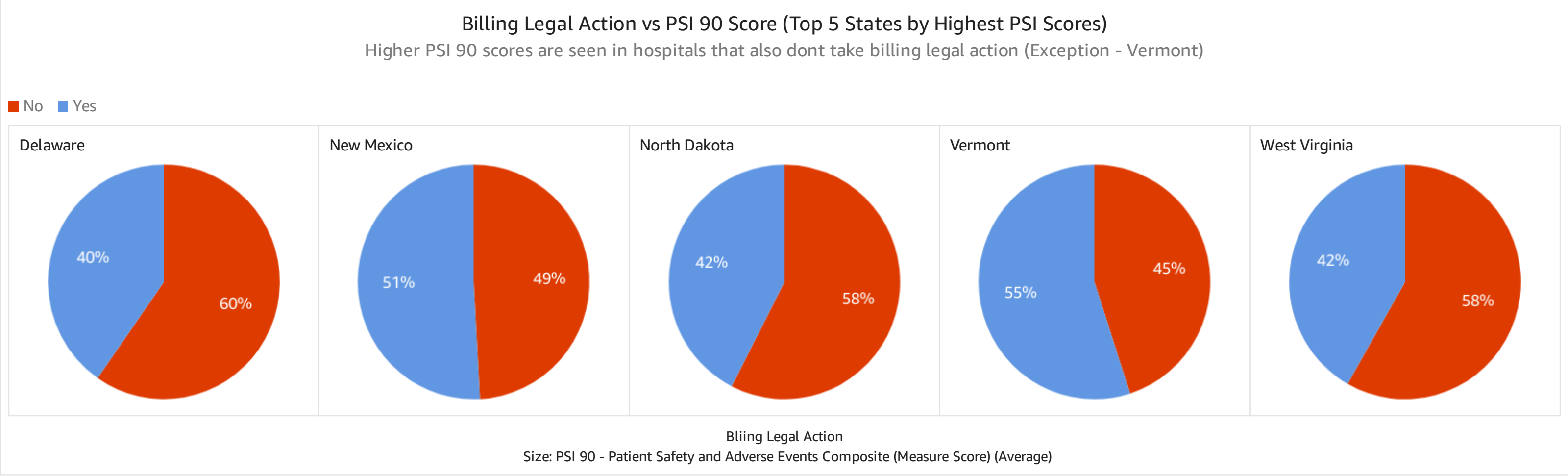
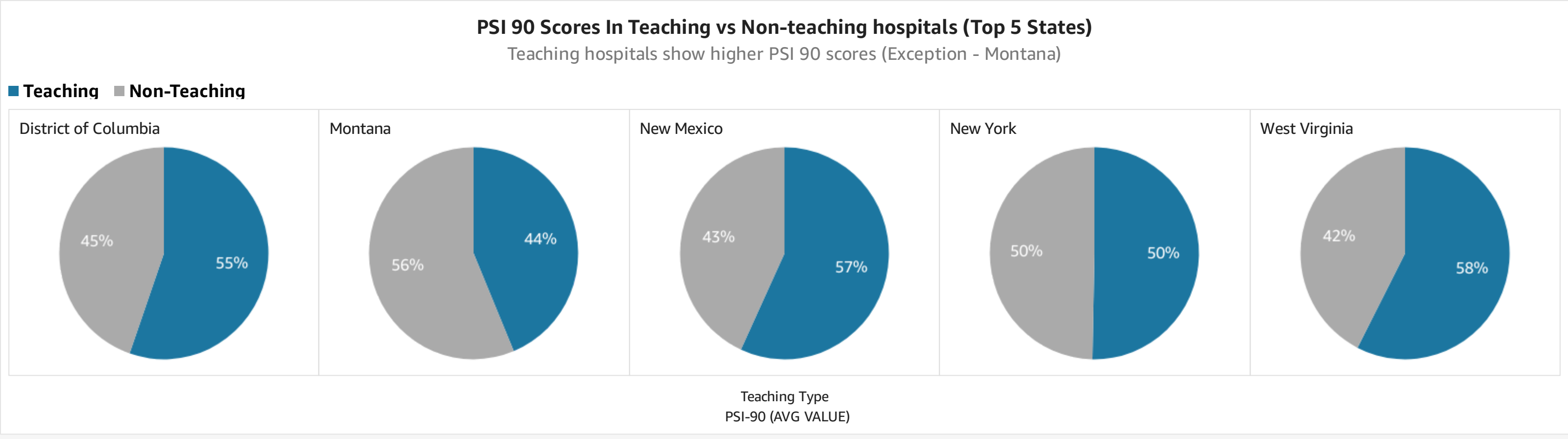







PATIENT SAFETY INDICATORS

Patient Safety Indicator (PSI) 90 Score by State				
State	State_Teaching_Type_BothOrOne	Billing_Legal_BothOrOne	PSI 90 - Patient Safety and	Patient to Bed ratio
Delaware	All Teaching or All Non-Teaching	Contains hospitals that have AND haven't taken billing legal action	1.27	43.09
District of Columbia	Both	Contains hospitals that have all EITHER taken action or not	1.25	43.3
West Virginia	Both	Contains hospitals that have AND haven't taken billing legal action	1.2	56.58
North Dakota	All Teaching or All Non-Teaching	Contains hospitals that have AND haven't taken billing legal action	1.14	49.34
Vermont	All Teaching or All Non-Teaching	Contains hospitals that have AND haven't taken billing legal action	1.13	49.87
New Mexico	Both	Contains hospitals that have AND haven't taken billing legal action	1.11	68.5
New York	Both	Contains hospitals that have AND haven't taken billing legal action	1.09	59.69
Montana	Both	Contains hospitals that have AND haven't taken billing legal action	1.09	67.54
Mississippi	Both	Contains hospitals that have AND haven't taken billing legal action	1.08	55.29



OVERCROWDING IN HOSPITALS (Patient-to-bed) Ratio)



Top 5 U.S. States with the Most Overcrowded (highest patient to bed ratio) Hospitals

State	Patient to Bed ratio
South Dakota	79.73
Iowa	75.86
Arizona	73.39
Connecticut	71.88
Nevada	71.47

