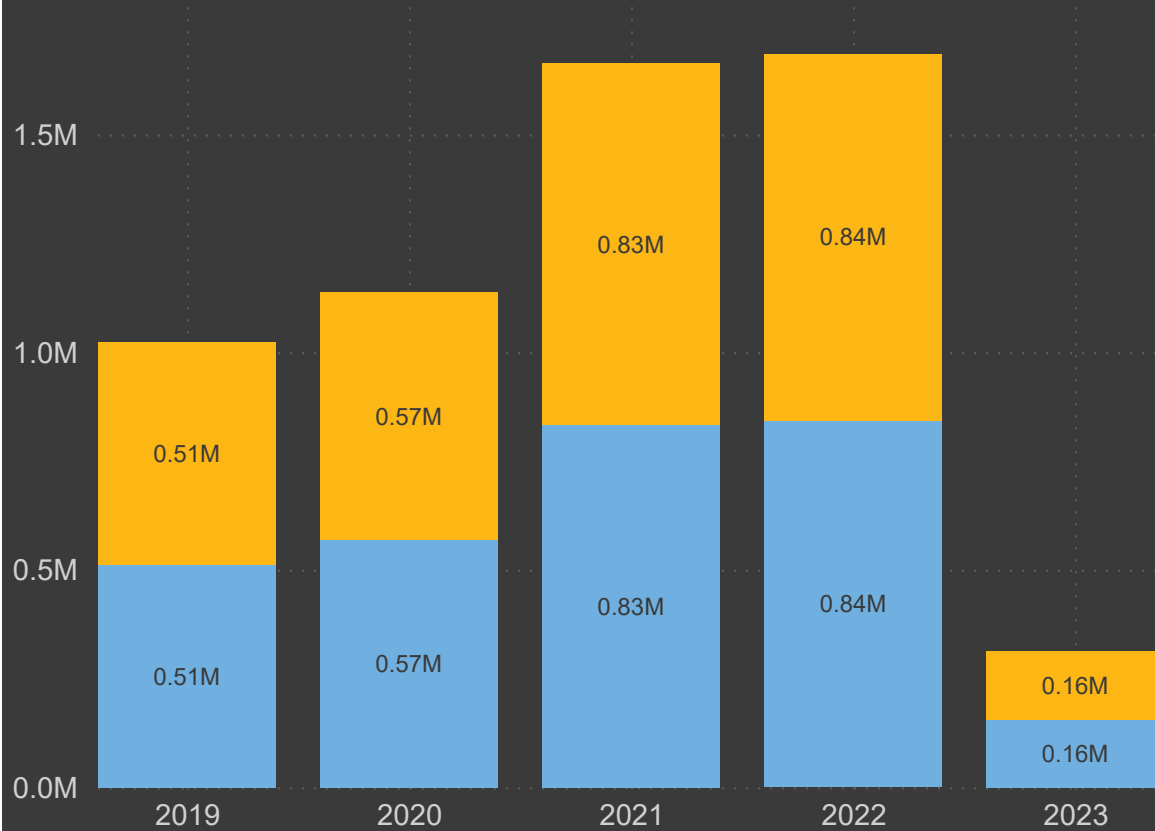




Tata Open	Tata Close	Tata High	Tata low
3.28M	3.28M	3.32M	3.25M

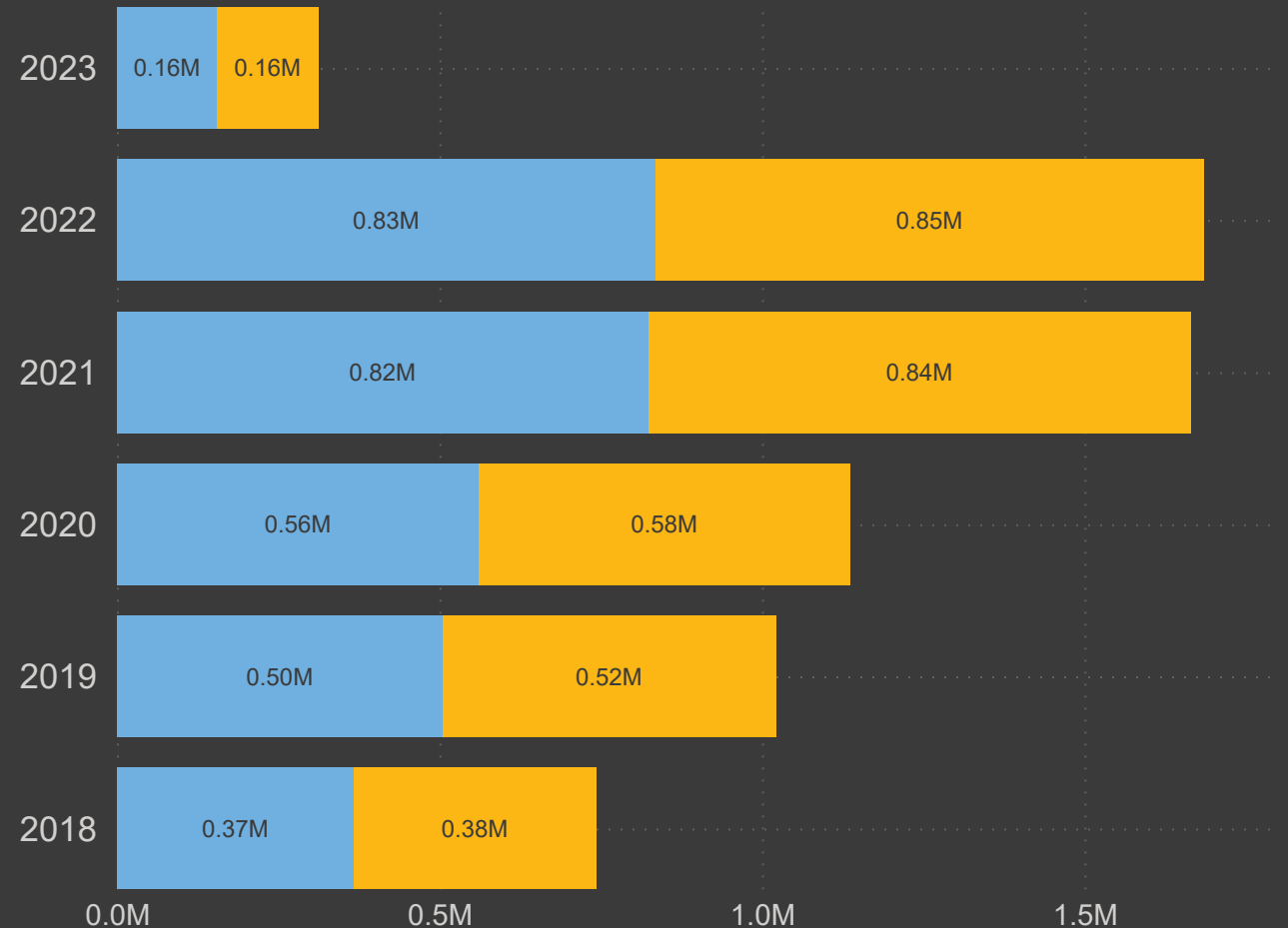
TCS Market Summary

● Sum of Tata Open ● Sum of Tata Close

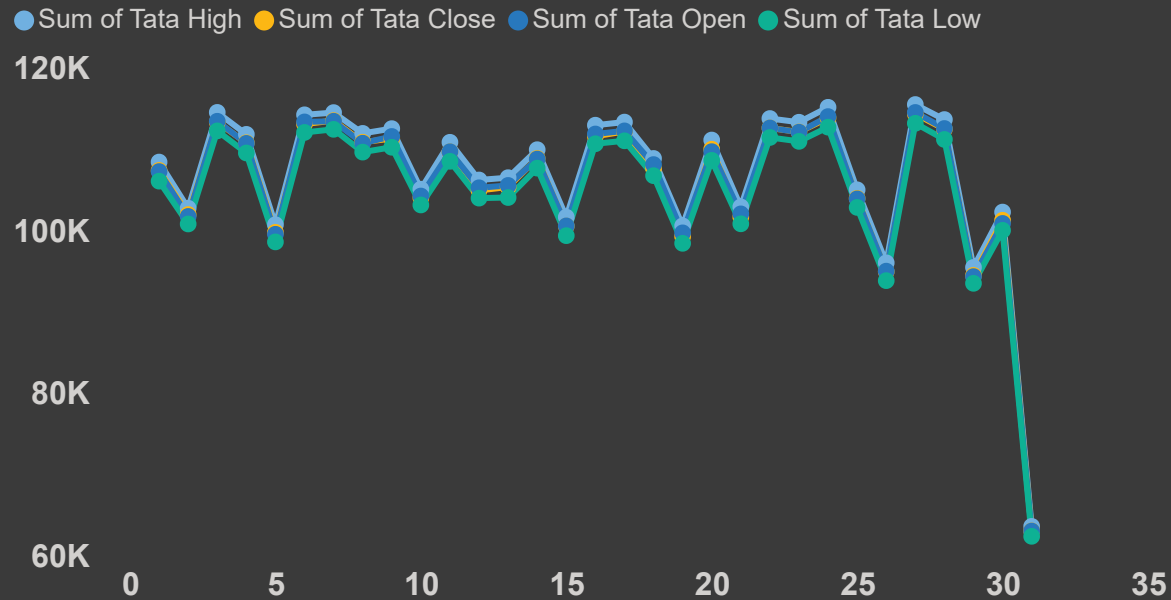


TCS Market Summary

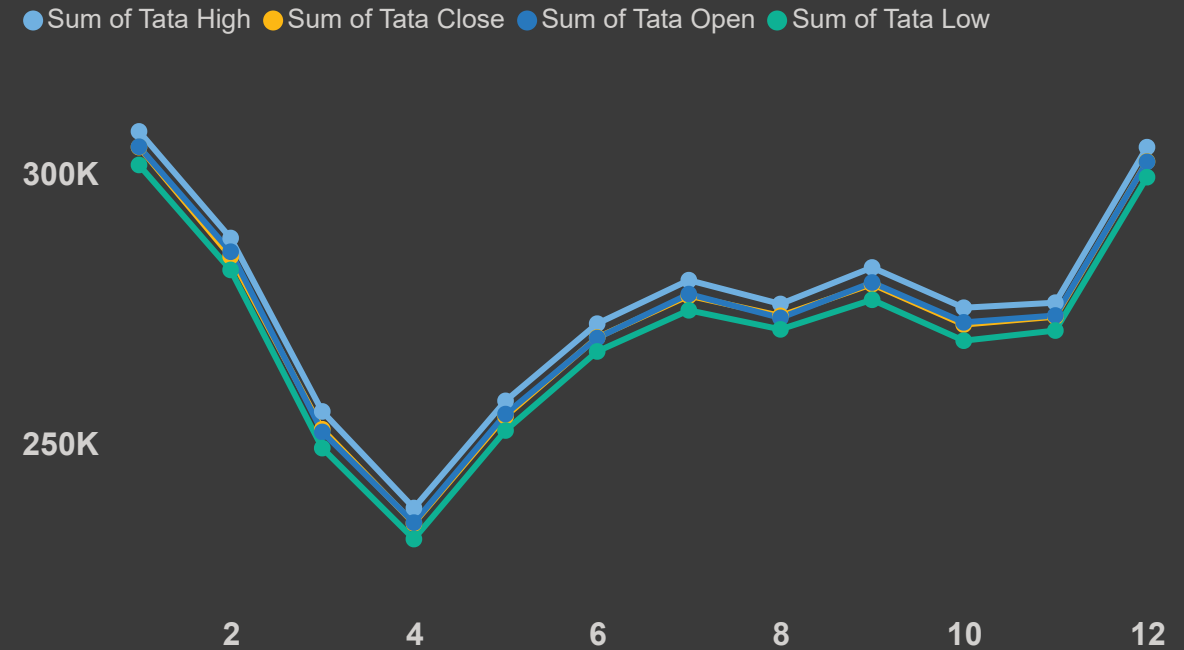
● Sum of Tata Low ● Sum of Tata High



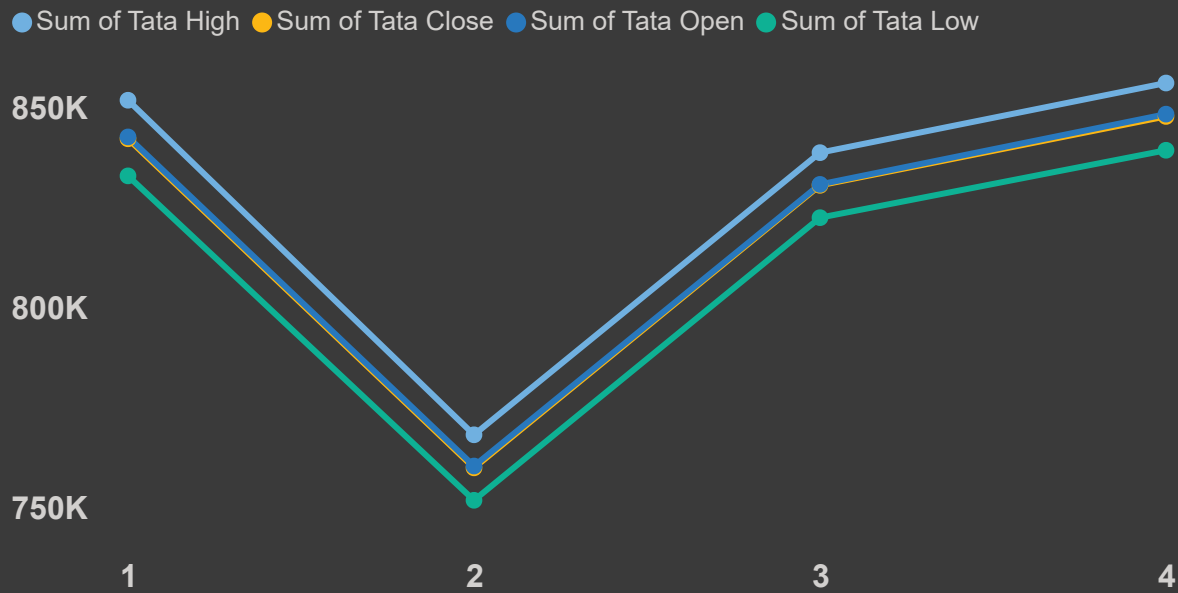
TCS Stock Daywise



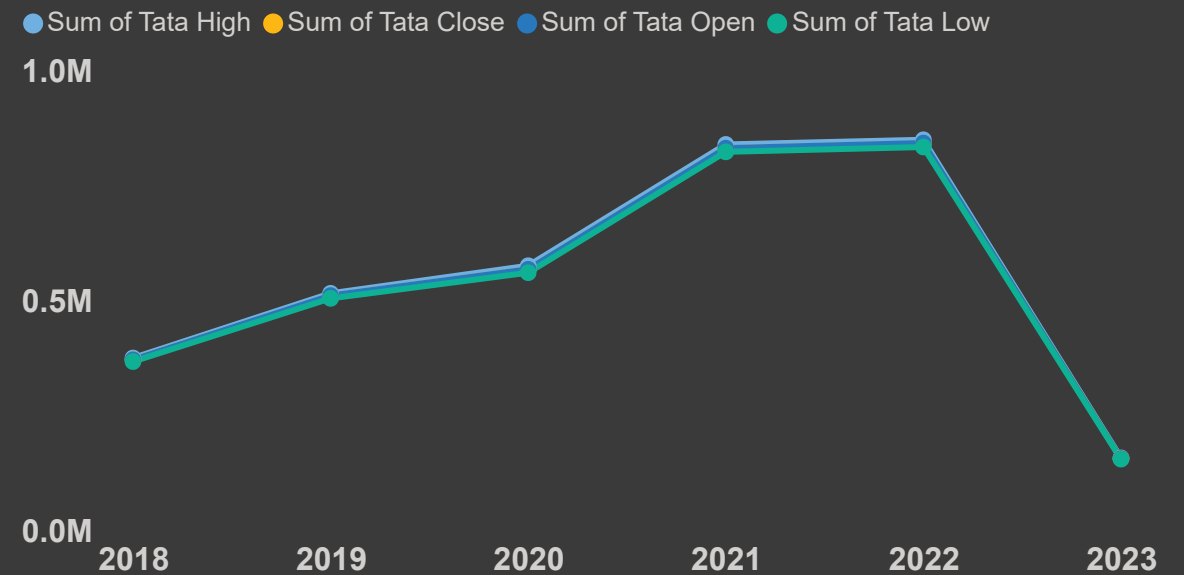
TCS Stock Monthwise



TCS Stock Quarterwise



TCS Stock Yearwise



Year	Quarter	Month	Day	Sum of Tata High	Sum of Tata Low	Sum of Tata Open	Sum of Tata Close
2022	Qtr 1	January	17	4,043.00	3,962.30	3,992.70	4,019.15
2022	Qtr 1	January	18	4,041.70	3,980.00	4,033.95	3,990.60
2022	Qtr 1	January	14	3,977.00	3,860.05	3,877.85	3,968.15
2021	Qtr 3	September	15	3,980.00	3,866.00	3,882.10	3,954.55
2021	Qtr 4	October	8	3,989.90	3,900.00	3,925.00	3,935.65
2022	Qtr 1	January	11	3,925.00	3,856.00	3,856.00	3,915.90
2022	Qtr 1	January	19	4,012.00	3,910.50	4,012.00	3,914.65
2021	Qtr 3	September	16	3,981.75	3,892.10	3,930.00	3,903.30
2022	Qtr 1	January	13	3,923.00	3,857.00	3,918.00	3,897.90
2021	Qtr 4	October	7	3,899.00	3,820.05	3,830.00	3,892.90
2021	Qtr 3	September	14	3,896.50	3,825.00	3,849.95	3,885.90
2022	Qtr 1	January	4	3,889.15	3,811.70	3,831.10	3,884.75
2022	Qtr 1	January	10	3,978.00	3,861.00	3,978.00	3,879.85
2021	Qtr 3	September	24	3,944.40	3,855.00	3,890.00	3,871.30
2021	Qtr 3	September	23	3,879.00	3,835.00	3,870.00	3,869.25
2021	Qtr 3	September	21	3,871.55	3,821.65	3,858.00	3,862.95
2021	Qtr 3	September	22	3,896.85	3,852.45	3,862.50	3,862.15
2022	Qtr 1	January	5	3,870.00	3,812.40	3,865.00	3,860.95
2022	Qtr 1	January	12	3,929.00	3,836.55	3,925.00	3,859.90
2022	Qtr 1	February	2	3,864.00	3,800.65	3,827.90	3,856.20
2022	Qtr 1	January	7	3,864.90	3,796.40	3,820.00	3,853.50
2021	Qtr 3	September	6	3,877.60	3,814.00	3,849.70	3,852.00
2021	Qtr 3	September	13	3,852.40	3,767.00	3,767.00	3,845.35
2021	Qtr 3	September	3	3,856.90	3,804.55	3,825.00	3,842.05
2021	Qtr 3	September	27	3,904.00	3,802.90	3,900.00	3,836.95
Total				33,15,146.94	32,46,703.48	32,82,408.75	32,80,687.32