

Cumulative Sales Value over Time



SALES PERFORMANCE CHART

Sales Conversion Rate

0.48

Total Sales

10.01M

Opportunities by Deal Stage



Sales Value by Sales Agent and Regional Office

Sales Agent	Central	East	West	Total
Anna Snelling	275056			275056
Boris Faz		261631		261631
Cassey Cress		450489		450489
Cecily Lampkin	229800			229800
Corliss Cosme		421036		421036
Daniell Hammack		364229		364229
Darcel Schlecht	1153214			1153214
Total	3346293	3090594	3568647	10005534

Sales Status

All

Sales Agent

All

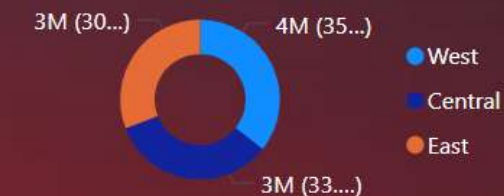
Total Sales Value by Sales Agent



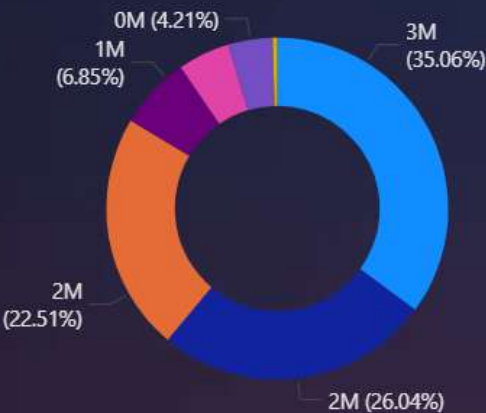
Conversion Days



Sum of Close Values by Regional Office

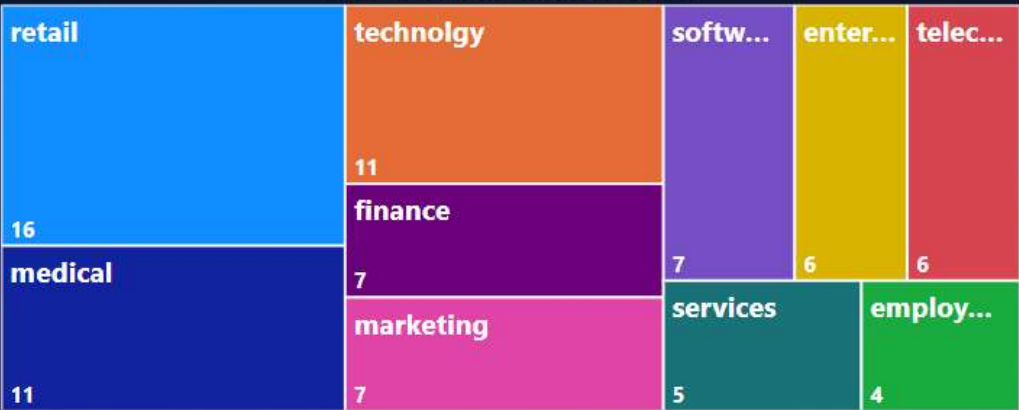


Sum of close value by product and deal stage



Account and Product Analysis

Count of Revenue by Sector



Product

All

Sector

All

Revenue

75 11698

Sum of Close Value by Office Location



Account Data

Account	Employees	Sector	Revenue	Year Establishe
Acme Corporation	2822	technology	1100	199
Betasoloin	495	medical	251	199
Betatech	1185	medical	647	198
Bioholding	1356	medical	587	201
Bioplex	1016	medical	327	199
Blackzim	1588	retail	497	200
Bluth Company	3027	technology	1242	199
Bubba Gump	2253	software	987	200
Cancity	2448	retail	719	200
Cheers	6472	entertainment	1270	199