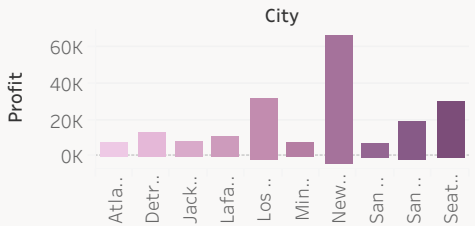
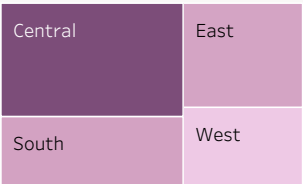


Sales Analysis Dashboard


Profit By City



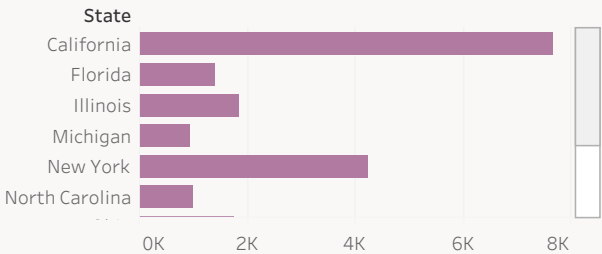
Avg Of Discount By Region



Avg Of Sales By it's Category



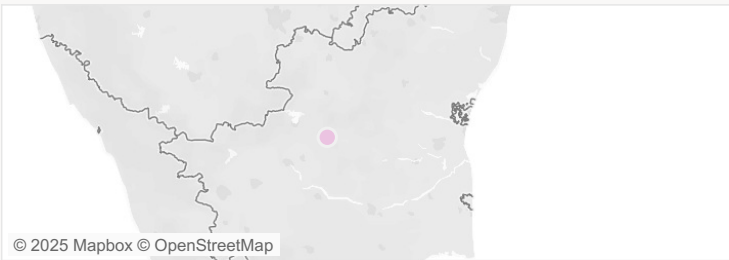
Sum Of Product Quantity By State



Sum Of Discount By Category



City By CNT(Sales Target)



City

Atlanta
Detroit
Jackson
-

Avg. Discount

0.1093 0.2404

Category

Furniture
Office Supplies
Technology

Quantity

To Null

Discount

4,189.4

Count of Sales Target

1 1,686