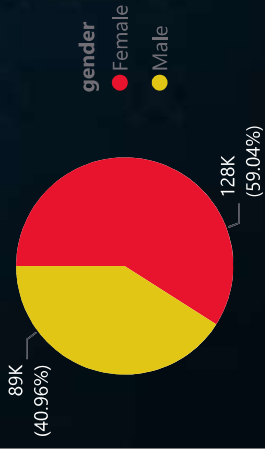
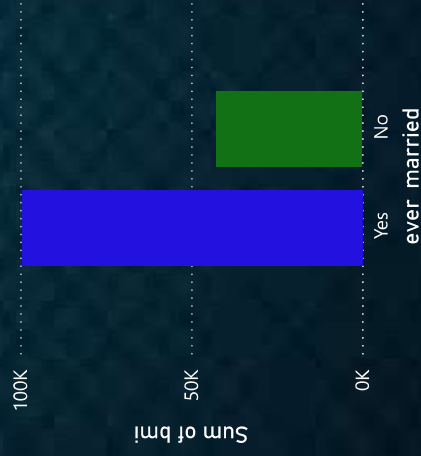


# DASHBOARD

Sum of age by gender



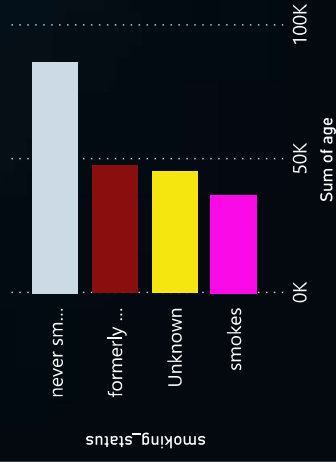
Sum of bmi by ever\_married



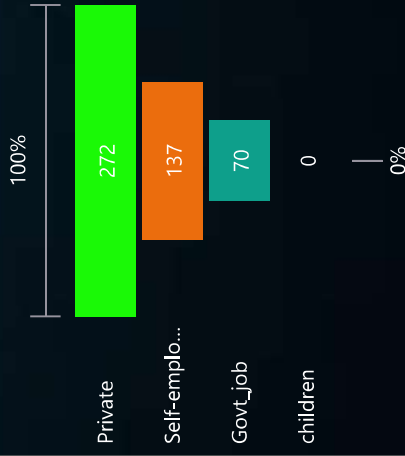
Count of ever\_married by heart\_disease



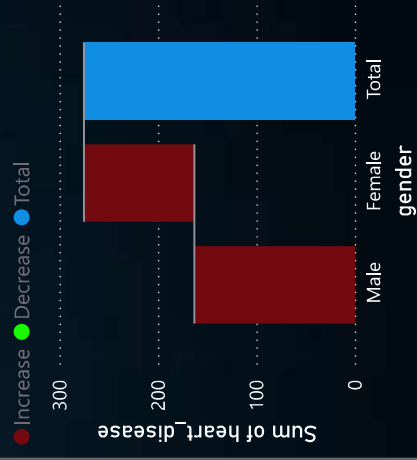
Sum of age by smoking\_status



Sum of hypertension by work\_type



Sum of heart\_disease by gender



527.70K

Sum of avg\_glucose\_level

479

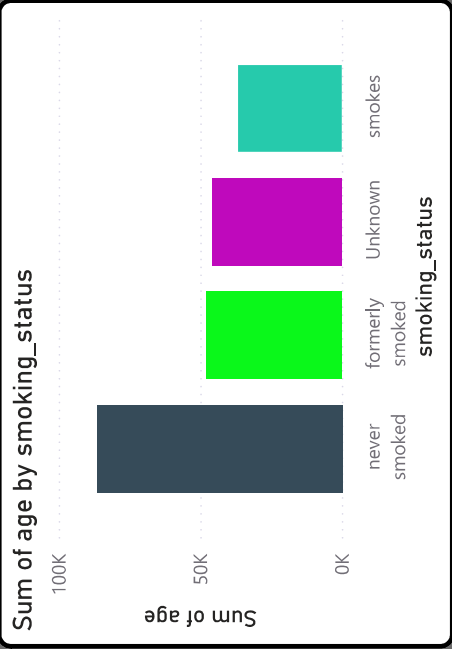
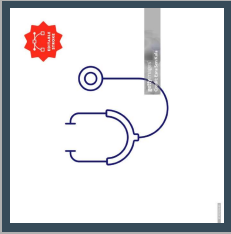
Sum of hypertension

141.95K

Sum of bmi

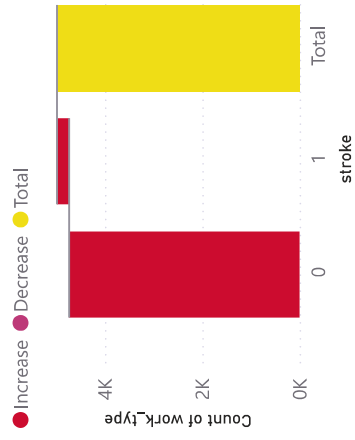
248

Sum of stroke



## WORK TYPE

Count of work\_type by stroke



## SUM OF AGE BY SMOKING STATUS

- work\_type
- ☐ children
  - ☐ Govt\_job
  - ☐ Private
  - ☐ Self-employed



## HOSPITAL DASHBOARD



275

Sum of heart\_disease

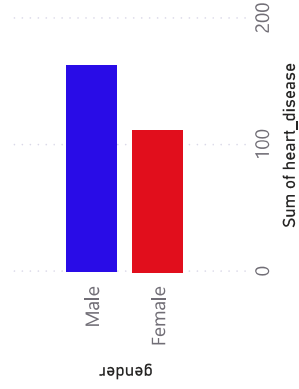
479

Sum of hypertension

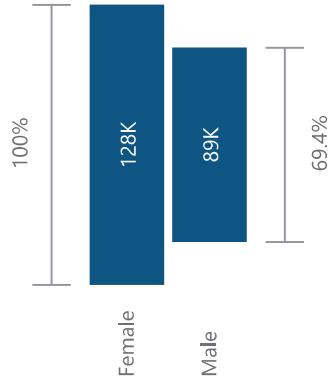
Sum of bmi by ever\_married



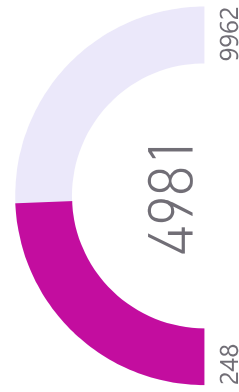
Sum of heart\_disease by gender



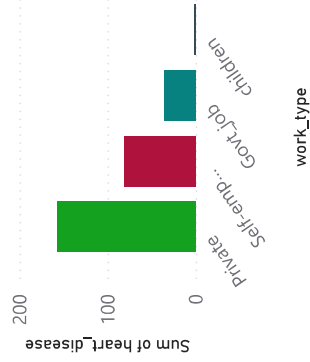
Sum of age by gender



Count of work\_type and Sum of stroke



Sum of heart\_disease by work\_type





## HOSPITAL SUM OF STROKE



248

Sum of stroke

Rural

First Residence type

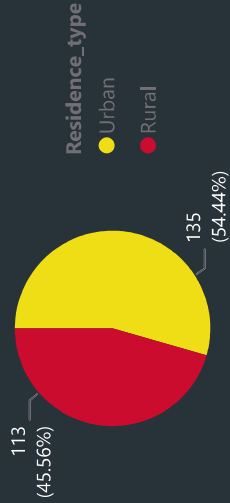
children

First work type

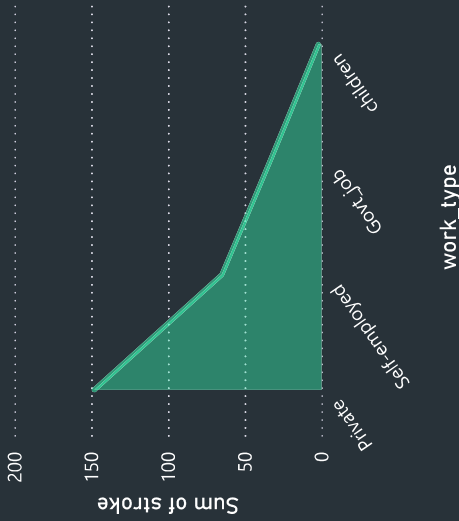
Sum of stroke by gender



Sum of stroke by Residence\_type



Sum of stroke by work\_type



gender Residence\_type ever\_married

gender	Residence_type	ever_married
Female	Rural	No
Female	Urban	No
Male	Rural	No
Male	Urban	No
Female	Rural	Yes
Female	Urban	Yes
Male	Rural	Yes
Male	Urban	Yes