

# blinkit

India's last Minute App

Outlet\_Location\_Type

All

Outlet\_Size

All

Item\_Type

All



Dashboard created by  
Kavi Bharathi R

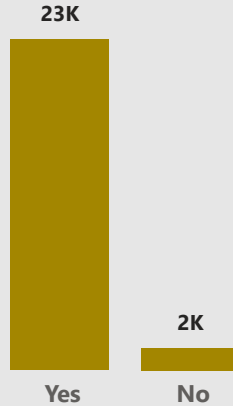
₹ 3M

Total Sales

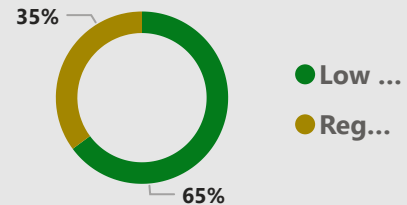
₹ 140

Average MRP

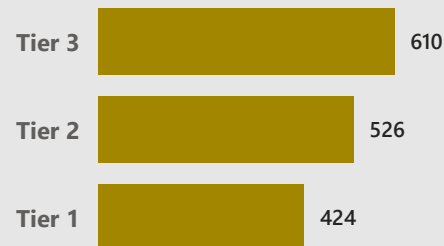
## Item Visibility vs Quantity Sold



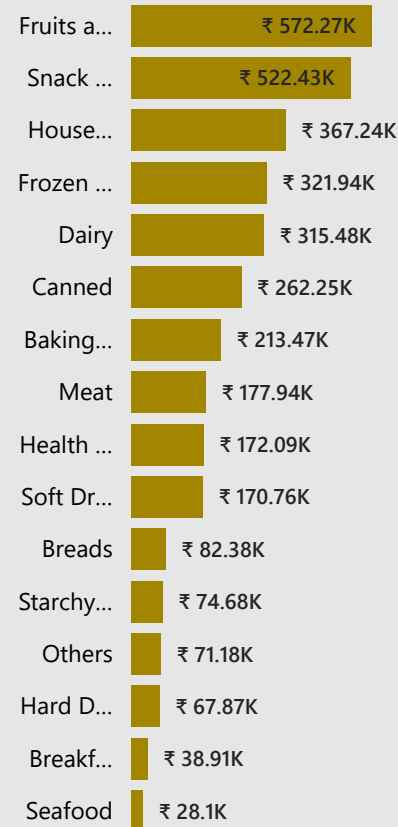
## Item Fat Content



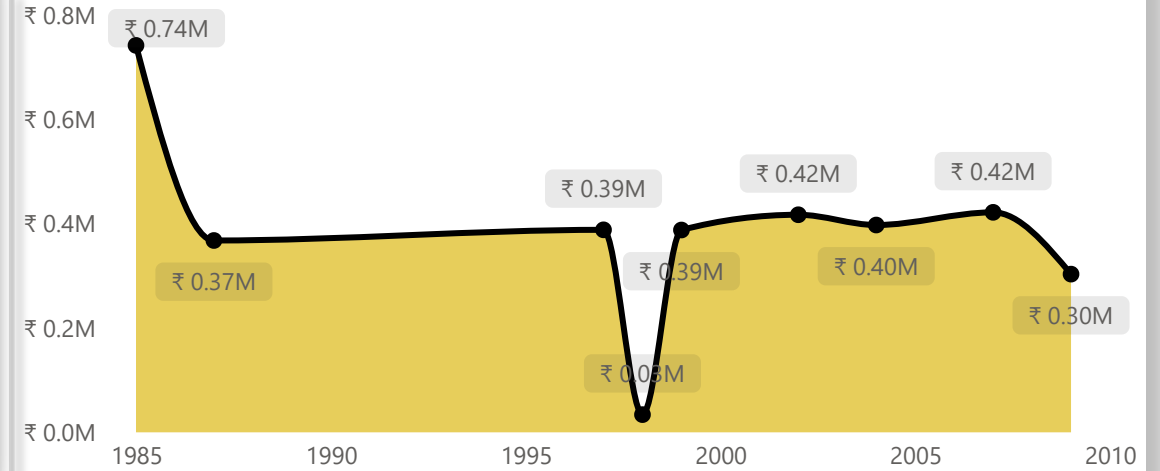
## Fat Content by Outlet Location



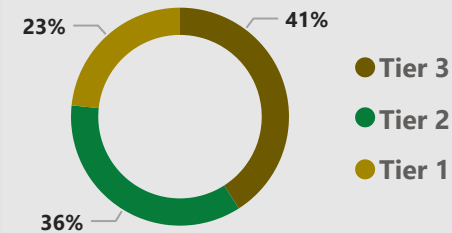
## Total Sales by Item\_Type



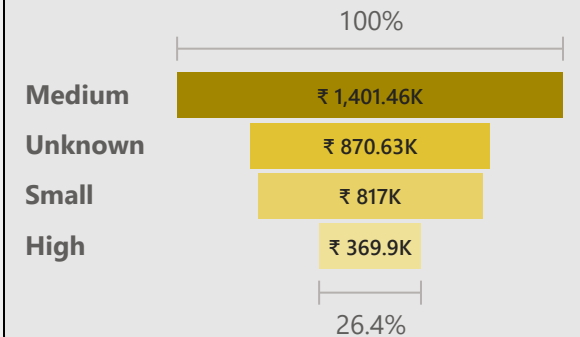
## Total Sales by Outlet\_Establishment\_Year



## Total Sales by Location



## Total Sales by Outlet\_Size



## Outlet Analysis

Outlet_Type	No Of Item Types	Sum of Item_MRP	Total Sales
Grocery Store	16	\$25.80K	₹ 63.23K
Supermarket Type1	16	\$144.20K	₹ 2,382.14K
Supermarket Type2	14	\$21.85K	₹ 303.27K
Supermarket Type3	16	\$26.05K	₹ 710.34K