



Supermarket sales

Customer type
All

Branch
All

Payment
All

Total Sales
322.97K

Total Quantity Sold
6K

Total Gross Income
15.38K

Month

Feb

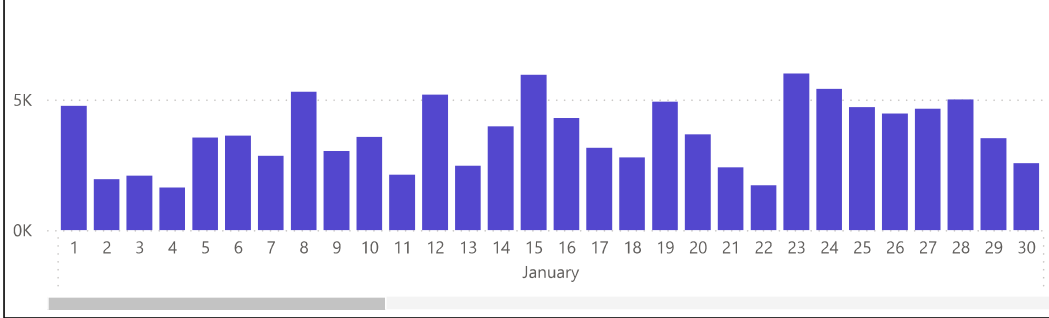
Jan

M...

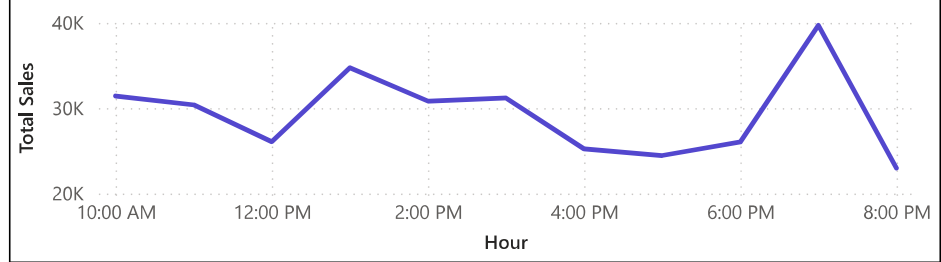
Weekday

All

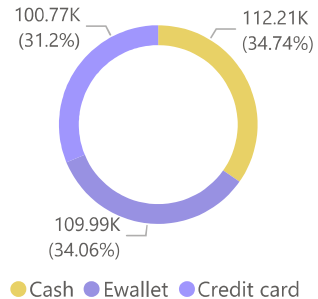
Total Sales by Month and Day



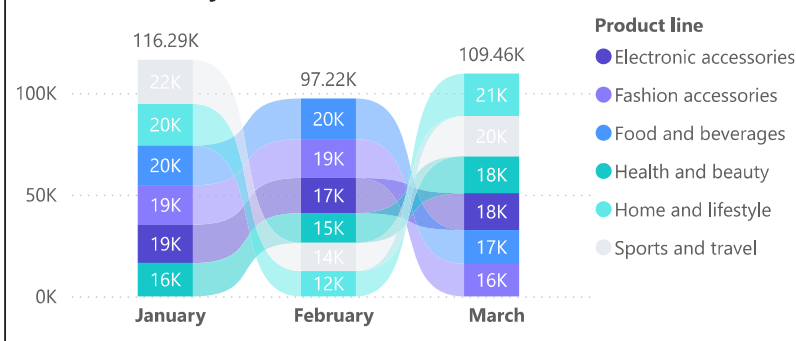
Total Sales by Hour



Total Sales by Payment



Total Sales by Month and Product line



Product line Total Sales Total Gross Income Total Quantity Sold

Electronic accessories	54,337.53	2,587.50	971
Food and beverages	56,144.84	2,673.56	952
Sports and travel	55,122.83	2,624.90	920
Home and lifestyle	53,861.91	2,564.85	911
Fashion accessories	54,305.90	2,586.00	902
Health and beauty	49,193.74	2,342.56	854