

CREDIT CARD CUSTOMER REPORT

Q4

Q3

Q2

Q1

week_start_date

All

Revenue

57M

Trans Amount

588M

Intrest Sum

7.98M

CSS

3.19

M

31M

F

26M

Gold

Blue

Silver

Platinum

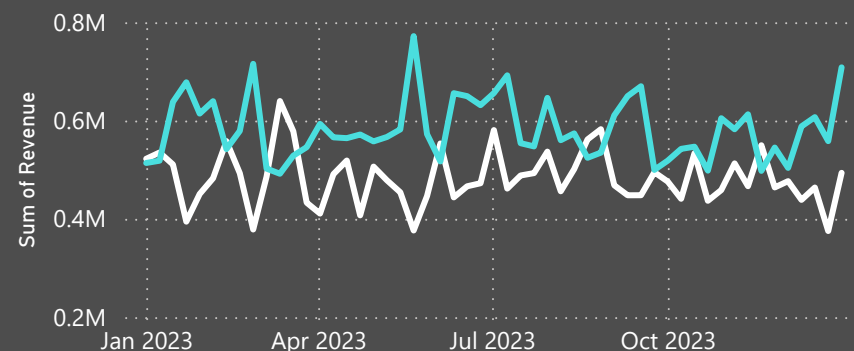
Swipe

Online

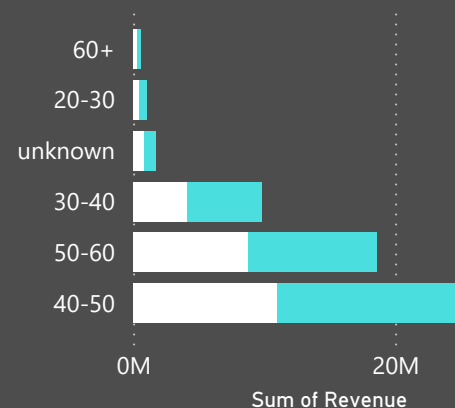
Chip

Revenue by Week

gender ● F ● M

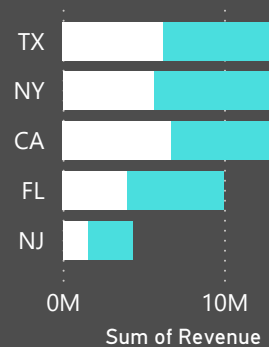


Age vs Revenue

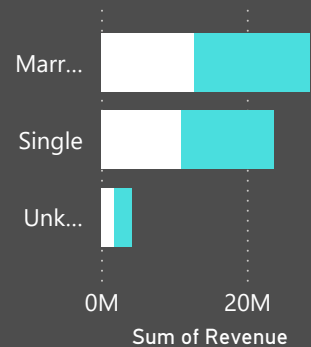


customer_job	Sum of Revenue	Sum of income	Sum of intrest_earned
Blue-collar	7040606	73516911	9,67,751.42
Businessman	17697472	190350431	25,84,604.01
Govt	8335534	90834727	11,82,230.84
Retirees	4617448	49619308	6,41,692.22
Selfemployeed	8542826	77659931	11,41,510.40
White-collar	10283124	105618475	14,64,690.92
Total	56517011	587599783	79,82,479.81

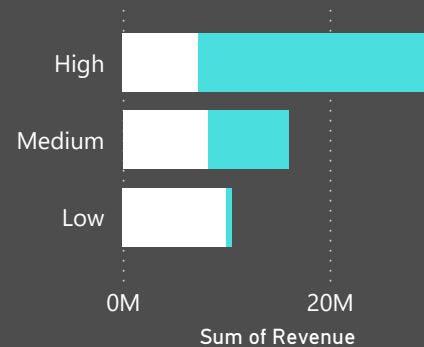
Top 5 State



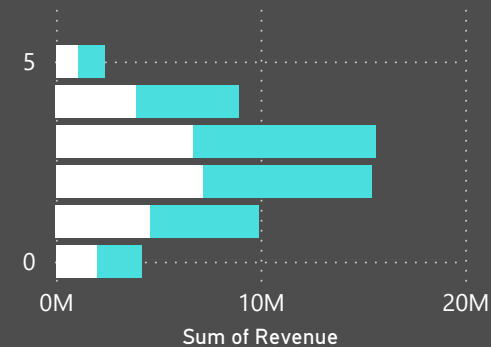
Revenue by Marital St



Revenue by Income Type



Revenue by Dependent



Revenue by education

