



# Digital Portfolio



STUDENT NAME: Kavitha U  
REGISTER NO AND NMID: astvu24924924u09008  
DEPARTMENT: BCA  
COLLEGE: SSS COLLEGE FOR WOMEN IN ARNI ,  
THIRUVALLUVAR UNIVERSITY



# PROJECT TITLE

- *The student Digital Portfolio is a personal web-based platform created to showcase my **skills, achievements, and projects** . It is developed using basic web technologies: **HTML, CSS, and JavaScript**. The portfolio reflects my identity as a **Computer Science student**.*

# AGEND

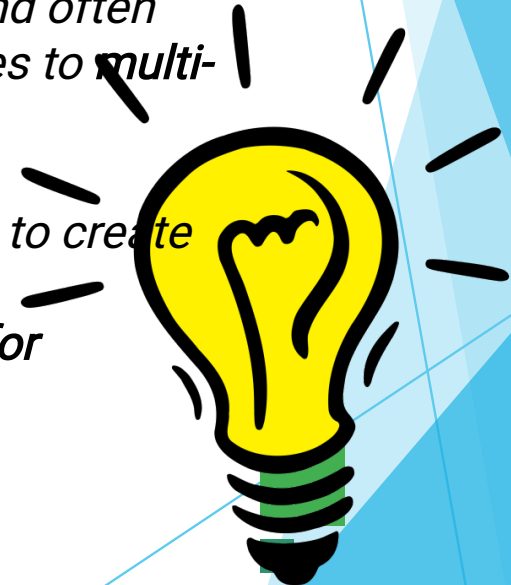
## A

- 1.Problem Statement
- 2.Project Overview
- 3.End Users
- 4.Tools and Technologies
- 5.Portfolio design and Layout
- 6.Features and Functionality
- 7.Results and Screenshots
- 8.Conclusion
- 9.Github Link



# PROBLEM STATEMENT

- ❖ *In today's digital age, individuals—especially students and athletes—often struggle to present their **skills, achievements, and career highlights** in a structured, accessible, and professional format. Traditional resumes or paper portfolios are **limited, static**, and often fail to showcase one's full potential, especially when it comes to **multi-disciplinary profiles**.*
- ❖ *There is a need for a digital platform that allows individuals to create a personal brand, highlight both **academic and extracurricular achievements**, and provide contact options for opportunities in employment, sports, or collaboration.*



# PROJECT OVERVIEW

- **summary:**

*The Online Quiz Application is a web-based platform built with HTML, CSS, and JavaScript. It allows users to take quizzes and receive instant feedback. The project demonstrates basic front-end skills like navigation, form handling, and interactive design.*

- *What your portfolio contain(Home,About me,project,skills,contact).*

- **Main idea:**

*showcase personal achievement,skills and project.*



# WHO ARE THE END USERS?

- ❑ **Recruiters and Employers:**

*Why they use it: To assess your technical skills, personal qualities, and achievements before offering a job or internship.*

*What they look for: Skills section, education, personal introduction, and overall presentation*

- ❑ **General Public / Online Visitors:**

*Anyone curious to know more about my profile.*

*Can reach out through the contact form for queries or opportunities.*

- ❑ **Students – Attempt quizzes, get scores**

**Admins – Manage quiz content**

**Visitors (optional) – Preview or demo access**

# TOOLS AND TECHNIQUES



- ✓ **HTML (Hyper Text Markup Language):**  
*Used to structure the content of the webpage.*
- ✓ **CSS (Cascading Style Sheets):**  
*Used to style the webpage (colors, layout, fonts, spacing, responsiveness).*
- ✓ **JavaScript (Basic):**  
*.Used for:*
  - .Navigation between sections*
  - .Handling form submission*
  - .Showing success messages*

# POTFOLIO DESIGN AND LAYOUT

- **Header Section:**
  - .Displays your name, profile photo, and professional tagline.*
  - .Uses a center-aligned layout with a colored background for visual impact.*
  - . Profile picture is styled to be circular using:*
- **Navigation Bar (Navbar):**
  - .Horizontal menu with links: About Me, Projects, Contact.*
  - .Implemented using Flexbox (`display: flex; justify-content: center;`) for alignment.*
  - .Color-coded: dark background (#333) and hover effect (#990073).*
- **Main Content Area (Container):**
  - .Uses `<section>` elements for different pages (Home ,About ,skills, Projects, Contact).*
  - .Only one section is visible at a time, toggled by JavaScript function `show Section(id)` the using visual studio code.*



- **About Me Section**  
*Split into two subsections:*
  - .Personal introduction*
  - .Skills listing (structured with <p> tags)*
- **Projects Section**
  - .Each project is placed inside a .project div:*
  - .Background: white Border & shadow: creates a card-like appearance*
  - .Rounded corners using:*
- **Contact Section**  
*Clean layout with:*
  - .Input fields and text area stacked using flex-direction*
  - .column A submit button styled with hover effects*
- **Footer:**
  - .Simple, center-aligned footer with consistent brand color.*
- **Response layout is desktop view**

# FEATURES AND FUNCTIONALITY

## ***Features:***

### ❖ ***Responsive Design:***

*The portfolio is optimized for various devices and screen sizes.*

### ❖ ***Project Showcase:***

*I have a section to display your projects with descriptions.*

### ❖ ***Skills Section:***

*I listed your technical skills and proficiencies.*

### ❖ ***About Me:***

*A brief bio and introduction to who you are and what you do.*

### ❖ ***Contact Form:***

*A way for visitors to get in touch with you.*

## ***Functionality:***

- ***Navigation Menu:***

*A functional navigation menu to switch between sections.*

- ***Section Display:***

*Sections are displayed and hidden dynamically using JavaScript.*

- ***Form Submission:***

*The contact form submits successfully and displays a confirmation message.*

- ***Smooth User Experience:***

*The portfolio provides a smooth and engaging user experience.*

## ***Additional Features:***

- ***Image Display:***

*I included images in your portfolio.*

- ***Footer:***

*A footer with copyright information.*

# RESULTS AND SCREENSHOTS

Result:

Developed a responsive portfolio to showcase student skills and projects. Professional layout with easy navigation.



Supports resume download and contact options. Screenshots:  
Home Page (Introduction)  
About Me (Details & Background)  
Skills Section  
Projects Showcase  
Achievements



# CONCLUSION

- ✓ *My digital portfolio effectively showcases your skills and experience in web development, with a clean design and functional features. By highlighting your projects, skills, and contact information, you've created a valuable resource for potential employers or collaborators. With some minor enhancements, your portfolio can continue to grow and showcase your expertise in the field.*
- ✓ *This portfolio showcases my journey, achievements, and dedication in both sports and technology, reflecting my passion for growth and excellence.*