

SEP MONTH QC VARIANCE DASHBOARD

Total QC

379K

Total Delivered

367K

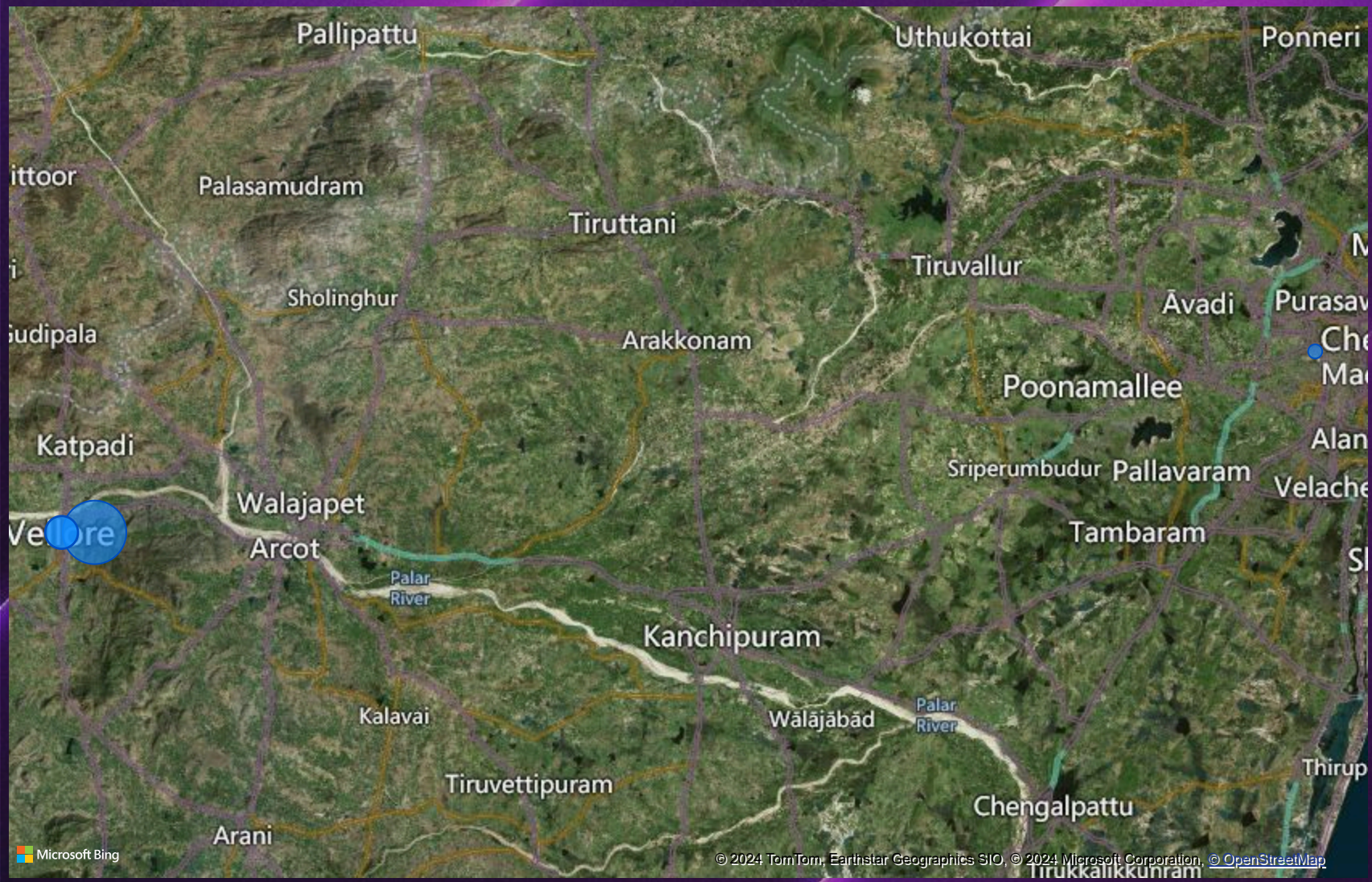
Backlogs

89K

Total Customers

66

Count of Name of End Customer and Sum of Delivered by Location



Date

01-09-2022

30-09-2022

Jobs

All

Name of the process

Broadcast	Digital Invoice	Media Invoice	Scan Only
Broadcast Exceptions	Financial documents	Property Management	Shipping
Digital & Print	Financial documents - Exceptions	Purchase Order	Shipping Exceptions
Digital & Print Exceptions	Imageserv	Real Estate	Utility



# SOURCE DATA

S.NO	Customers	Man(mail id)	Manager name	QC	Sum of Delivered	Sum of Backlog (Error)	Sum of Delivered %Diff	Total Criteria
1	OMG	Prithivigmail.com	Prithivi	1800	723	47	40.17%	Target not achieved
2	OMG	Prithivigmail.com	Prithivi	200	241	63	120.50%	Great achieved
3	OMG	Prithivigmail.com	Prithivi	300	370	33	123.33%	Great achieved
4	OMG	Prithivigmail.com	Prithivi	100	155	38	155.00%	Great achieved
5	OMG	Prithivigmail.com	Prithivi	100	33	79	33.00%	Target not achieved
6	Credit Suisse	Prithivigmail.com	Prithivi	850	501	29	58.94%	Target not achieved
7	Credit Suisse	Prithivigmail.com	Prithivi	200	141	57	70.50%	Target not achieved
8	MOB	Sivagmail.com	Siva	2500	2006	71	80.24%	Target Achieved
9	Westwood	Sivagmail.com	Siva	200	129	58	64.50%	Target not achieved
10	Westwood	Sivagmail.com	Siva	30	74	48	246.67%	Great achieved
11	Greenthall	Sivagmail.com	Siva	350	374	33	106.86%	Target Achieved
12	TKR	Sivagmail.com	Siva	50	2	49	4.00%	Target not achieved
13	Goldmont	Sivagmail.com	Siva	50	74	64	148.00%	Great achieved
14	Resources	Manojgmail.com	Manoj	350	271	30	77.43%	Target not achieved
15	Resources Exceptions	Manojgmail.com	Manoj	50	50	75	100.00%	Target Achieved
16	Assembly	Manojgmail.com	Manoj	45	5	56	11.11%	Target not achieved
17	Crossmedia	Manojgmail.com	Manoj	20	39	52	195.00%	Great achieved
18	Horizon	Manojgmail.com	Manoj	100	114	43	114.00%	Target Achieved
19	Horizon Exceptions	Manojgmail.com	Manoj	100	60	49	60.00%	Target not achieved
20	HLK Media	Manojgmail.com	Manoj	50	7	50	14.00%	Target not achieved
21	Canvas	Manojgmail.com	Manoj	10	1	76	10.00%	Target not achieved
22	Evergreen	Manojgmail.com	Manoj	50	27	34	54.00%	Target not achieved
23	Blackwood	Manojgmail.com	Manoj	30	17	36	56.67%	Target not achieved

Total Criteria

Great  
achieved

Target  
Achieved

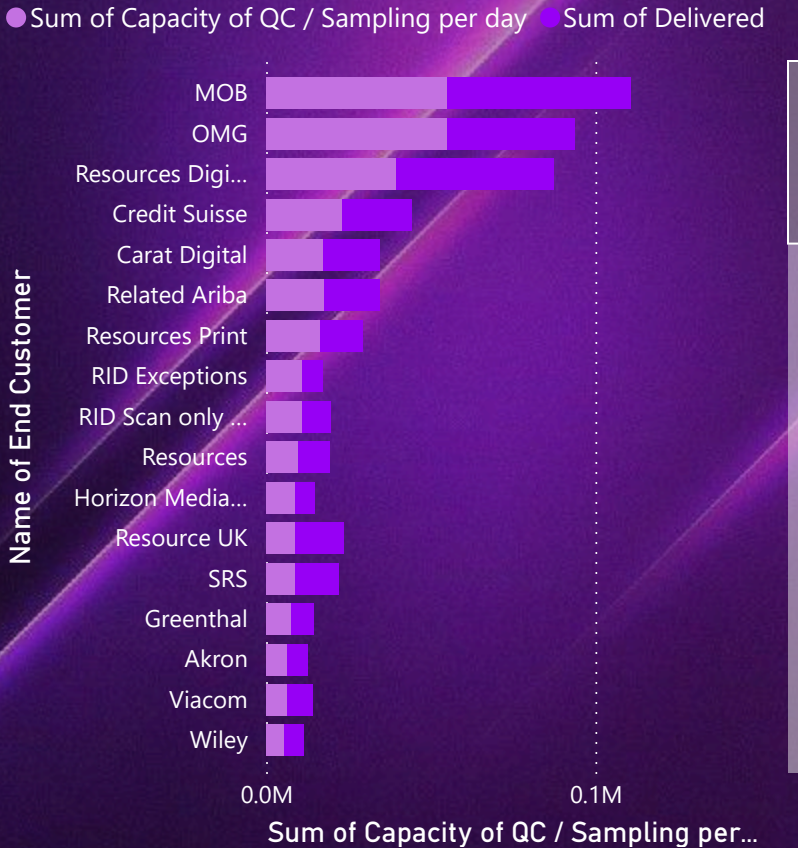
Target not  
achieved





# QC VS DELIVERED

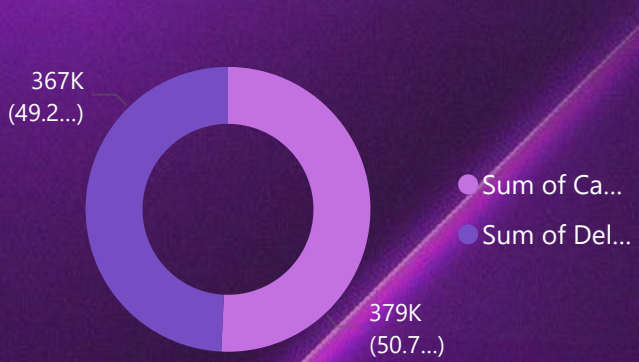
Sum of Capacity of QC / Sampling per day and Sum of Delivered by Name of End Customer



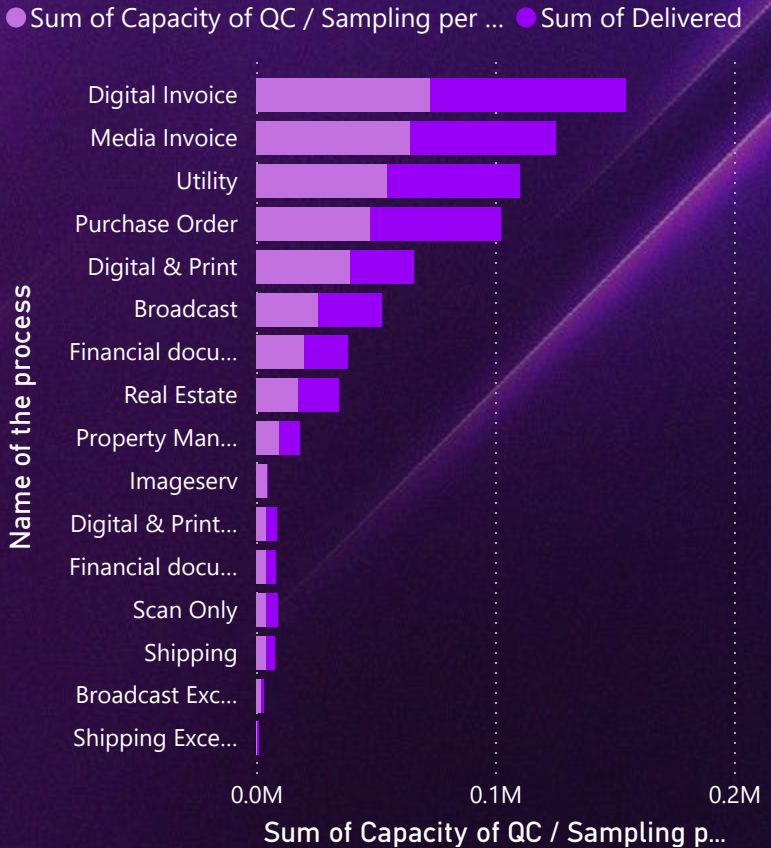
Sum of Delivered and Sum of Capacity of QC / Sampling per day by Name of the process



Sum of Capacity of QC / Sampling per day and Sum of Delivered

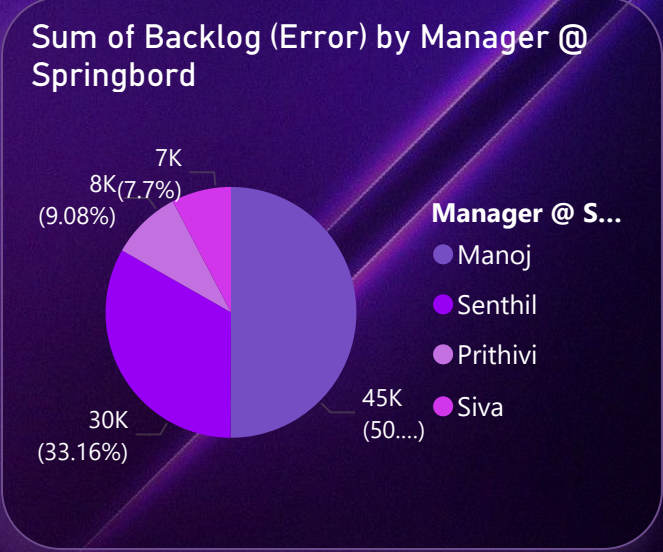
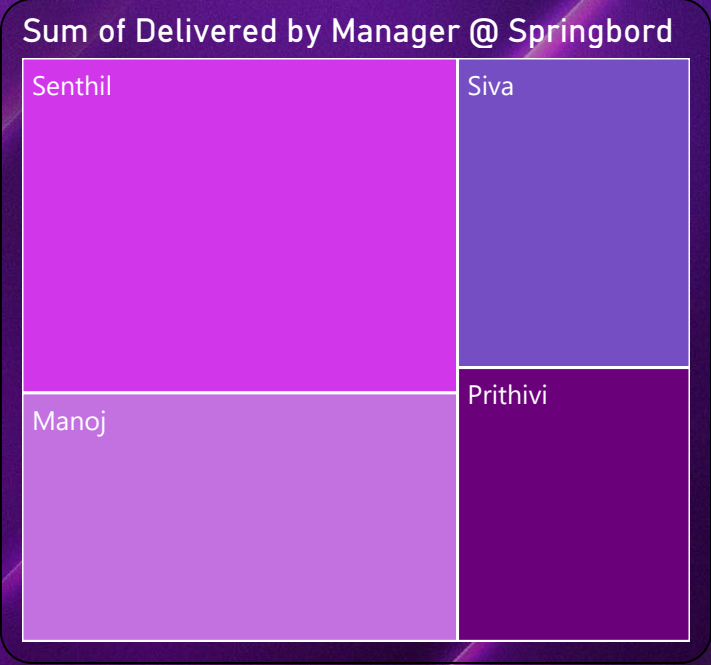
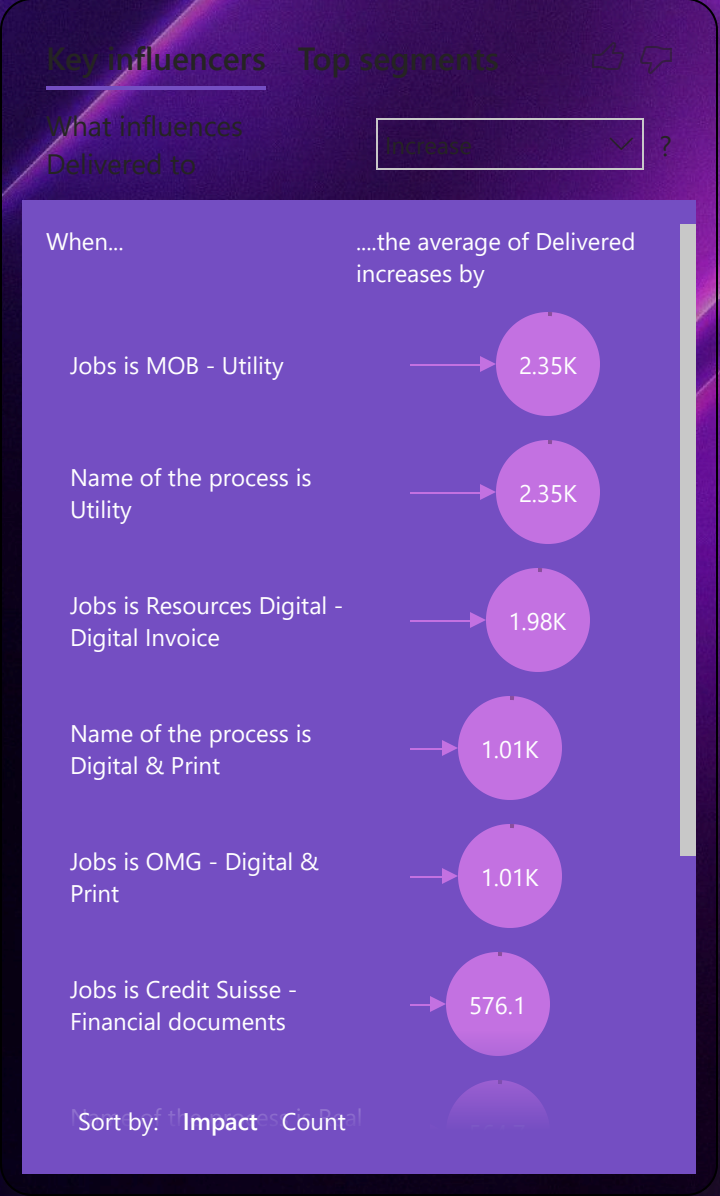


Sum of Capacity of QC / Sampling per day and Sum of Delivered by Name of the process





# DELIVERED VS BACKLOGS





DATEWISE ANALYSIS

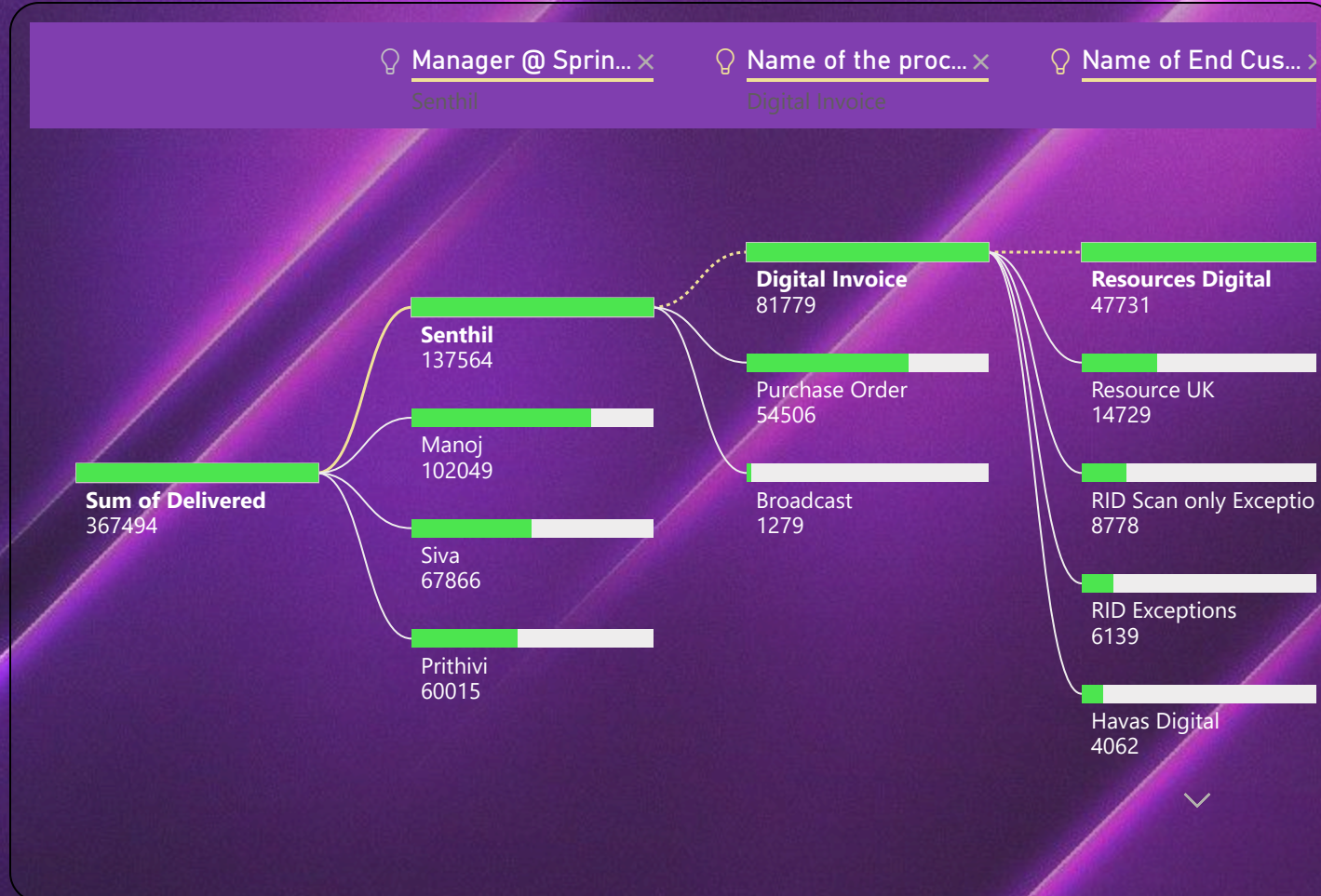
Year	Backlogs	Delivered	QC
2022	89492	367494	378840
Qtr 3	89492	367494	378840
September	89492	367494	378840
1	4004	13089	17220
2	4310	16225	17220
3	4219	36118	17220
6	4246	8944	17220
7	4203	17579	17220
8	3983	18215	17220
9	3940	18414	17220
10	4016	19583	17220
13	3951	16020	17220
14	3825	17612	17220
15	4235	16028	17220
16	4085	15832	17220
17	4299	21898	17220
20	3985	15116	17220
21	3968	15503	17220
22	3808	15365	17220
23	4162	14124	17220
24	3993	13338	17220
27	3989	16715	17220
28	4146	15111	17220
29	4147	13253	17220
Total	89492	367494	378840

Sum of Delivered and Sum of Backlog (Error) by Date





# DECOMPOSTION TREE & QA



create \_\_\_\_\_ based \_\_\_\_\_ and name  
and .....

Showing results for a table on job delivered

Jobs	Delivered
Akron - Purchase Order	1
Akron - Purchase Order	101
Akron - Purchase Order	214
Akron - Purchase Order	217
Akron - Purchase Order	234
Akron - Purchase Order	235
Akron - Purchase Order	245
Akron - Purchase Order	261
Akron - Purchase Order	274
Akron - Purchase Order	275
Akron - Purchase Order	280
Akron - Purchase Order	287
Akron - Purchase Order	297
Akron - Purchase Order	306
Akron - Purchase Order	227