

Passenger Analysis (January 2022 - April 2023)

Corporate

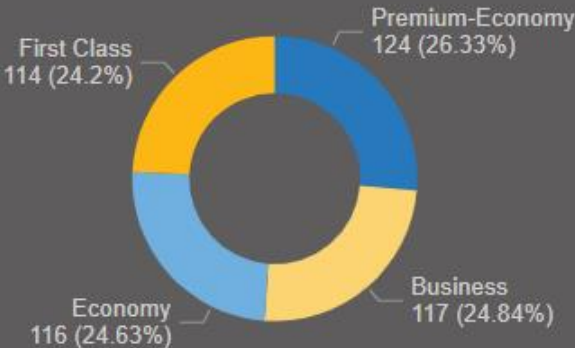
Frequent Flyer

Leisure

Senior Citizen

Urgent

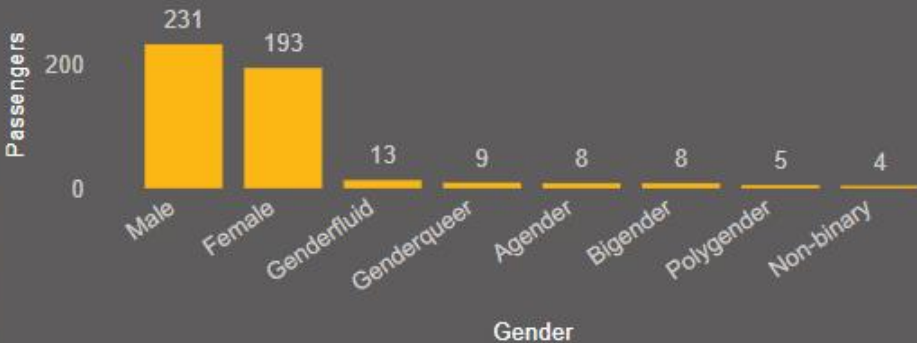
Passenger Class



Most Popular Day of Travel

Wednesday


Passengers by Gender



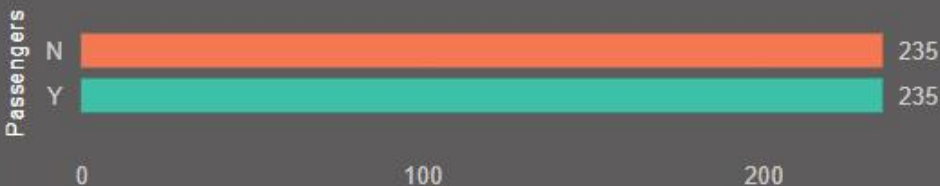
Connectivity



Booking Status



Inflight Meal Service



Operations Analysis (January 2022 - April 2023)

Top Performing Pilots by Flying Hours

Rebecca Syer
280.50

Gary Longfoot
279.10

Georgianna Bradburne
265.50

Route with Max. Fuel Consumption

Honolulu
Source

Orlando
Destination

39865
Fuel Consumption (Gallons)



Fleet Details

Airbus	Airbus	Boeing	Boeing	Boeing	Boeing	Boeing
320	321	737	757	767	777	787



Source	Average of Delay (In hours)
Boston	4.49
Chicago	4.39
New York	4.30
Honolulu	4.22
Los Angeles	4.12
Phoenix	4.09
Orlando	3.94
Denver	3.84

Average Delay (In hrs) by Day of the Week

Thursday	4.52
Friday	4.42
Monday	4.24
Wednesday	4.21
Tuesday	4.19
Saturday	4.10
Sunday	3.91

Revenue Analysis (January 2022 - April 2023)

Route by Booking Status

Booking Status Cancelled Rescheduled Successful



Loss of Revenue due to Cancellations (USD)

38.15K

Total Ticket Revenue (USD)

166.77K

Booking Cancellations



Average Ticket Price (USD)

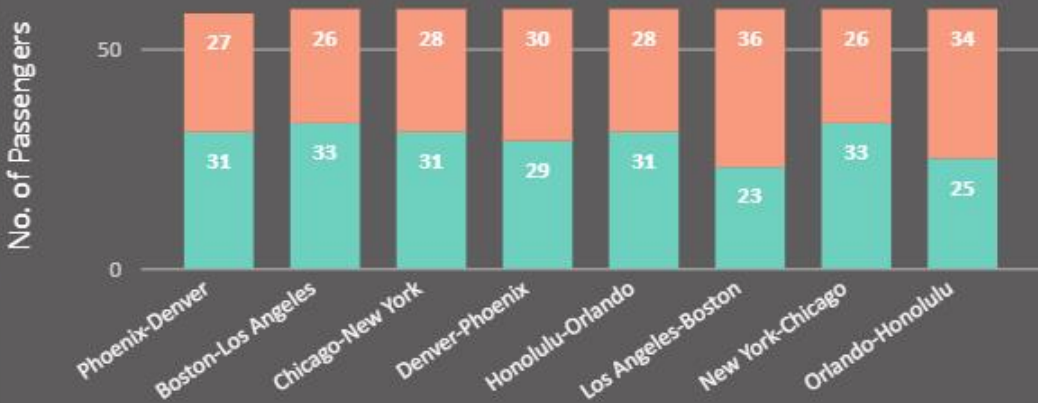
435.07

Passengers by Travel Month



Routes by Inflight Food Selection

Inflight food selected Y N



Top Routes by Extra Baggage Weight in KG (Av.)

Chicago-New York

5.37

Los Angeles-Boston

5.17

Orlando-Honolulu

5.07