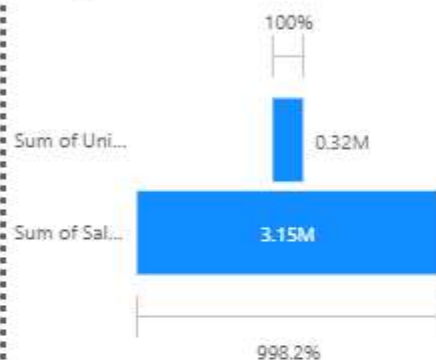


sales by region analysis-Report

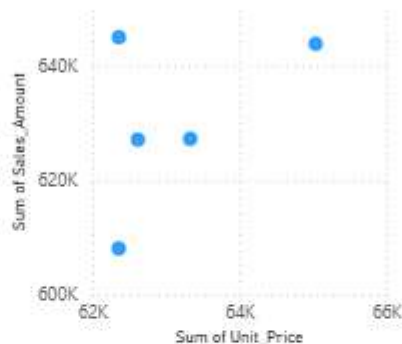
Sum of Unit_Price and Sum of Sales_Amount



Sum of Sales_Amount by Product_ID



Sum of Unit_Price and Sum of Sales_Amount by Region



2967... 902.20

Sum of Quantity_Sold

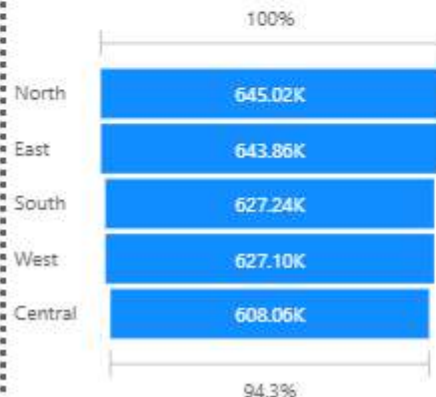
Sum of Discount

31,51,... 1,640....

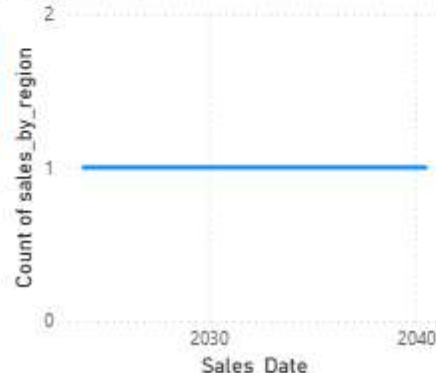
Sum of Sales Amount

Sum of Profit_Margin

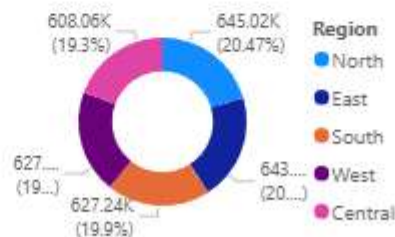
Sum of Sales_Amount by Region



Count of sales_by_region by Sales_Date



Sum of Sales_Amount by Region



Sum of Sales_Amount by Sales_Channel

