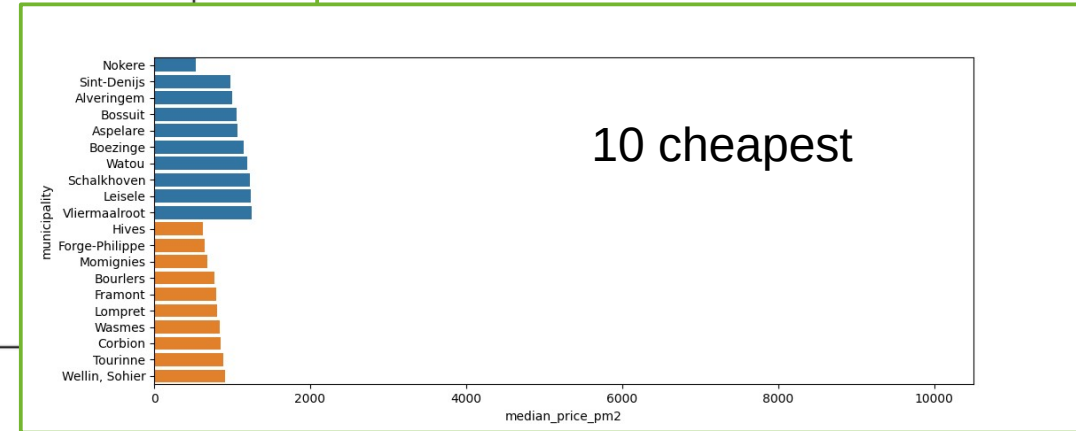
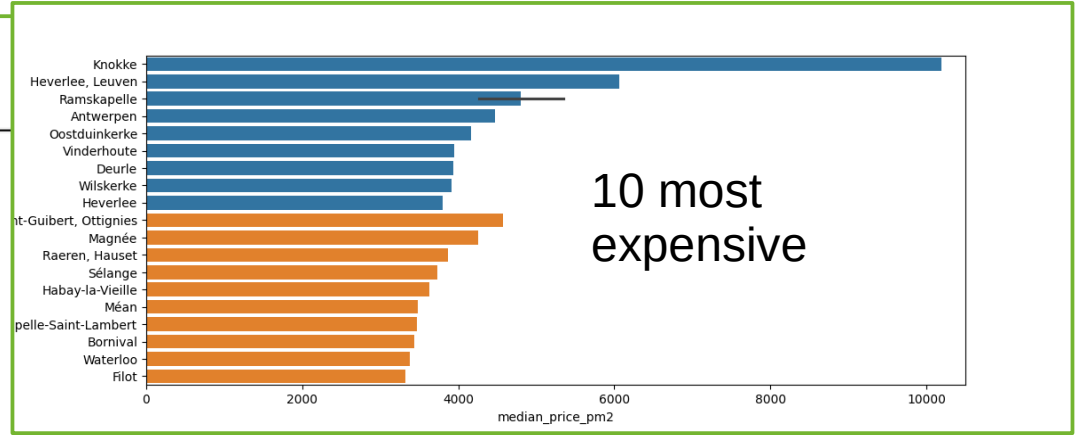
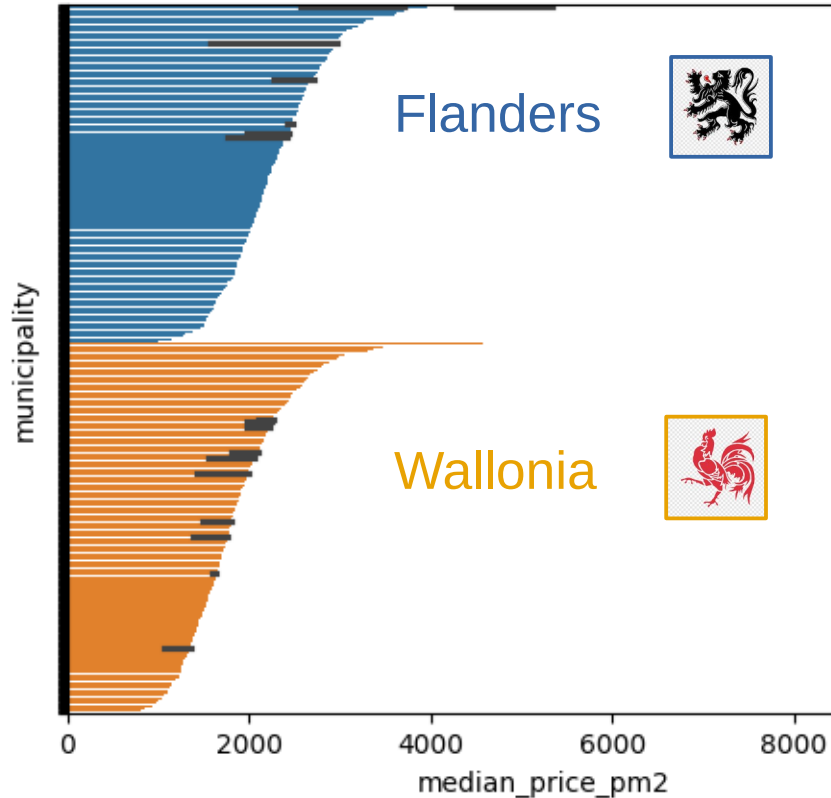


Distribution of (medium) prices per m² per municipality



Top 10 most expensive and 10 cheapest municipalities

Flanders

```
*****
10 MOST EXPENSIVE municipalities in Flanders based on ~~~ median price per m2 ~~~:
*****
```

	municipality	median_price_pm2	mean_price_pm2	median_price	mean_price
postcode					
8300	Knokke	10196.155	11278.439066	1095000.0	1.602780e+06
3000	Heverlee, Leuven	6068.970	6752.554361	349000.0	4.833959e+05
8301	Ramskapelle	5341.610	6350.198698	575000.0	7.322370e+05
2000	Antwerpen	4473.380	4818.385816	482500.0	6.850629e+05
8620	Ramskapelle	4271.155	4476.368932	387000.0	5.080145e+05
8670	Oostduinkerke	4166.670	4378.254485	350000.0	4.454267e+05
9921	Vinderhoute	3949.640	3949.640000	549000.0	5.490000e+05
9831	Deurle	3937.820	4470.872500	1395000.0	1.578625e+06
8430	Wilskerke	3919.020	4161.664080	287000.0	3.143988e+05
3001	Heverlee	3803.320	4739.057375	400000.0	4.883188e+05

```
*****
10 LEAST EXPENSIVE municipalities in Flanders based on ~~~ median price per m2 ~~~:
*****
```

	municipality	median_price_pm2	mean_price_pm2	median_price	mean_price
postcode					
9771	Nokere	536.140	536.140000	89000.0	89000.000000
8554	Sint-Denijs	981.030	1126.132857	114600.0	147960.714286
8690	Alveringem	997.120	1267.249167	199000.0	307833.333333
8583	Bossuit	1055.050	1055.050000	230000.0	230000.000000
9404	Aspelare	1073.950	1073.950000	327000.0	327000.000000
8904	Boezinge	1146.845	1146.845000	247000.0	247000.000000
8978	Watou	1194.090	1581.236000	181500.0	202300.000000
3732	Schalkhoven	1224.230	1224.230000	475000.0	475000.000000
8691	Leisele	1239.630	1278.888571	269000.0	312285.714286
3721	Vliermaalroot	1245.500	1245.500000	225000.0	225000.000000

Wallonia


```
*****
10 MOST EXPENSIVE municipalities in Wallonia based on ~~~ median price per m2 ~~~:
*****
```

	municipality	median_price_pm2	mean_price_pm2	median_price	mean_price
postcode					
1348	Ottignies, Mont-Saint-Guibert	4577.780	4425.961379	412000.0	5.086034e+05
4623	Magnée	4250.000	4250.000000	1700000.0	1.700000e+06
4730	Hauset, Raeren	3869.580	3654.661250	567000.0	6.470000e+05
6781	Sélange	3727.675	3181.135000	239000.0	2.292500e+05
6723	Habay-la-Vieille	3625.950	3625.950000	475000.0	4.750000e+05
5372	Méan	3477.610	3477.610000	699000.0	6.990000e+05
1380	Lasne-Chapelle-Saint-Lambert	3465.920	3558.492571	1120000.0	1.279843e+06
1404	Bornival	3436.185	3436.185000	1572500.0	1.572500e+06
1410	Waterloo	3373.940	3532.956263	545000.0	6.572126e+05
4181	Filot	3322.220	3322.220000	598000.0	5.980000e+05

```
*****
10 LEAST EXPENSIVE municipalities in Wallonia based on ~~~ median price per m2 ~~~:
*****
```

	municipality	median_price_pm2	mean_price_pm2	median_price	mean_price
postcode					
6984	Hives	621.890	621.890000	125000.0	125000.000000
6596	Forge-Philippe	652.170	652.170000	300000.0	300000.000000
6590	Momignies	679.610	957.460000	210000.0	213000.000000
6464	Bourlers	773.240	880.378000	175000.0	181980.000000
6853	Framont	800.000	738.158000	119000.0	119800.000000
6463	Lompret	807.145	807.145000	162500.0	162500.000000
7340	Wasmes	843.750	1032.774588	135000.0	139223.529412
6838	Corbion	848.030	848.030000	625000.0	625000.000000
4263	Tourinne	883.460	883.460000	235000.0	235000.000000
6920	Wellin, Sohier	910.000	1067.485833	169000.0	198933.333333

Top 10 most expensive and 10 cheapest municipalities in the whole of Belgium



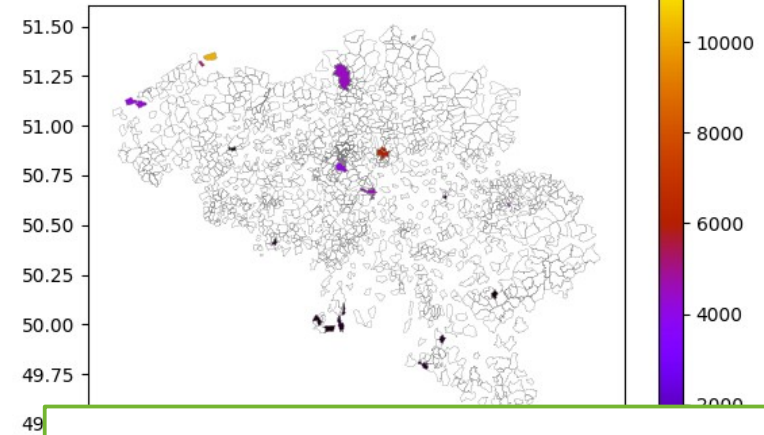
10 MOST EXPENSIVE municipalities in Belgium based on ~ median price per m2 ~:

postcode	municipality	median_price_pm2	mean_price_pm2	median_price	mean_price
8300	Knokke	10196.155	11278.439066	1095000.0	1.602780e+06
3000	Heverlee, Leuven	6068.970	6752.554361	349000.0	4.833959e+05
8301	Ramskapelle	5341.610	6350.198698	575000.0	7.322370e+05
1348	Mont-Saint-Guibert, Ottignies	4577.780	4425.961379	412000.0	5.086034e+05
2000	Antwerpen	4473.380	4818.385816	482500.0	6.850629e+05
1050	Ixelles, Saint-Gilles	4383.560	4719.725275	685000.0	9.777860e+05
8620	Ramskapelle	4271.155	4476.368932	387000.0	5.080145e+05
4623	Magnée	4250.000	4250.000000	1700000.0	1.700000e+06
8670	Oostduinkerke	4166.670	4378.254485	350000.0	4.454267e+05
1180	Uccle	4109.125	4393.828754	650000.0	9.635415e+05

10 LEAST EXPENSIVE municipalities in Belgium based on ~ median price per m2 ~:

postcode	municipality	median_price_pm2	mean_price_pm2	median_price	mean_price
9771	Nokere	536.140	536.140000	89000.0	89000.000000
6984	Hives	621.890	621.890000	125000.0	125000.000000
6596	Forge-Philippe	652.170	652.170000	300000.0	300000.000000
6590	Momignies	679.610	957.460000	210000.0	213000.000000
6464	Bourlers	773.240	880.378000	175000.0	181980.000000
6853	Framont	800.000	738.158000	119000.0	119800.000000
6463	Lompret	807.145	807.145000	162500.0	162500.000000
7340	Wasmes	843.750	1032.774588	135000.0	139223.529412
6838	Corbion	848.030	848.030000	625000.0	625000.000000
4263	Tourinne	883.460	883.460000	235000.0	235000.000000

Top 10 most/least expensive municipalities based on median price per m2



All municipalities in Belgium based on median price per m2

