


Avg Interest Rate

Avg Interest Rate

\$65.5M



Bad Loan %

Bad Loan %

13.8%

BAD LOAN ISSUED

Good vs Bad Loan (copy)

Bad Loan

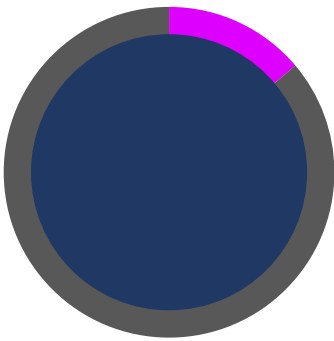
Good Loan

BAD LOAN ISSUED

Good vs Bad Loan (copy)

■ Bad Loan

■ Good Loan



BAD LOAN ISSUED

Good vs Bad Loan (copy)


- Bad Loan
- Good Loan

Good Loan Application %

Good Loan Application %

86.2%

\$370.2M



GOOD LOAN ISSUED

Good vs Bad Loan

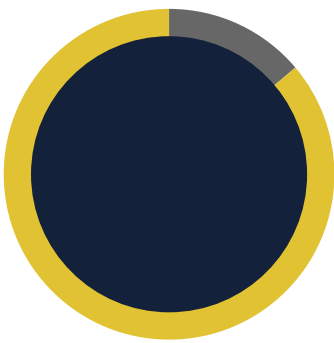
- Bad Loan
- Good Loan

GOOD LOAN ISSUED

Good vs Bad Loan

■ Bad Loan

■ Good Loan



GOOD LOAN ISSUED

Good vs Bad Loan

■ Bad Loan

■ Good Loan

LOAN STATUS

Loan Status	Total Loan Applications	Total Amount Received	Total Funded Amount
Charged Off	5,333	\$37.3M	\$65.5M
Current	1,098	\$24.2M	\$18.9M
Fully Paid	32,145	\$411.6M	\$351.4M
Grand Total	38,576	\$473.1M	\$435.8M

LOAN STATUS

Loan Status	MTD Total Funded Amount	MTD Total Amount Received	Avg Int Rate
Charged Off	\$8.7M	\$5.3M	13.88%
Current	\$3.9M	\$4.9M	15.10%
Fully Paid	\$41.3M	\$47.8M	11.64%
Grand Total	\$54.0M	\$58.1M	12.05%

LOAN STATUS

Loan Status	Avg DTI
Charged Off	14.00%
Current	14.72%
Fully Paid	13.17%
Grand Total	13.33%

MTD Avg DTI

13.7%

MTD Avg DTI

1/6

MTD Avg INT Rate

12.4%

MTD Avg INT Rate

1/6

MTD Total Amount Received

\$58

MTD Total Amount Received

3.1M

MTD Total Funded Amount

\$54

MTD Total Funded Amount

4.0M

MTD Total Loan Applications

4.3K

MTD Total Loan Applications

MoM Avg DTI

2.7%

MoM Avg DTI

MoM Avg INT Rate

3.5%

MoM Avg INT Rate

MoM Loan Applications

6.9%

MoM Loan Applications

MoM Total Amount Received

15.8%

MoM Total Amount Received

1/6

MoM Total Funded Amount

13.0%

MoM Total Funded Amount

1/6

Total Amount Received

Total Amount Received

Total Amount Received

Total Funded Amount

Total Funded Amount

Total Funded Amount

Total Loan Applications

Total Loan Applications