



VIRTUAL INTERNSHIP PROJECT INSURANCE DOMAIN



Table of Content

- About Company
- Objective
- Input Data
- Insights based on Analysis



About Company

- Comprehensive and personalized insurance solutions
- Coverage for all age groups
- Commitment to customer satisfaction
- Trusted partner in safeguarding the future


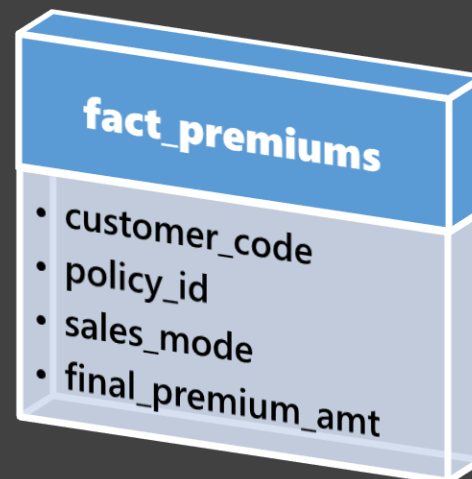
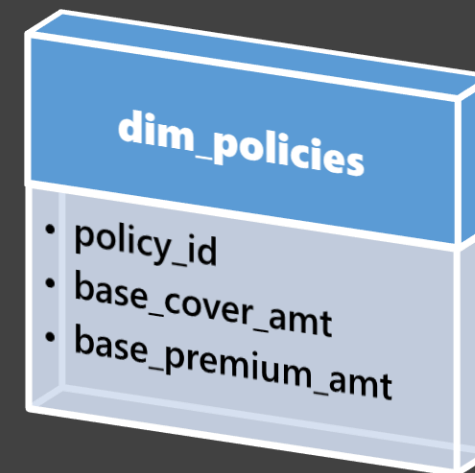
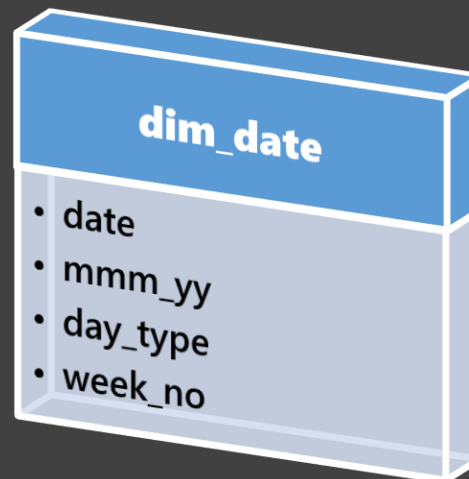
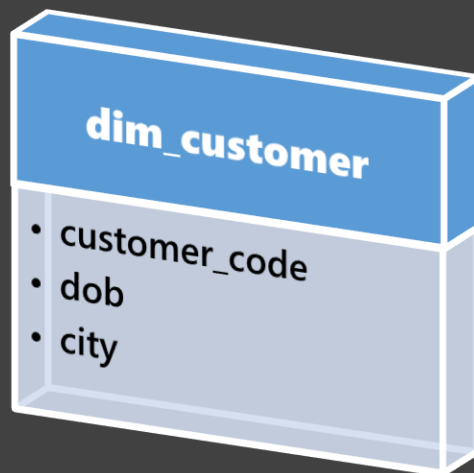


Objective

- Dashboard
- Facilitate data-informed decision
- Video presentation
- Full scope potential



Input Data





Input Data



City

Chennai
Delhi NCR
Hyderabad
Indore
Mumbai

Age Group

18 – 24
25 – 30
31 – 40
41 – 50
51 – 65
65+

Sales Mode

Offline-Agent
Offline-Direct
Online-App
Online-Website



Input Data



November - 2022 To April - 2023

Policy details

policy_id ▾	base_coverage_amt(INR) ▾	base_premium_amt(INR) ▾
POL4321HEL	200000	5000
POL4331HEL	300000	7500
POL3309HEL	500000	12000
POL5319HEL	750000	16700
POL6303HEL	1000000	21500
POL6093HEL	1500000	31700
POL9221HEL	2500000	42500
POL1048HEL	5000000	76500
POL2005HEL	10000000	120000



General Analysis

- Comprehensive overview about the business
- Customers & revenue numbers on monthly & daily basis
- Customer & revenue growth over time trend
- Policy changes monitoring
- Customer segmentation
- Revenue & customer numbers study
- Filters for dynamic analysis



Sales Mode Analysis

- Evaluation of different sales modes
- Customers & revenue numbers on monthly basis
- Sales mode analysis by city & age group
- Revenue trend over month for different sales modes
- Revenue & customer split %
- Filters for dynamic analysis



Age Group Analysis

- Customers & revenue numbers on monthly basis
- Policy preference and revenue distribution
- Expected settlement
- Customers by age group
- Customer trend by age group
- Age group Vs sales mode



THANK YOU!



kandarp181197@gmail.com



<https://www.linkedin.com/in/desaikandarp/>