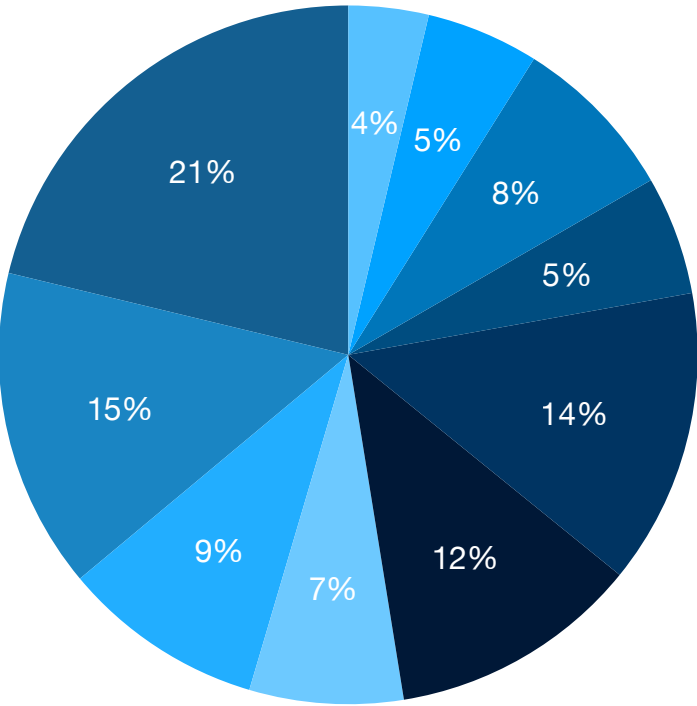


Account & Sector Revenue

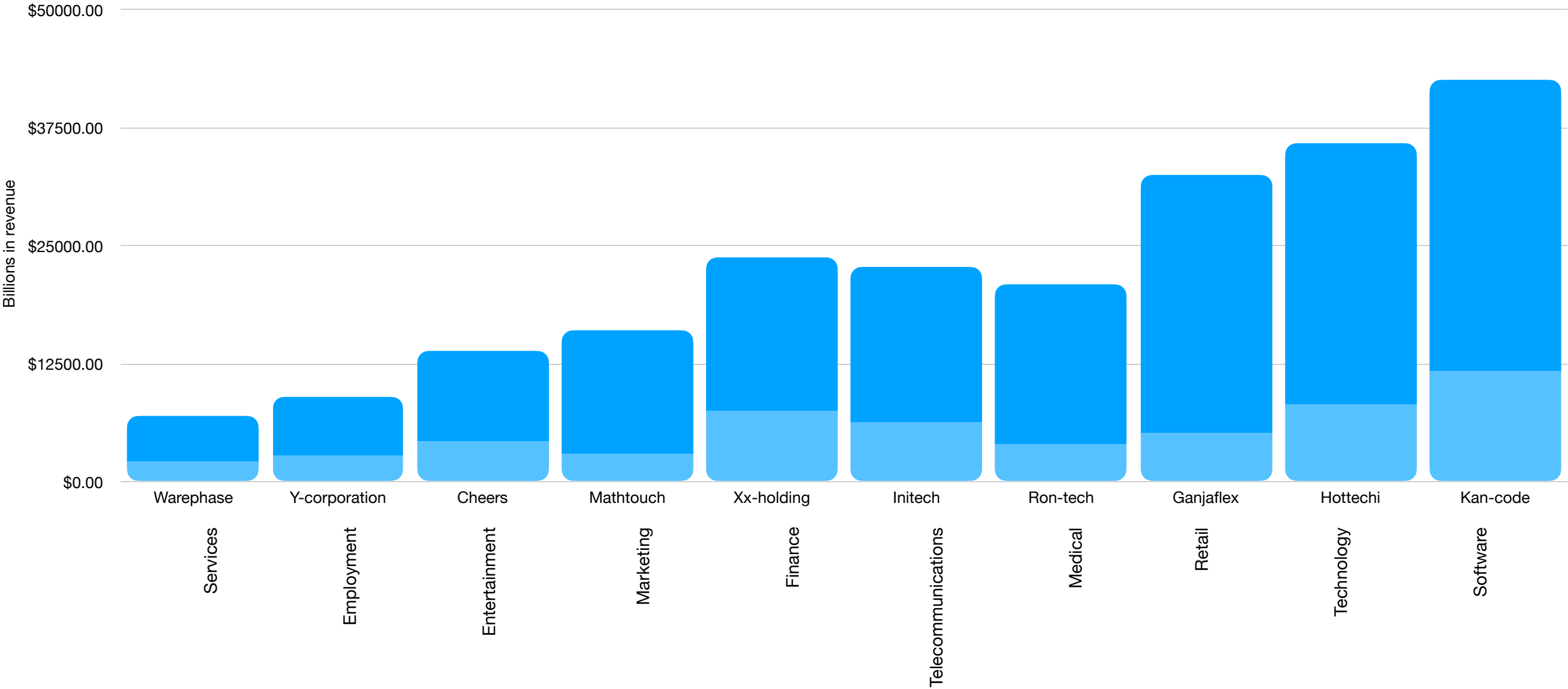
Account	Sector	Revenue x Account	Revenue x Sector	% of Account:Sector Revenue
Warephase	services	\$2041.73	\$4,944.69	41.29%
Y-corporation	employment	\$2871.35	\$6,104.64	47.04%
Cheers	entertainment	\$4269.90	\$9,665.22	44.18%
Mathtouch	marketing	\$3027.46	\$13,070.38	23.16%
Xx-holding	finance	\$7537.24	\$16,233.34	46.43%
Initech	telecommunications	\$6395.05	\$16,461.91	38.85%
Ron-tech	medical	\$3922.42	\$16,976.88	23.10%
Ganjaflex	retail	\$5158.71	\$27,355.76	18.86%
Hottechi	technolgy	\$8170.38	\$27,780.53	29.41%
Kan-code	software	\$11698.03	\$30,950.45	37.80%

- servicesemploymententertainmentmarketing
- financetelecommunicationsmedicalretail
- technologysoftware



Total company revenue

Total sector revenue



Account & Sector Employees

Account	Sector	Employees x Account	Employees x Sector	Percent of Account:Sector Employees
Warephase	services	5276	13168	40.07%
Y-corporation	employment	9561	16560	57.74%
Cheers	entertainment	6472	17685	36.60%
Mathtouch	marketing	9516	31805	29.92%
Xx-holding	finance	20293	40091	50.62%
Initech	telecommunications	20275	42775	47.40%
Ron-tech	medical	6837	36845	18.56%
Ganjaflex	retail	17479	60606	28.84%
Hottechi	technology	16499	56685	29.11%
Kan-code	software	34288	79950	42.89%

- services

finance

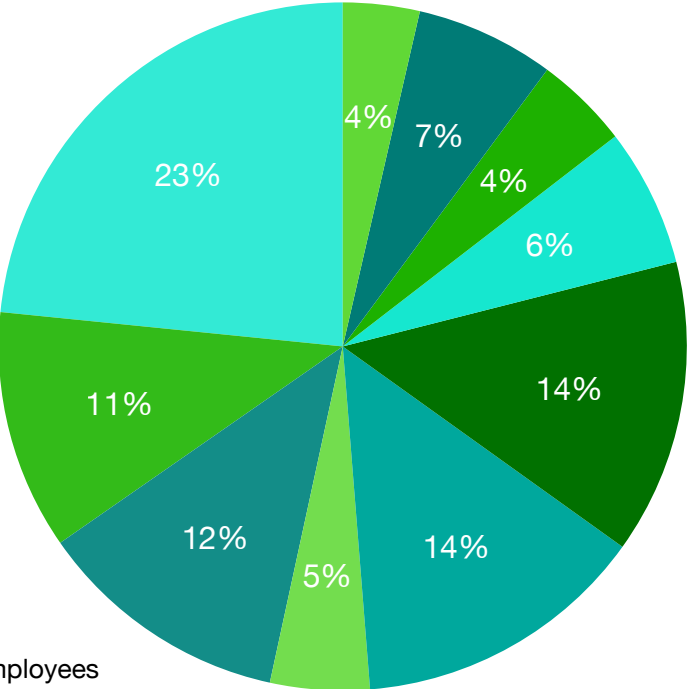
technology
- employment

telecommunications

software
- entertainment

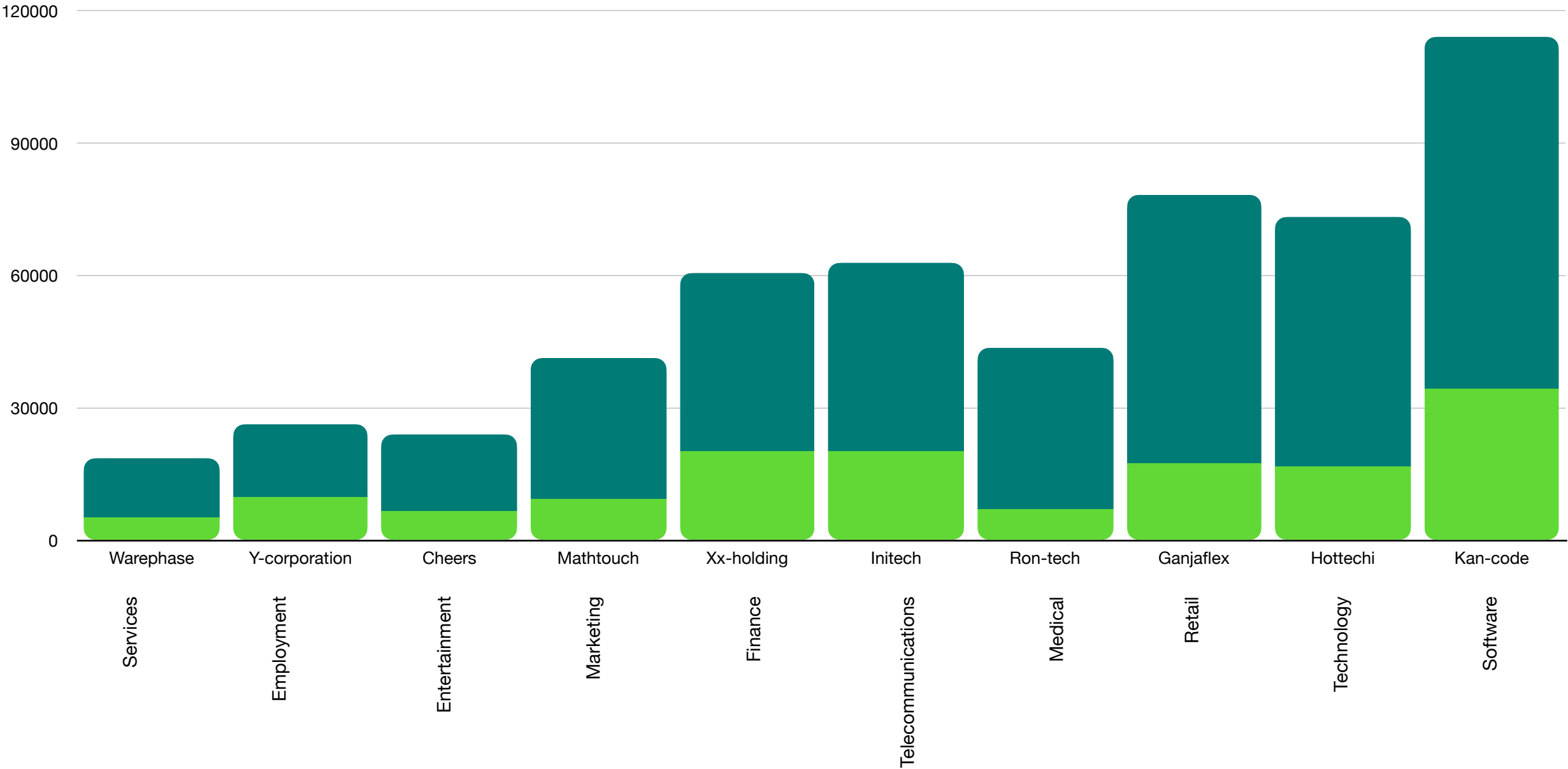
medical
- marketing

retail



Total company employees

Total sector employees



Max_Accts_Stats

account	sector	year_established	revenue_x	employees_x	office_location	subsidiary_of	revenue_y	employees_y	percent of revenue	percent of employees
Warephase	services	1997	2041.73	5276	United States		4944.690000000000000	13168	0.41291365080520700	0.40066828675577200
Y-corporation	employment	1983	2871.35	9561	United States		6104.640000000000000	16560	0.4703553362688050	0.5773550724637680
Cheers	entertainment	1993	4269.9	6472	United States	Massive Dynamic	9665.22	17685	0.4417799077517120	0.36595985298275400
Mathtouch	marketing	1984	3027.46	9516	Jordan		13070.380000000000000	31805	0.2316275425810110	0.29919823927055500
Xx-holding	finance	1993	7537.24	20293	United States		16233.34	40091	0.46430617482292600	0.5061734553889900
Initech	telecommunications	1994	6395.05	20275	United States		16461.91	42775	0.388475577864294	0.4739918176504970
Ron-tech	medical	1992	3922.42	6837	United States		16976.88	36845	0.23104480917577300	0.18556113448229100
Ganjaflex	retail	1995	5158.71	17479	Japan		27355.760000000000000	60606	0.18857856626904200	0.2884037884037880
Hottechi	technology	1997	8170.38	16499	Korea		27780.53	56685	0.2941045401221650	0.29106465555261500
Kan-code	software	1982	11698.03	34288	United States		30950.45	79950	0.3779599327311880	0.4288680425265790