

### Distribution of Annual Revenue

ABC ?	X [Uniform demand]	Y [Variable demand]	Z [Uncertain demand]
A [High value item]	₹ 144.5M	₹ 97.0M	₹ 50.5M
B [Medium vale items]	₹ 8.0M	₹ 32.1M	₹ 45.2M
C [Low value items]	₹ 4.3M	₹ 13.5M	₹ 24.6M

### Distribution of Current Stock

ABC ?	X [Uniform demand]	Y [Variable demand]	Z [Uncertain demand]
A [High value item]	₹ 4.6M	₹ 9.9M	₹ 9.5M
B [Medium vale items]	₹ 0.7M	₹ 5.1M	₹ 24.4M
C [Low value items]	₹ 0.5M	₹ 5.4M	₹ 17.1M

### Distribution of ITR

ABC ?	X [Uniform demand]	Y [Variable demand]	Z [Uncertain demand]
A [High value item]	31.15	9.75	5.31
B [Medium vale items]	10.76	6.35	1.85
C [Low value items]	9.42	2.48	1.44

SKU ID	Current Stock Quantity	Average Lead Time (days)	Reorder point	Safety Stock	Stock status
1009AA	7,210.00	30	48,027.43	42,701.34	Below Reorder point
1077CA	46,516.00	45	3,45,540.00	2,98,434.82	Below Reorder point
1083AA	48,210.00	45	2,34,366.86	1,99,283.11	Below Reorder point
1116CA	33,398.00	90	7,32,340.00	6,63,346.63	Below Reorder point
1126CA	39,270.00	45	3,10,637.71	2,68,932.42	Below Reorder point
1130AA	13,622.00	90	66,303.00	54,427.12	Below Reorder point
1145BA	1,816.00	45	27,797.14	26,232.33	Below Reorder point
1161AA	197.00	90	30,428.57	27,453.96	Below Reorder point

303

Number of SKUs

₹ 77.33M

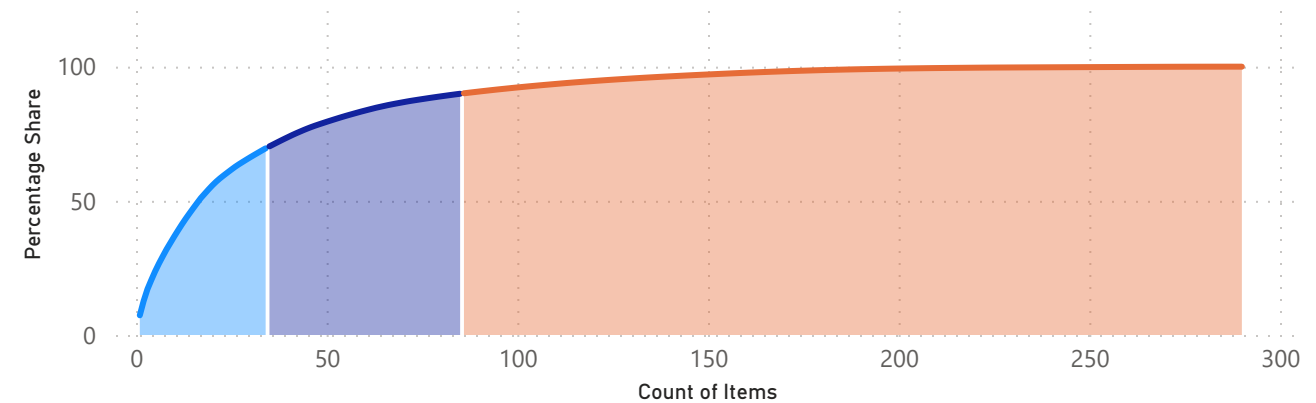
Current value in WH

5.43

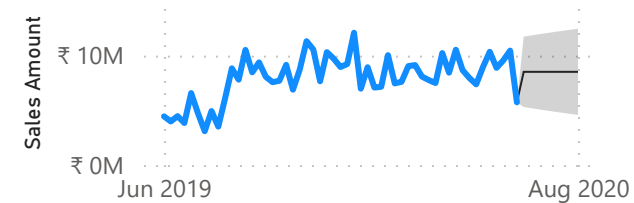
Inv turnover ratio

### ABC Pareto Chart

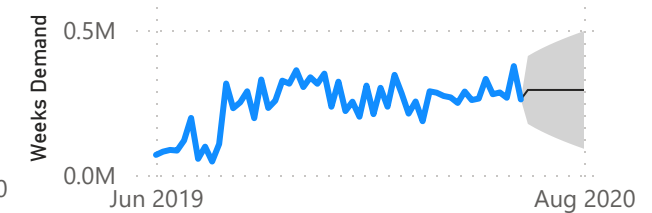
ABC ? ● A [High value item] ● B [Medium vale items] ● C [Low value items]



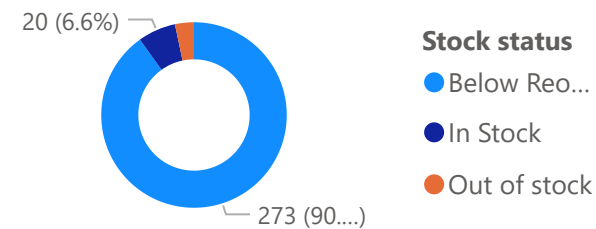
### Revenue Flow



### Quantity flow



### Stock Status



### SKUs to be reordered

