



# ATLIQ Mart Supply Chain Dashboard

## ORDERS

at Glance

Total Orders

32K

Total Orders In Full

17K

Total Orders On Time

19K

Total Orders On Time & In Full

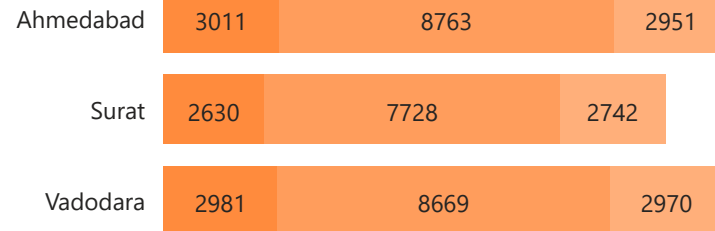
9208

Month

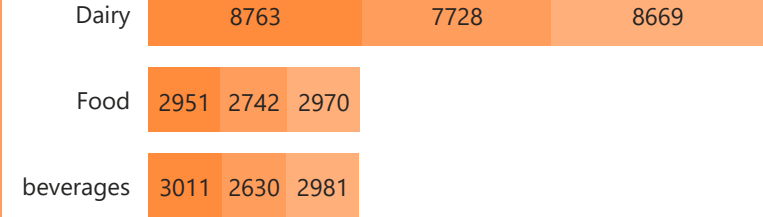
All

Week\_num

All

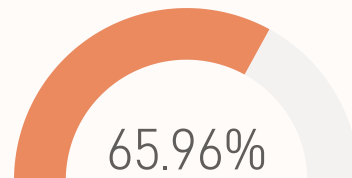


● beverages ● Dairy ● Food

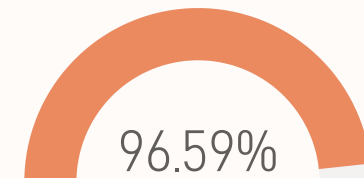


● Ahmedabad ● Surat ● Vadodara

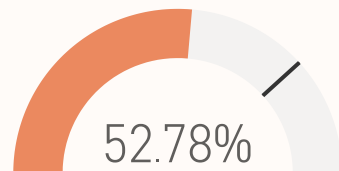
LIFR%



VOFR%



IF%



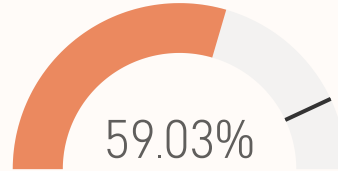
-23.73%



V/S Target

Target % **76.51%**

OT%



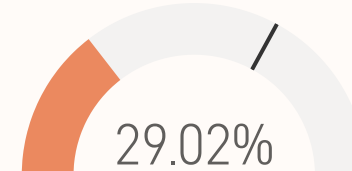
-27.05%



V/S Target

Target % **86.09%**

OTIF%



-57.06%



V/S Target

Target % **65.91%**

### IF% by city



### OT% by city



### OTIF% by city





# Trends For KPI Metrics

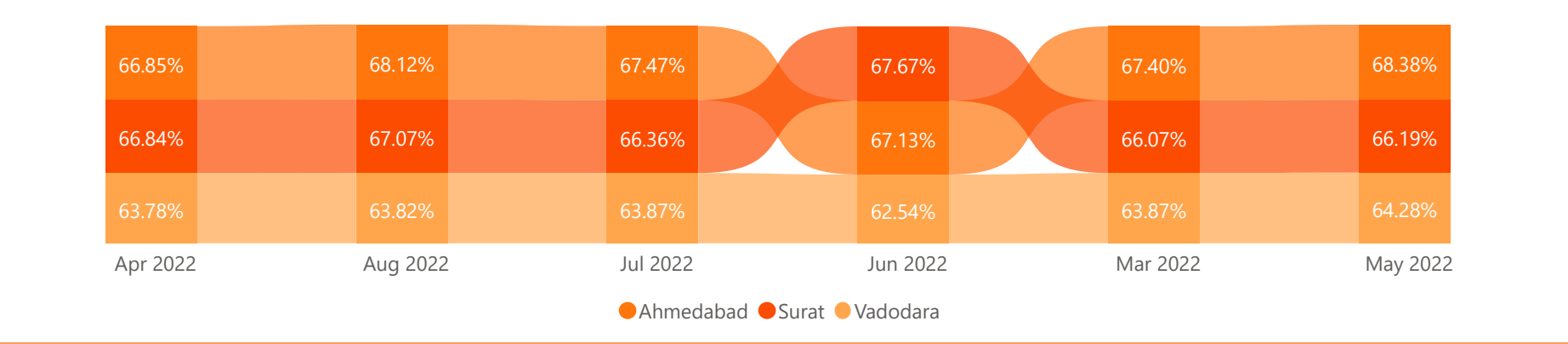
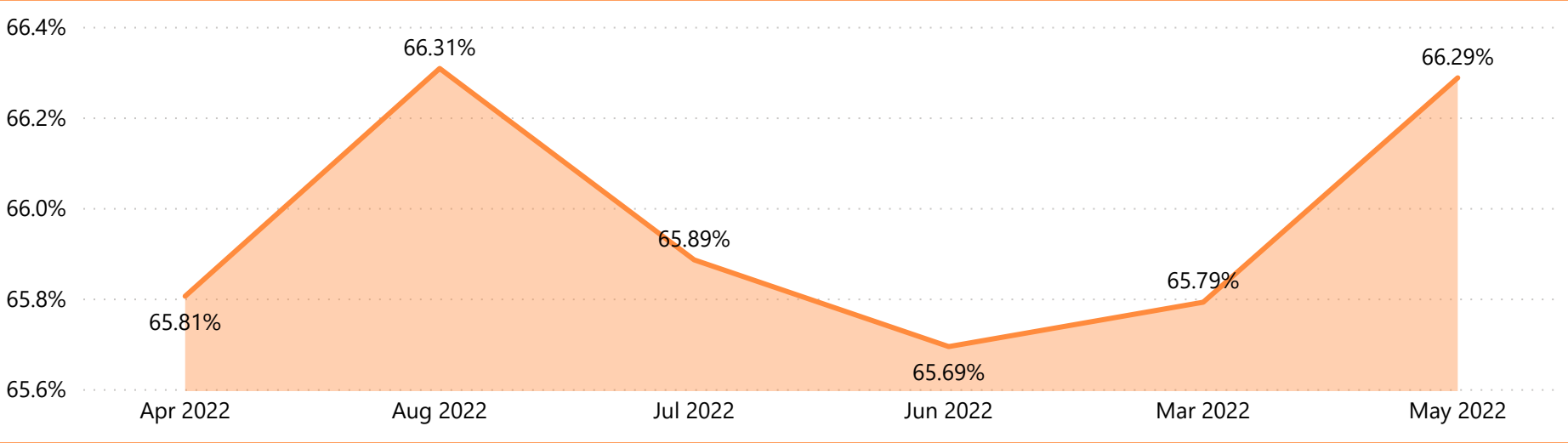
OT%

IF%

OTIF%

LIFR%

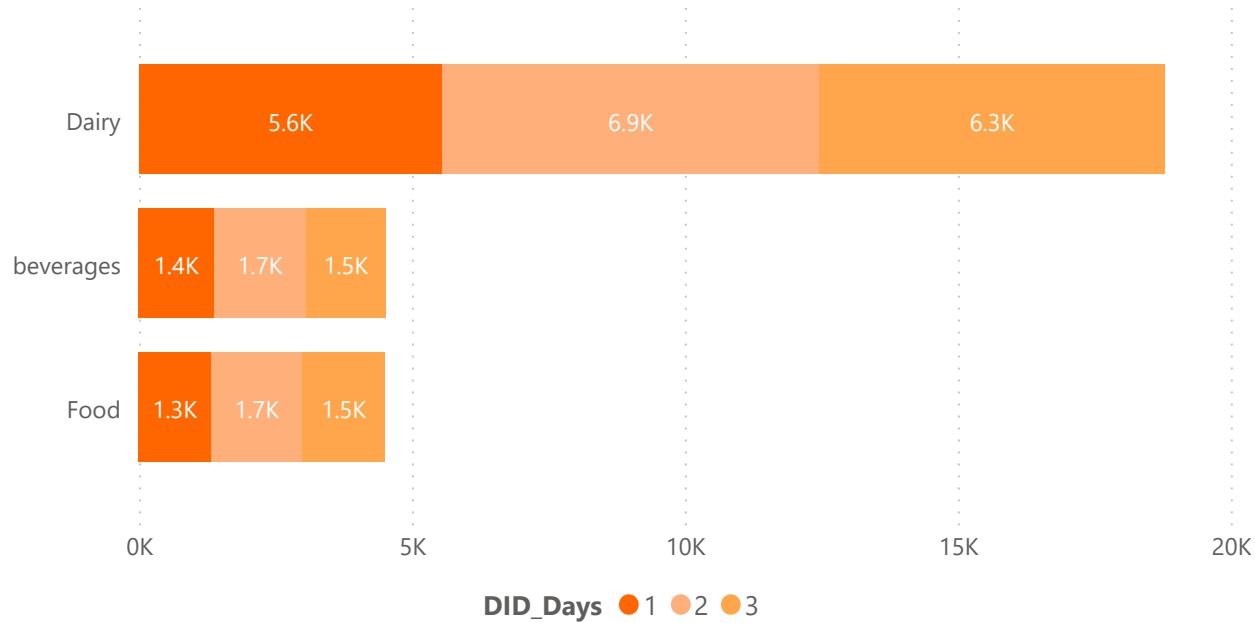
VOFR%



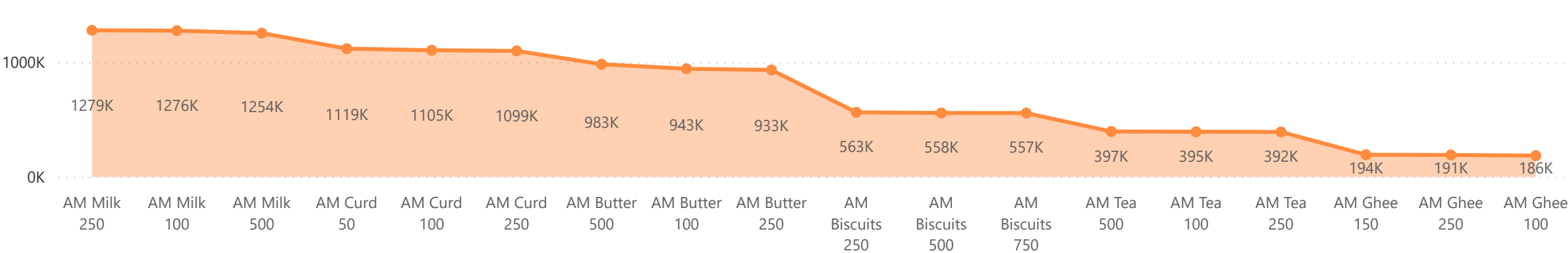


# PRODUCT LEVEL ANALYSIS

Delay In Delivery by Orders and Category



Order Quantity By Product



product_name	LIFR%	LIFR% by Month	VOFR%	VOFR% by Month
AM Biscuits 750	68.05%		96.85%	
AM Milk 500	67.51%		96.71%	
AM Curd 250	67.05%		96.72%	
AM Curd 100	66.73%		96.62%	
AM Ghee 150	66.72%		96.69%	
AM Butter 100	66.66%		96.59%	
AM Tea 500	66.14%		96.52%	
AM Biscuits 500	66.10%		96.49%	
AM Milk 250	65.91%		96.61%	
AM Ghee 100	65.75%		96.59%	
AM Curd 50	65.55%		96.62%	
AM Milk 100	65.55%		96.54%	
AM Tea 100	65.32%		96.59%	
AM Ghee 250	65.25%		96.53%	
AM Butter 500	65.19%		96.46%	
AM Tea 250	65.16%		96.52%	
AM Biscuits 250	65.16%		96.58%	
AM Butter 250	63.52%		96.36%	
Total	65.96%		96.59%	

LIFR%=Line Fill Rate%, VOFR%= Volume Fill Rate%.



# SERVICE LEVEL ANALYSIS

Total Orders

57K

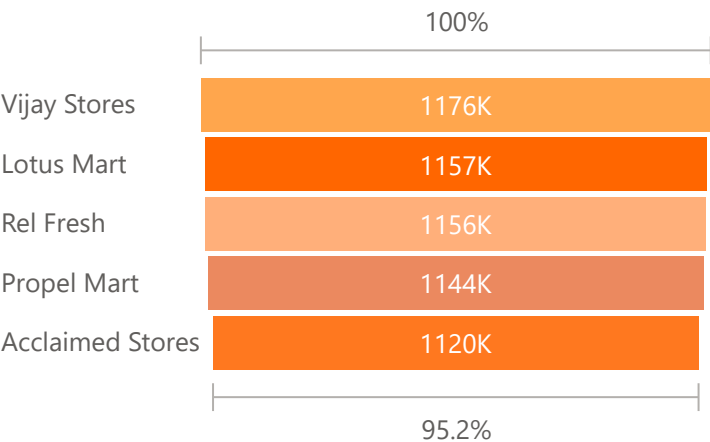
Total Order Quantity

13427K

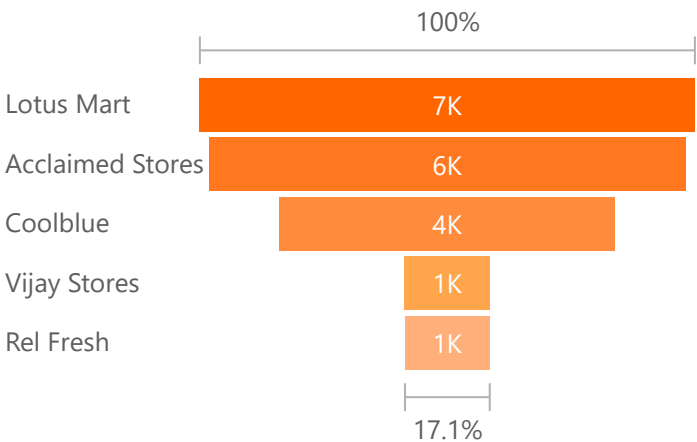
Total Order Quantity  
Delivered

12969K

## Top 5 Customers by Order Quantity



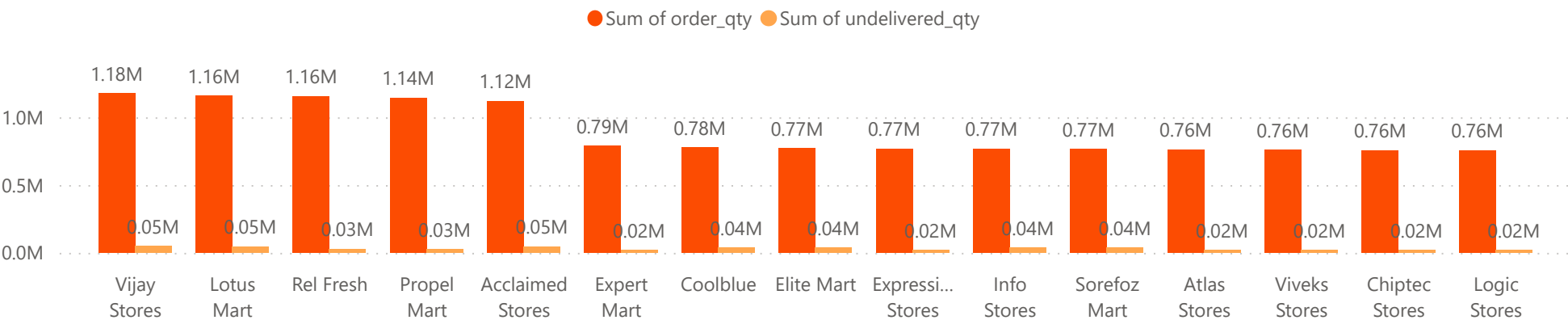
## Top Five Customers by DID Days



## City

- ☒ Select all
- ☒ Ahmedabad
- ☒ Surat
- ☒ Vadodara

## Order Quantity and Undelivered Quantity for Customer



## Customer wise OTIF%, OT%, IF%, LIFR%, VOFR%

customer_name	OTIF%	OT%	IF%	LIFR%	VOFR%
Propel Mart	40.92%	73.64%	59.74%	75.62%	97.70%
Chiptec Stores	38.73%	71.62%	60.35%	75.61%	97.58%
Atlas Stores	39.55%	71.81%	59.78%	75.48%	97.58%
Viveks Stores	39.44%	70.61%	60.07%	75.06%	97.57%
Expression Stores	38.39%	69.92%	60.83%	75.28%	97.54%
Logic Stores	38.78%	70.82%	60.14%	74.39%	97.45%
Expert Mart	39.11%	72.54%	59.81%	75.48%	97.44%
Rel Fresh	38.18%	72.32%	58.69%	74.54%	97.43%
Lotus Mart	16.34%	28.11%	53.35%	60.08%	96.01%
Vijay Stores	28.28%	72.45%	44.98%	59.23%	95.87%
Acclaimed Stores	15.47%	29.43%	52.36%	58.93%	95.85%
Sorefoz Mart	25.89%	72.67%	39.19%	53.40%	95.33%
Elite Mart	24.37%	72.45%	37.94%	52.74%	95.29%
Info Stores	25.52%	70.94%	41.16%	53.05%	95.24%
Coolblue	13.75%	29.13%	44.73%	51.53%	95.08%
Total	29.02%	59.03%	52.78%	65.96%	96.59%

OTIF%,OT%,IF% are conditionally formatted based on their gaps with respect to targets

**OTIF%**=On Time In Full%, **OT%**=On Time%, **IF%**=In Full, **LIFR%**=Line Fill Rate%, **VOFR%**= Volume Fill Rate%, **DID**=Delay In Delivery



## INSIGHTS & KEY FINDINGS

At **52.78%**, IF% is currently 23.73% away from the target of **76.51%**.

At **59.03%**, OT% is currently 27.05% away from the target of **86.09%**.

At **29.02%**, OTIF is currently 36.89% away from the target of **65.91%**.

3 customers: '**Coolblue**', '**Acclaimed Stores**', '**Lotus Mart**', need attention as they have horrible OTIF% which might lead to non-renewal of contract and thus business loss.

City wise, all cities are equally distant from the target of respective KPI's.

Total Quantity ordered and total quantity delivered, differ by **0.43 M (4.3 Lakh)**

Overall, **VOFR%** looks good. But **LIFR** needs to be pulled up.

Monthly analysis of key metrics:

- **VOFR%** and **LIFR%** is **low** in the month of **JUNE**
- **VOFR%** and **LIFR%** is **high** in the month of **AUGUST**

Average IF%, OT%, OTIF% are noticeably lower than Targeted levels.



# CITY WISE BUSINESS INSIGHTS

## Vadodra

## Surat

## Ahmedabad

Decline in Order Quantity

Monthly

April

August

June

August

April

June

August

Sharp drop

Weekly

Week 35 - Week 36

Week 35 - Week 36

Week 35 - Week 36

Product with highest Quantity Ordered:

AM Milk 250

AM Milk 250

AM Milk 100

Top 3 Customers  
(In terms of Quantity purchased):

Expert Mart

Vijay Stores

Coolblue

Lotus Mart

Expression Stores

Propel Mart

Rel Fresh

Vijay Stores

Elite Mart

Key Metrics

IF%

OT%

OTIF%

Lagging by 17%

Lagging by 2%

Target

IF%

OT%

OTIF%

Lagging by 14%

Achieved

Target

IF%

OT%

OTIF%

Lagging by 15%

Achieved

Target