

BANK LOAN | SUMMARY



Summary

Overview

Details

STATE

All

GRADES

All

PURPOSE

All

Total Loan Applications

2.0K

MTD

383

MoM %

1.59

Total Funded Amount

\$16.0M

MTD

4M

MoM %

2.9

Total Received Amount

\$17.2M

MTD

5M

MoM %

3.8

Average Interest Rate

10.9%

MTD

12.3%

MoM %

19.0%

Average DTI

12.0%

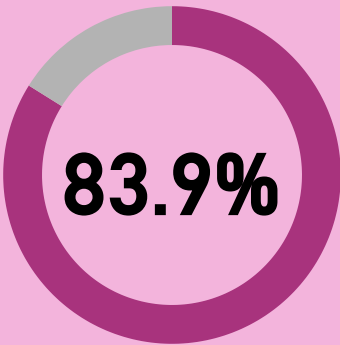
MTD

13.8%

MoM %

18.8%

Good Loan Issued



Good Loan Applications

1697

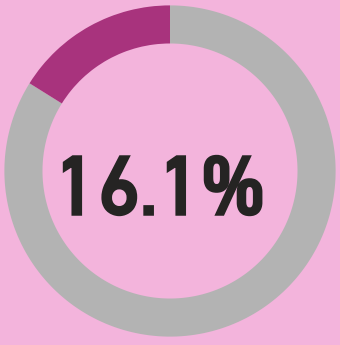
Good Loan Funded Amt

\$13.1M

Good Loan Received amt

\$15.3M

Bad Loan Issued



Bad Loan Applications

326

Bad Loan Funded Amt

\$2.9M

Bad Loan Received Amt

\$1.8M

Loan Status

loan_status	total applications	total funded amount	total amount received	mtd total funded amt	mtd received amount	average interest rate	avg dti
Fully Paid	1638	\$1,25,43,800.0	\$1,45,93,811.0	3462650	4091209	10.5%	11.7%
Charged Off	326	\$28,61,075.0	\$18,04,615.0	638150	435290	12.3%	13.5%
Current	59	\$5,82,825.0	\$7,54,082.0	280050	365866	13.5%	13.6%
Grand Total	2023	\$1,59,87,700.0	\$1,71,52,508.0	4380850	4892365	10.9%	12.0%

# BANK LOAN | OVERVIEW



Summary

Overview

Details

Total Applicat... ▾

STATE

All ▾

GRADES

All ▾

Good v Bad Loan

All ▾

Total Loan Applications

2.0K

MTD

383

MoM %

1.59

Total Funded Amount

\$16.0M

MTD

4M

MoM %

2.9

Total Received Amount

\$17.2M

MTD

5M

MoM %

3.8

Average Interest Rate

10.9%

MTD

12.3%

MoM %

19.0%

Average DTI

12.0%

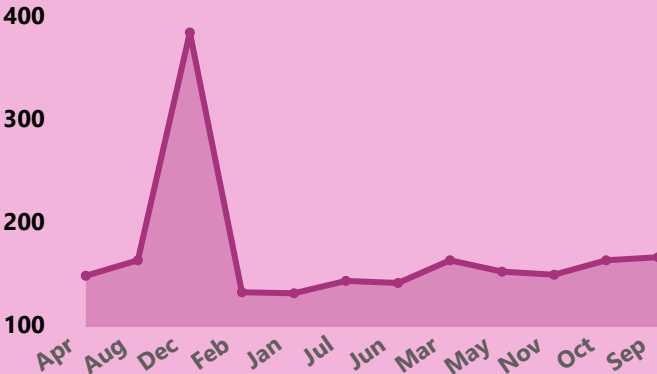
MTD

13.8%

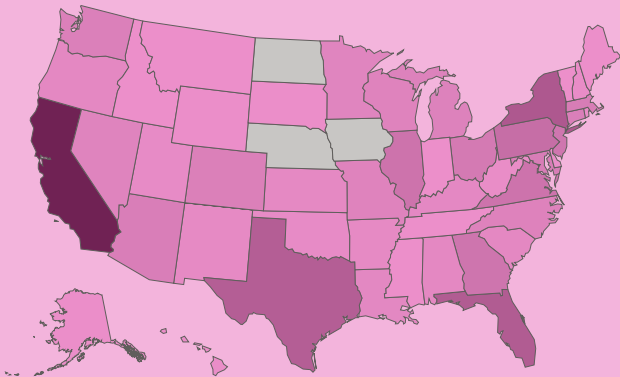
MoM %

18.8%

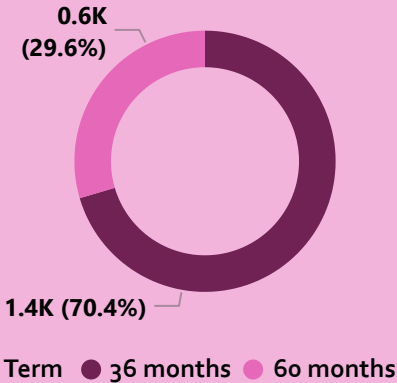
Total Applications by Month



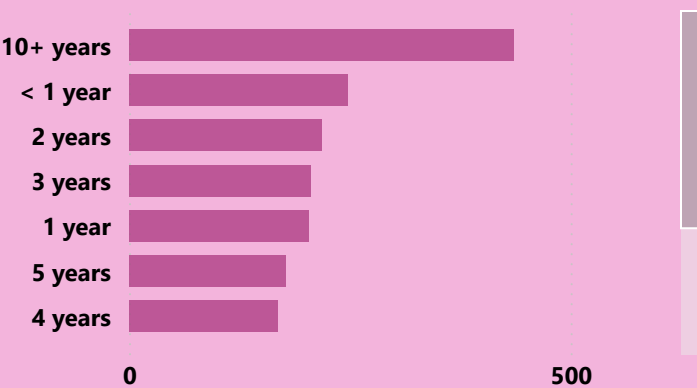
Total Applications by State



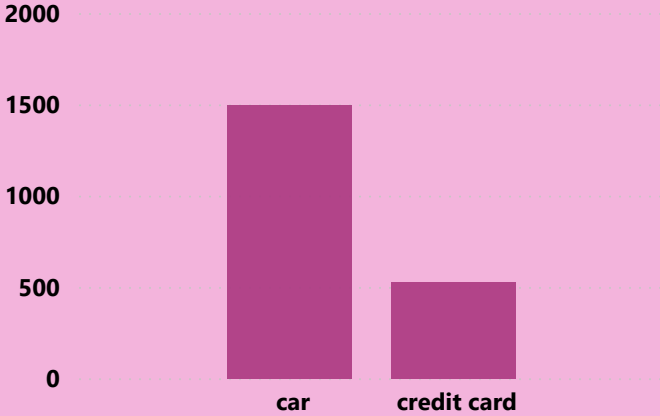
Total Applications by Term




Total Applications by emp\_length



Total Applications by purpose



Total Applications



# BANK LOAN | DETAILS



Summary

Overview

Details

Total Applicat...

STATE

All

GRADES

All

Good v Bad Loan

All

Total Loan Applications

2.0K

MTD

383

MoM %

1.59

Total Funded Amount

\$16.0M

MTD

4M

MoM %

2.9

Total Received Amount

\$17.2M

MTD

5M

MoM %

3.8

Average Interest Rate

10.9%

MTD

12.3%

MoM %

19.0%

Average DTI

12.0%

MTD

13.8%

MoM %

18.8%

id	Purpose	Home Ownership	Grade	Sub Grade	Issue Date	Funded Amount	Int Rate	Installment	Received Amount
597984	credit card	RENT	E	E3	10 October 2021	\$1,000.0	0.17	35.50	\$141.0
628812	car	MORTGAGE	D	D5	10 December 2021	\$7,400.0	0.16	178.27	\$178.0
428387	car	OWN	C	C2	09 July 2021	\$4,200.0	0.13	141.20	\$282.0
848386	car	MORTGAGE	B	B3	11 August 2021	\$5,000.0	0.11	108.69	\$325.0
310969	credit card	RENT	C	C4	08 March 2021	\$3,300.0	0.12	109.56	\$438.0
425200	credit card	RENT	D	D3	09 July 2021	\$2,500.0	0.15	86.35	\$447.0
462464	credit card	RENT	C	C5	09 November 2021	\$14,100.0	0.14	483.72	\$483.0
592535	car	RENT	C	C1	10 October 2021	\$1,800.0	0.13	60.85	\$495.0
642781	credit card	MORTGAGE	B	B4	10 December 2021	\$1,950.0	0.10	62.92	\$497.0
453541	credit card	RENT	C	C3	09 November 2021	\$15,000.0	0.14	509.53	\$508.0
835523	car	RENT	C	C4	11 August 2021	\$3,000.0	0.15	103.69	\$517.0
745770	credit card	OWN	C	C2	11 May 2021	\$3,600.0	0.13	122.15	\$571.0
636187	car	MORTGAGE	B	B5	10 December 2021	\$9,000.0	0.10	192.83	\$576.0
726300	car	RENT	B	B3	11 April 2021	\$10,000.0	0.10	324.42	\$762.0
596895	car	RENT	D	D4	10 October 2021	\$4,000.0	0.16	97.17	\$766.0
455289	credit card	MORTGAGE	B	B5	09 November 2021	\$7,750.0	0.13	259.37	\$776.0
226735	credit card	RENT	D	D4	08 February 2021	\$3,000.0	0.13	101.52	\$810.0
Grand Total						\$1,59,87,700.0	220.49	4,66,990.55	\$1,71,52,508.0