

# ROAD ACCIDENT DASHBOARD

Total Casualties **162019**

Fatal Casualties

**4816**



Serious Casualties

**28879**



Slight Casualties

**128324**



Casualties by Car

**130128**



Total Casualties By Vehicle Type



**130128**



**13056**



**4663**



**12454**



**434**

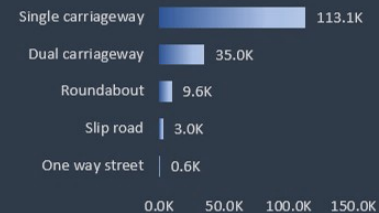


**1284**


2022 Casualties vs 2021 Casualties Monthly Trend



Casualties By Road Type



Casualties By Road Surface



Casualties By Location/Area



Casualties By Light Condition



Filter Panel

Accident Date

All Periods YEARS

2021 2022 2023

Range selector: [Start Date] [End Date]

Urban\_or\_R... ☐ ☐

Rural ☐

Urban ☐

# ROAD ACCIDENT DASHBOARD

Total Casualties **255864**

Fatal Casualties

2319

0.9%

Serious Casualties

30433

11.9%

Slight Casualties

223112

87.2%

Casualties by Car

203357

79.5%

Total Casualties By Vehicle Type



203357



20416



8135



21218



598




2140

2022 Casualties vs 2021 Casualties Monthly Trend



Casualties By Road Type



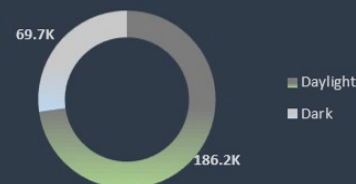
Casualties By Road Surface



Casualties By Location/Area



Casualties By Light Condition



Filter Panel

Accident Date

All Periods YEARS

2021 2022 2023

Range selector: [Start Date] [End Date]

Urban\_or\_R... [Filter Icon]

Rural [Select]

Urban [Select]