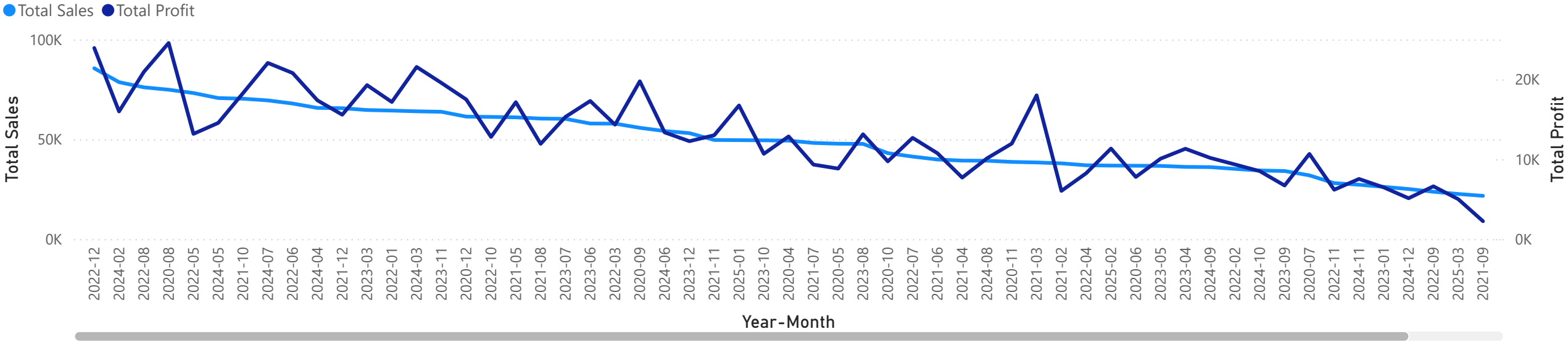
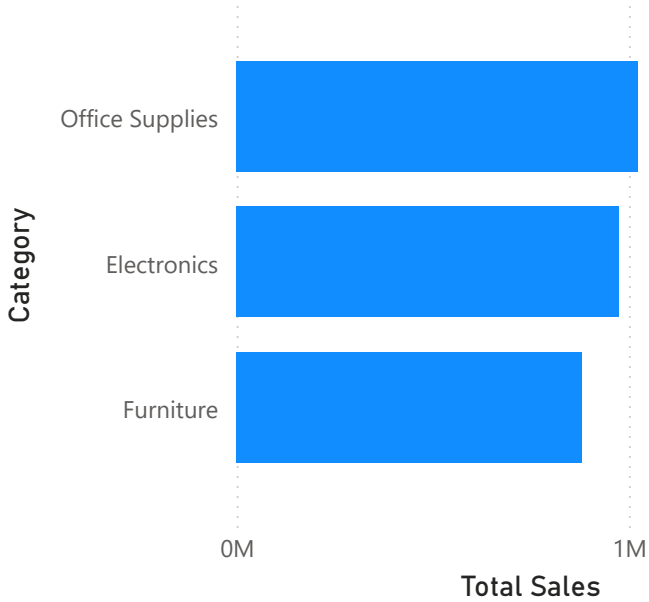


28,78,574.00	7,55,600.00	0.26	547	544	5,262.48
Total Sales	Total Profit	Profit Margin %	Total Orders	Distinct Customers	AOV

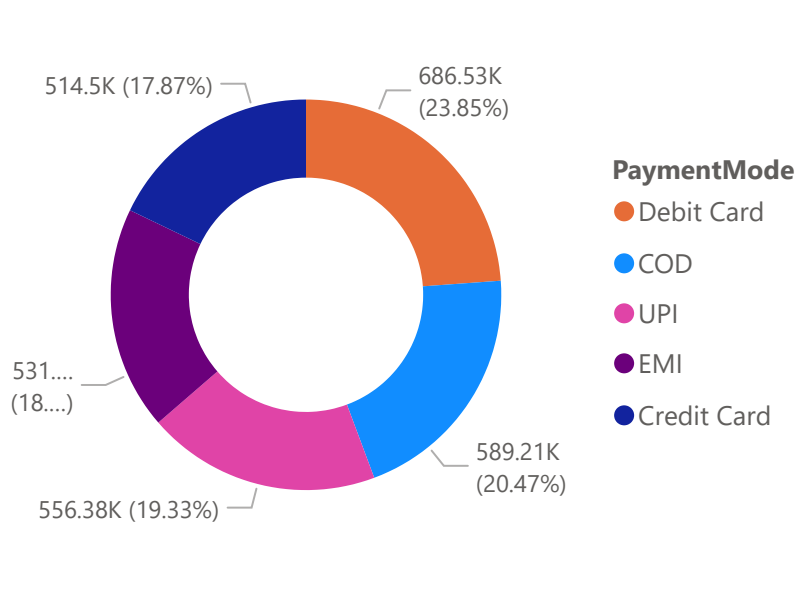
Total Sales and Total Profit by Year-Month



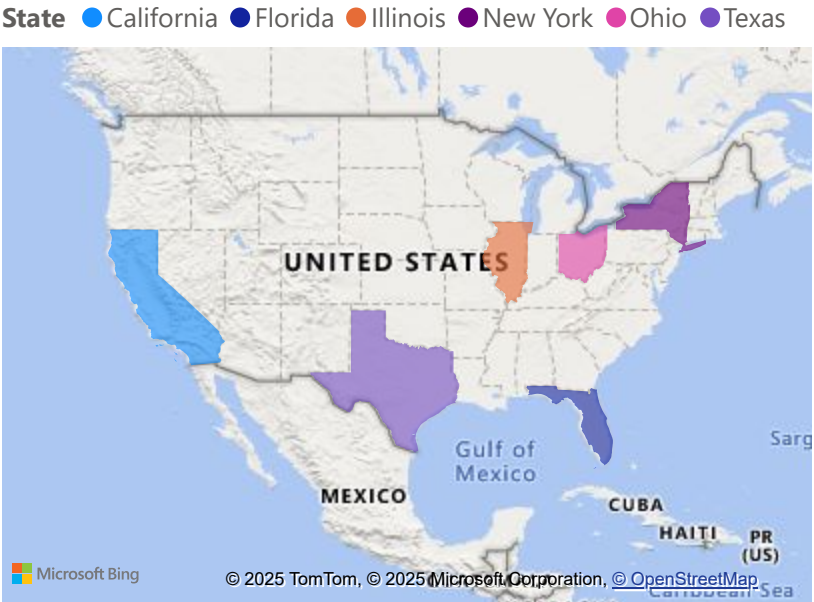
Total Sales by Category



Total Sales by PaymentMode

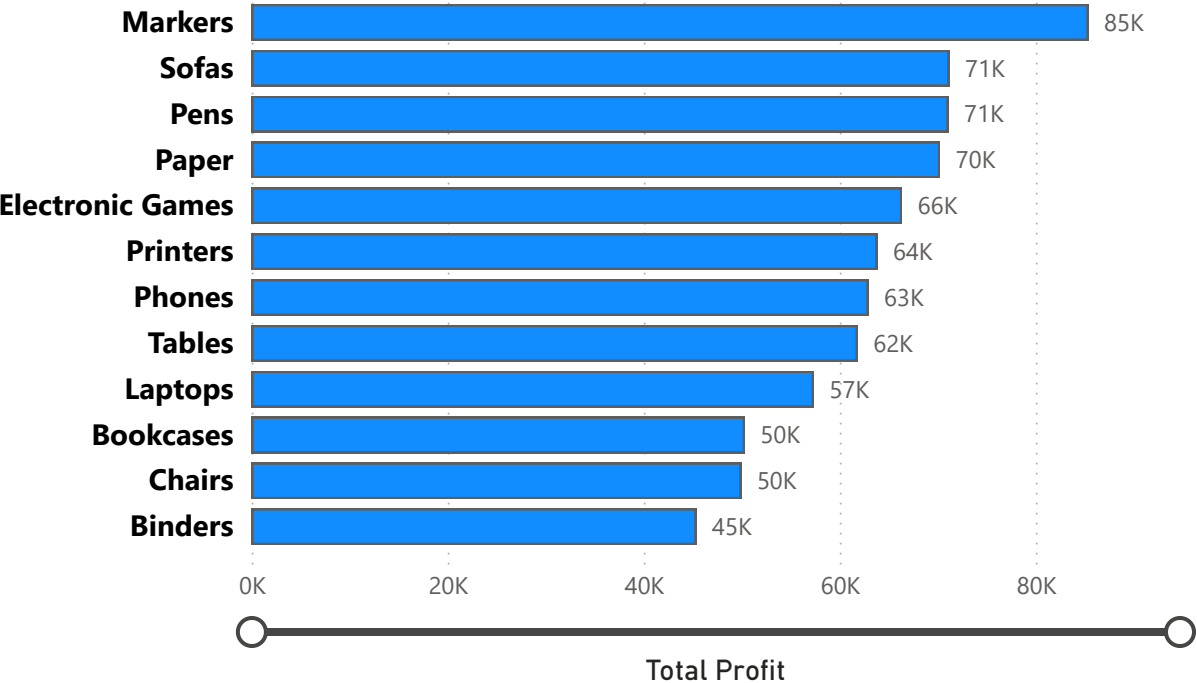


Total Sales by State and State



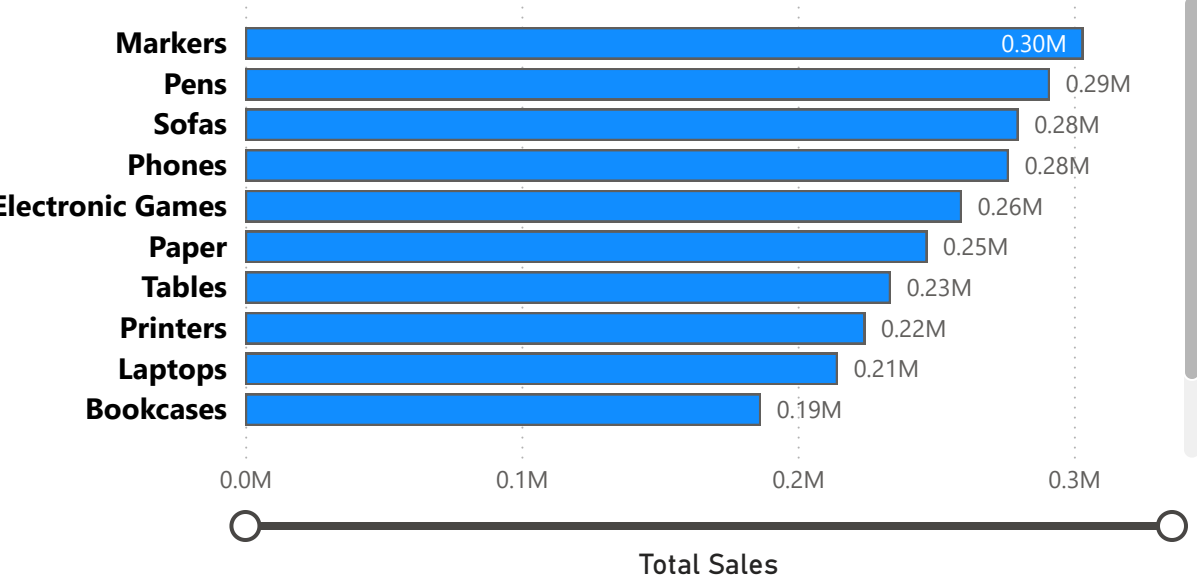
Total Profit by Sub-Category

Sub-Category



Total Sales by Sub-Category

Sub-Category



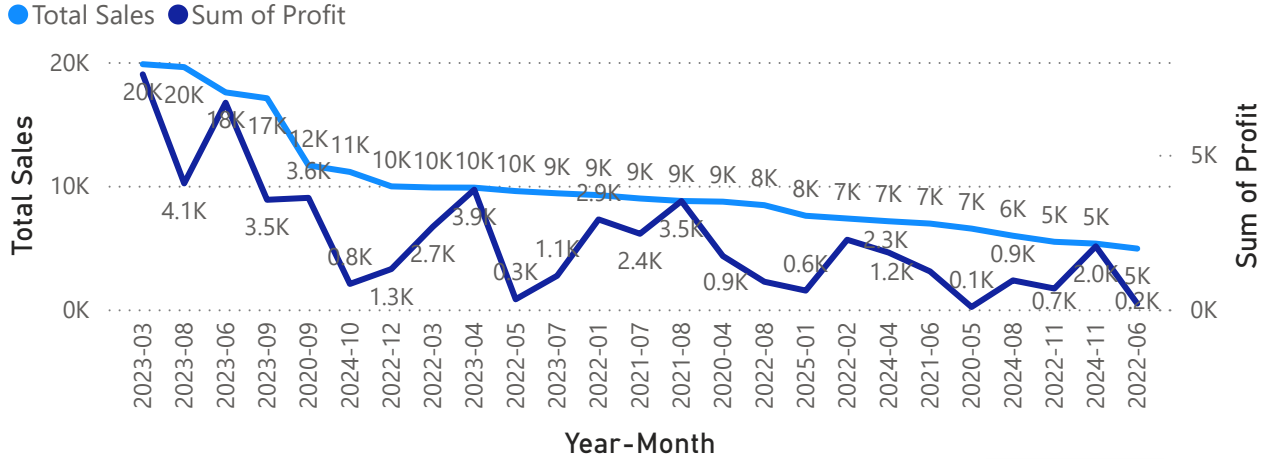
CustomerName	Total Sales	Total Profit	Total Quantity	Profit Margin %
Brandi Vasquez	9,879.00	4,930.00	15	0.50
Jeffrey Middleton	9,883.00	4,812.00	16	0.49
Maria Galvan	9,873.00	4,585.00	7	0.46
Michael Hunt	9,768.00	4,518.00	8	0.46
Amy Thompson	9,775.00	4,507.00	5	0.46
Sharon Wilkins	8,979.00	4,477.00	4	0.50
Angela Todd	8,974.00	4,441.00	16	0.49
Christopher Jordan	8,903.00	4,401.00	18	0.49
Roberto Parrish	9,694.00	4,361.00	1	0.45
Dawn Howard	9,704.00	4,339.00	12	0.45
Customer Total	9,699.00	4,339.00	2	0.45
Total	28,78,574.00	7,55,600.00	5765	0.26

Date
<input type="checkbox"/> 23-03-2020 00:00:00
<input type="checkbox"/> 24-03-2020 00:00:00
<input type="checkbox"/> 25-03-2020 00:00:00
<input type="checkbox"/> 26-03-2020 00:00:00
<input type="checkbox"/> 27-03-2020 00:00:00
<input type="checkbox"/> 28-03-2020 00:00:00
<input type="checkbox"/> 29-03-2020 00:00:00
<input type="checkbox"/> 30-03-2020 00:00:00
<input type="checkbox"/> 31-03-2020 00:00:00
<input type="checkbox"/> 01-04-2020 00:00:00

Top N Products by Sales (Dynamic)

State	2020-04	2020-05	2020-09	2021-03	2021-06	2021-07	2021-08	2021-09
California								
Florida	8,706.00						8,762.00	
Illinois								
New York		6,528.00						
Ohio			11,640.00		6,934.00	8,962.00		
Texas				544.00				1,200.00
Total	8,706.00	6,528.00	11,640.00	544.00	6,934.00	8,962.00	8,762.00	1,200.00

Total Sales and Sum of Profit by Year-Month



Category

- ☒ Electronics
- ☐ Furniture
- ☐ Office Supplies

PaymentMode

- ☐ COD
- ☐ Credit Card
- ☒ Debit Card
- ☐ EMI
- ☐ UPI

State

- ☐ California
- ☐ Florida
- ☐ Illinois
- ☐ New York
- ☐ Ohio
- ☐ Texas

Year

- 2020
- 2025

