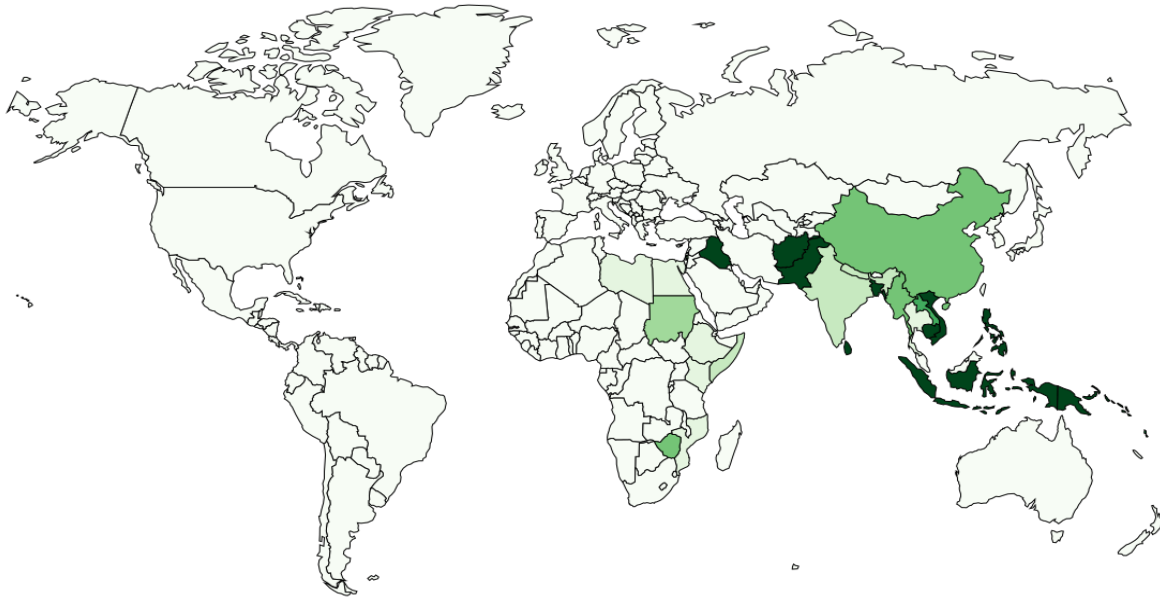



Distribution of Australia's Official Development Assistance(ODA) 2004-2013




Top 10 Partner Countries

1. Indonesia	(18.1%, 6187.6 million USD)	6. Afghanistan	(5.0%, 1708.2 million USD)
2. Papua New Guinea	(16.9%, 5783.8 million USD)	7. Vietnam	(3.9%, 1335.6 million USD)
3. Solomon Islands	(10.4%, 3564.3 million USD)	8. Timor-Leste	(3.9%, 1326.4 million USD)
4. Iraq	(6.2%, 2123.7 million USD)	9. Bangladesh	(2.3%, 775.4 million USD)
5. Philippines	(5.6%, 1914.5 million USD)	10. Pakistan	(2.1%, 726.0 million USD)

Three Aspects of Australia's Performance in the Countries It Influences Most



Usefulness of Advice, Volume of ODA and Agenda-Setting Influence, by Policy Area




Development Partner Group

- Donor
- DAC
- Non-DAC
- Multilaterals

Bubble size depicts relative development partner agenda setting influence. Larger bubbles indicate more influence, and smaller bubbles indicate less influence

Usefulness of Australia's Advice Compared to the Average

All Other Development Partners Australia



Three Dimensions of Australia's Performance Compared to Other Development Partners

