

Total Engines

100

Avg Predicted RUL

79

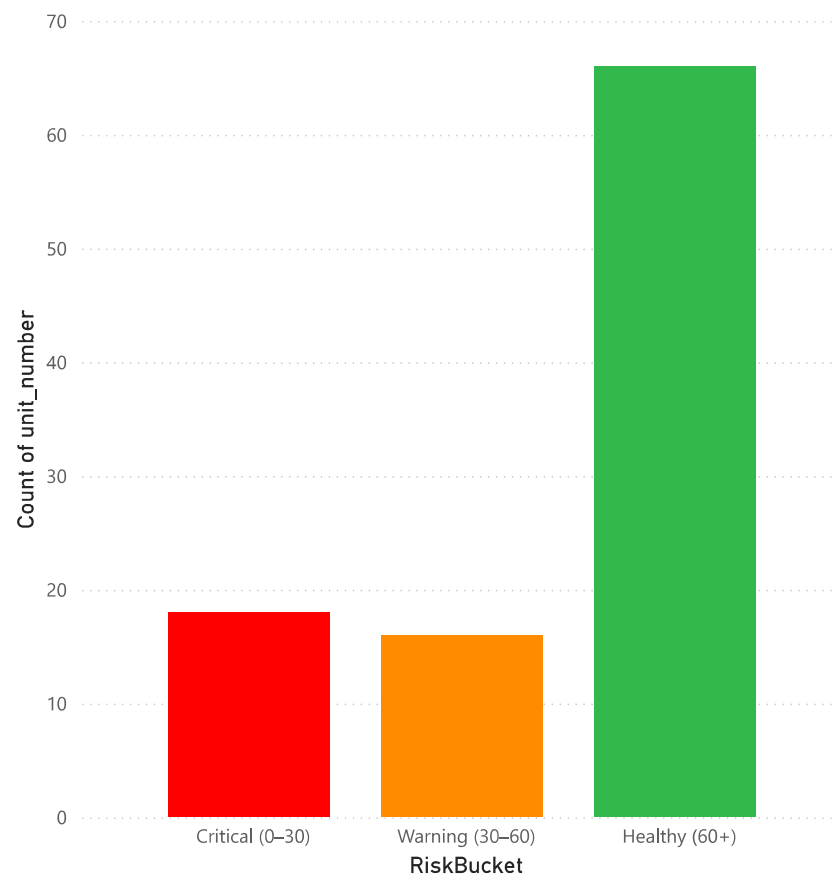
Engines at Risk

18

% At Risk

18.0%

Fleet Risk Distribution

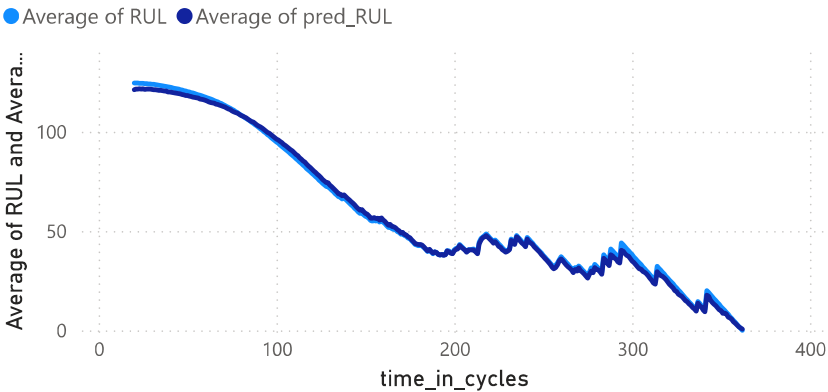


Engine ID

unit_number

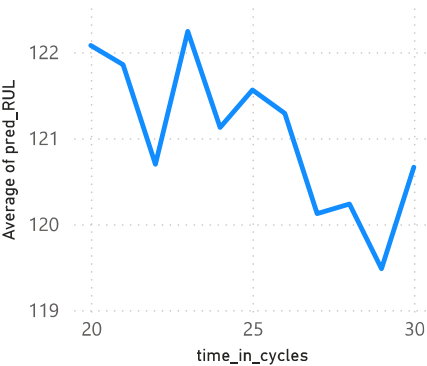
1

Actual vs Predicted RUL (Training Trajectory)



unit_number	RiskBucket	Sum of pred_RUL
1	Healthy (60+)	121
Total		121

Predicted RUL Degradation (Test Window)



Latest Predicted RUL (cycles)

120.57

Latest Predicted RUL

unit_number	RiskBucket	Sum of pred_RUL	Sum of risk_flag
1	Healthy (60+)	121	0
Total		121	0