



Rwanda Saving Groups Mapping (2016)

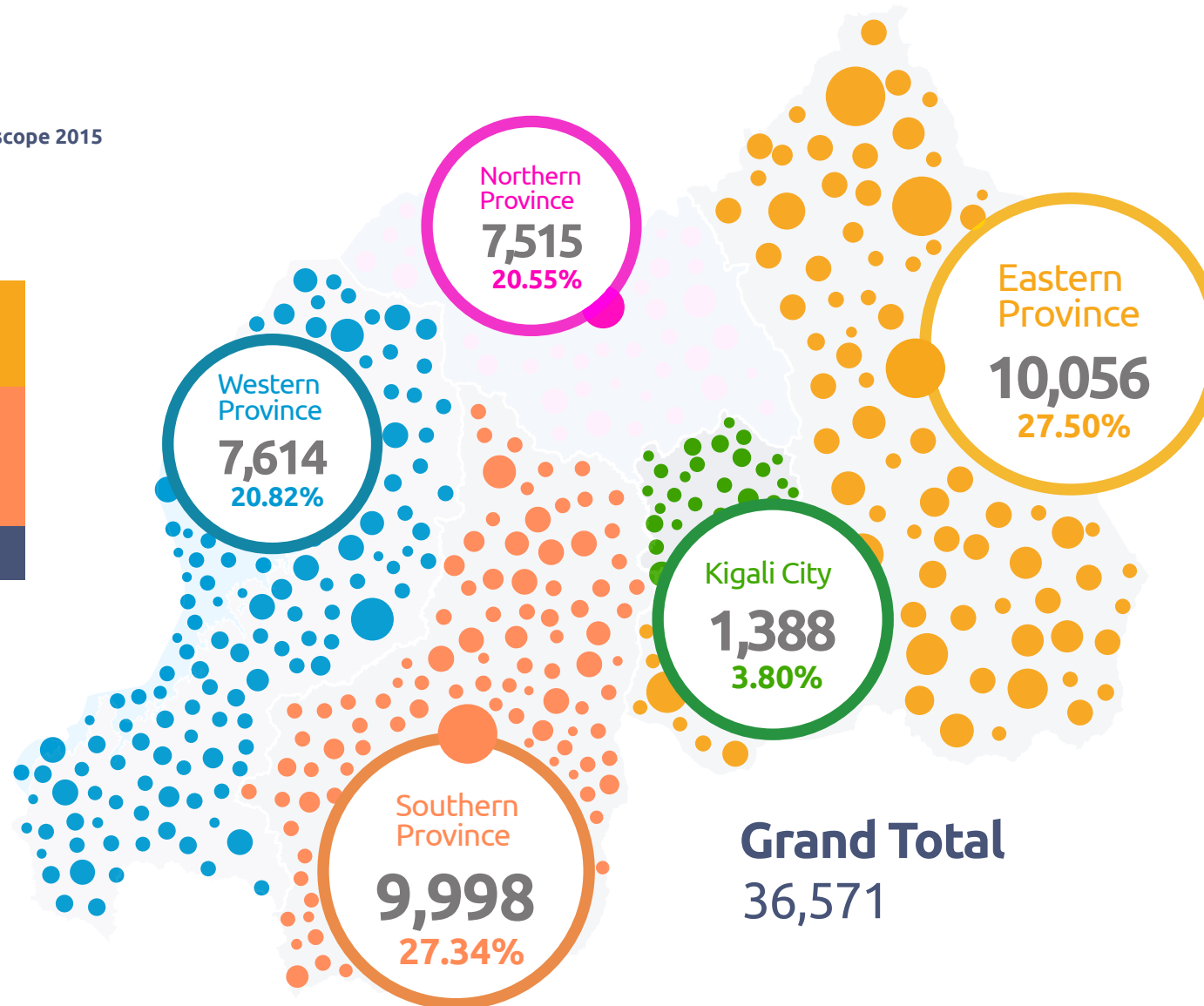
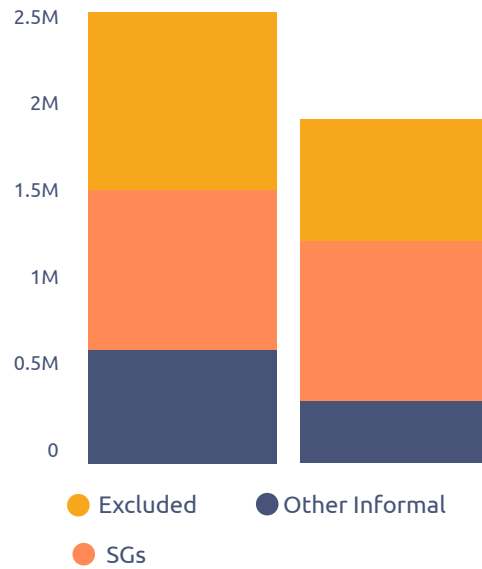
Designed by  **cartix**



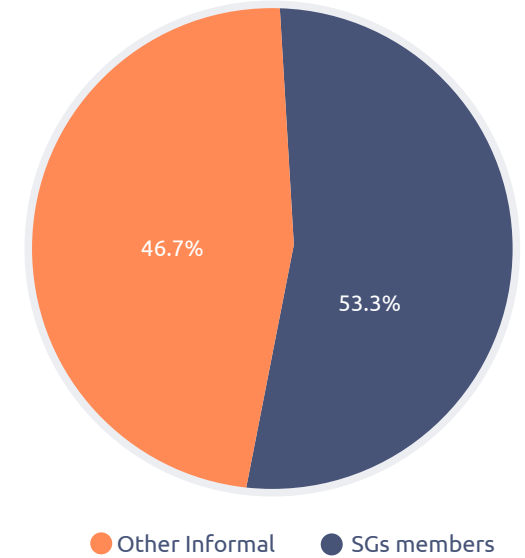
Saving Groups

(2016)

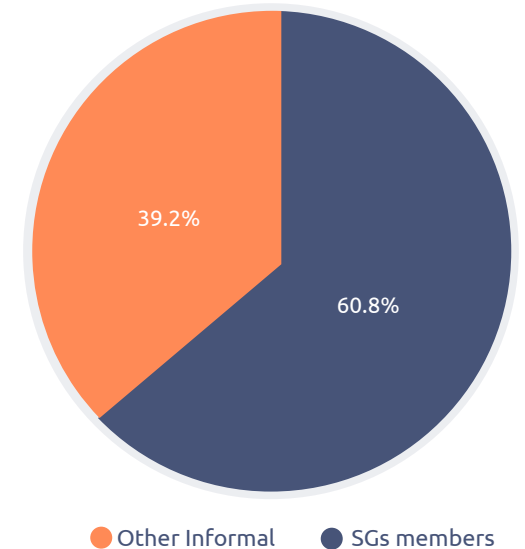
SGs vs Finscope 2012 SGs vs Finscope 2015

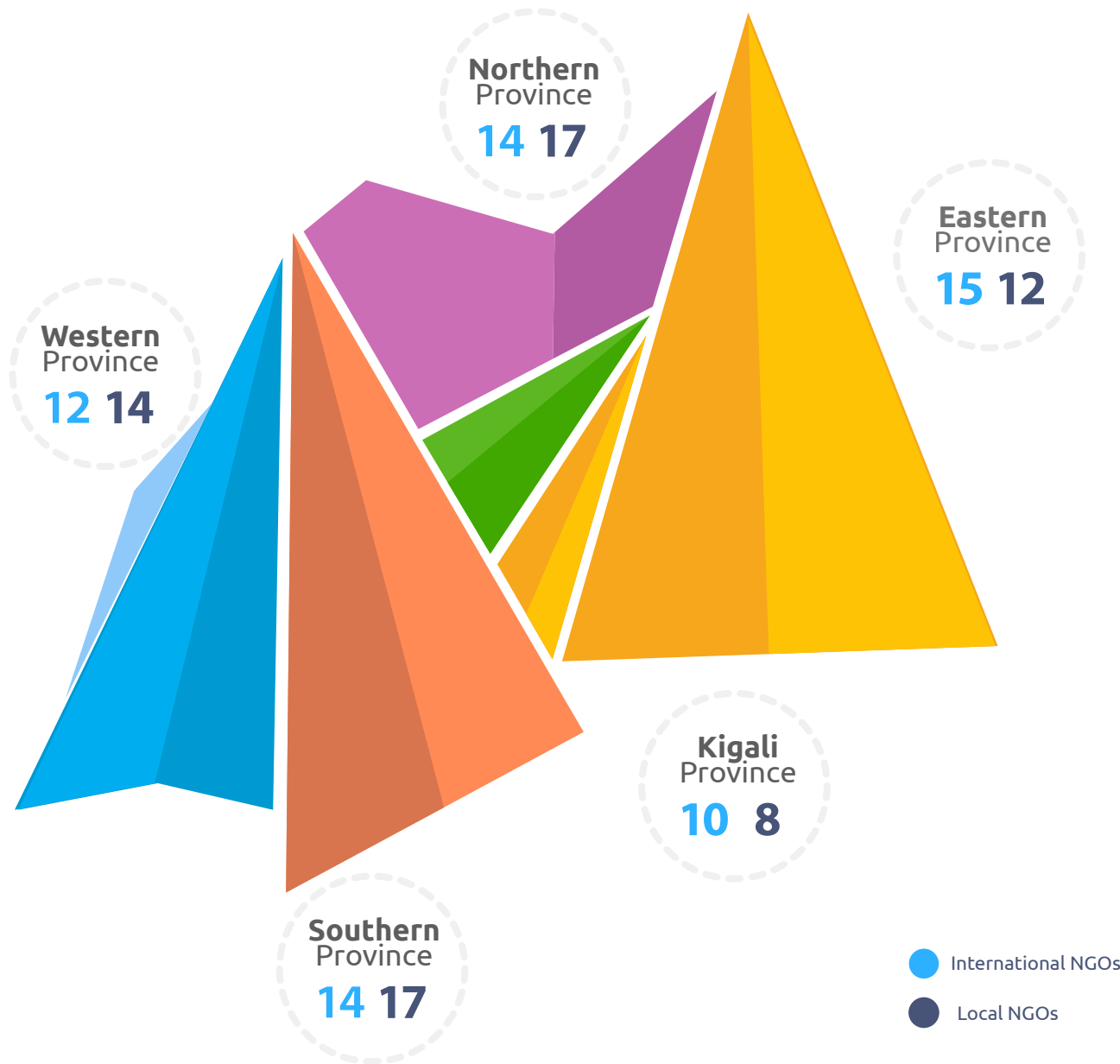


Finscope: Other informal Vs SGs members in 2012



Finscope: Other informal Vs SGs members in 2015






International NGOs

| | |
|-----------------------------|-------|
| CARE INTERNATIONAL | 18634 |
| HOPE INTERNATIONAL | 4496 |
| GLOBAL COMMUNITIES | 3359 |
| KNH | 2980 |
| WORLD VISION | 1953 |
| USAID | 1449 |
| WORLD RELIEF | 1270 |
| CRS | 735 |
| MENNONITE CENTRAL COMMITTEE | 375 |
| EUROPEAN UNION | 321 |
| HAC | 300 |
| ACTIONAID | 236 |
| TEARFUND | 196 |
| WINROCK INTERNATIONAL | 78 |
| WFWI | 58 |
| GLOBAL FUND | 51 |
| IRC | 39 |
| N/A | 13 |
| BRODERLIJK DELEN | 11 |
| DEBATE MATE UK | 9 |
| KNOWX CHURCH | 5 |
| MISEREOR | 2 |
| TROCAIRE | 1 |

SGs

| Graduated | Supervised | |
|-----------|------------|-------------------|
| 425 | 936 | EASTERN PROVINCE |
| 487 | 7,028 | KIGALI CITY |
| 1,150 | 8,848 | NORTHERN PROVINCE |
| 336 | 9,720 | SOUTHERN PROVINCE |
| 696 | 6,918 | WESTERN PROVINCE |
| 3,094 | 33,450 | Grand Total |





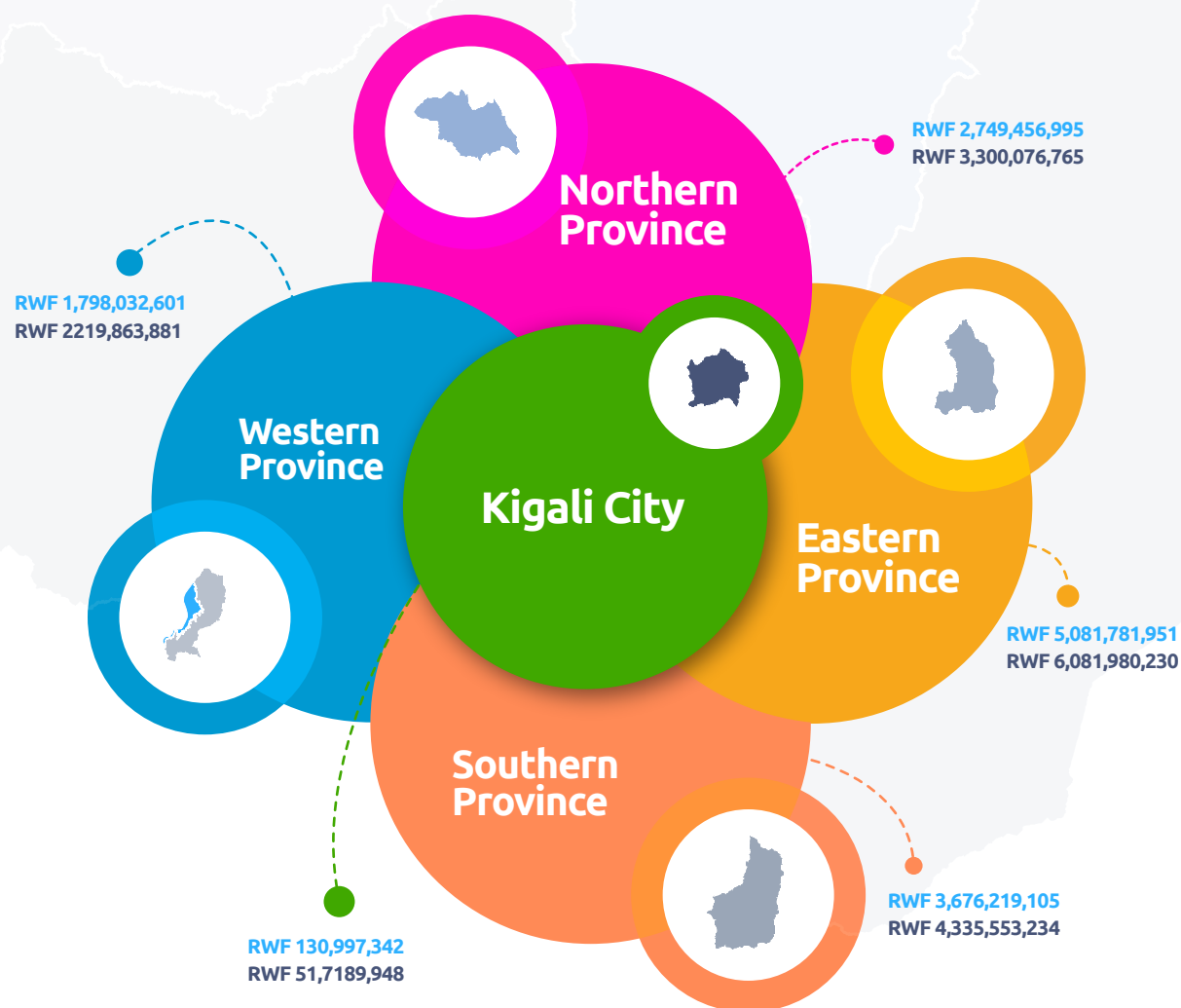
Saving & Outstanding loans (2016)

Distribution per Province



Saving & Outstanding loans (2016)

Distribution per International NGOs



Grand Total

RWF 9,005,997,075

RWF 11,773,441,664



Outstanding Loans(In Rwf)



Saved Amount(In Rwf)

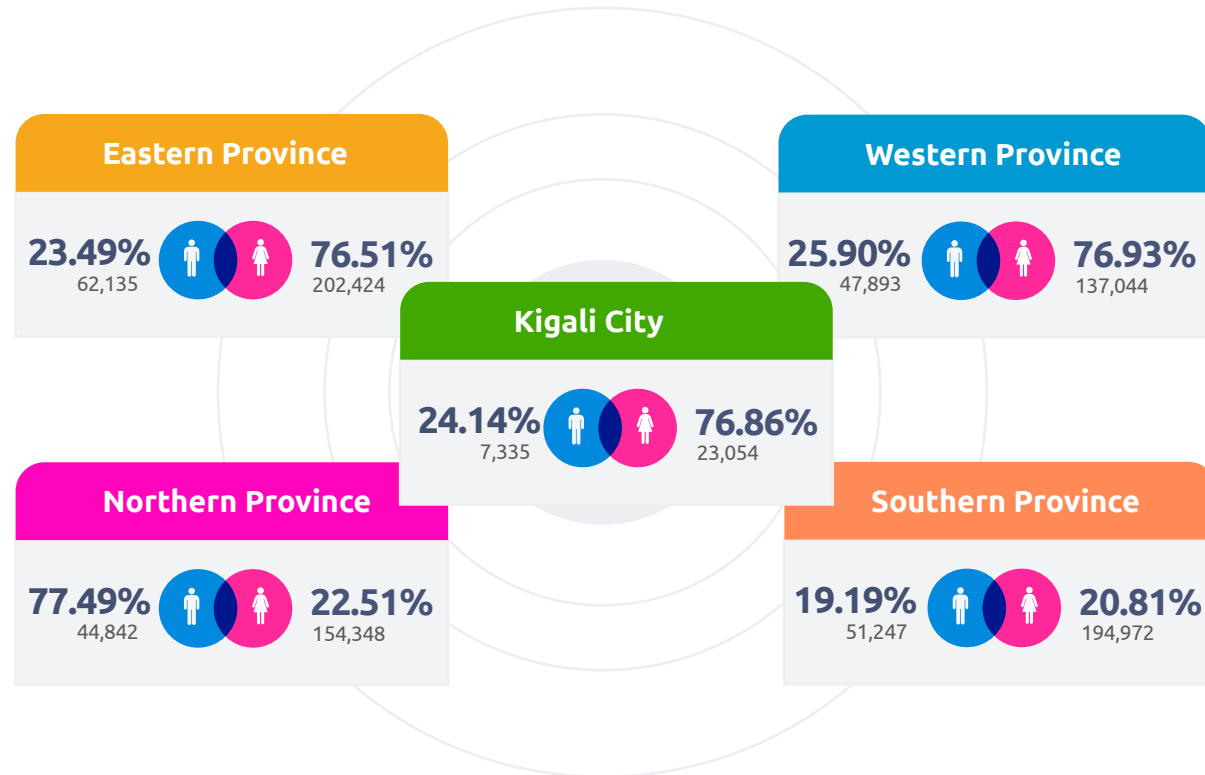
Int. NGOs



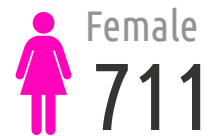
| Int. NGOs | Saved amount | Outstanding Loans |
|-----------------------------|---------------------------|---------------------------|
| CARE | RWF 12,849,365,099 | RWF 11,263,095,785 |
| CRS | RWF 55,014,563 | RWF 45,756,173 |
| HOPE | N/A | N/A |
| Global Communities | RWF 411,997,042 | RWF 349,401,725 |
| Kinder des Himmels | RWF 750,430,789 | RWF 681,556,636 |
| World Vision | RWF 652,029,169 | RWF 453,866,101 |
| USAID | RWF 205,558,520 | RWF 152,095,196 |
| World Relief | RWF 975,414,281 | RWF 78,263,046 |
| Mennonite Central Committee | RWF 122,058,250 | RWF 102,077,097 |
| European Union | RWF 148,883,473 | RWF 89,484,800 |
| Red Cross Red Crescent | RWF 38,242,630 | RWF 60,030,990 |
| act:onaid | RWF 108,112,559 | RWF 65,902,401 |
| tearfund | RWF 84,044,968 | RWF 79,352,765 |
| WINROCK | N/A | N/A |
| WOMEN for WOMEN | RWF 9,953,705 | RWF 7,903,700 |
| The Global Fund | RWF 8,462,221 | RWF 0 |
| RESON | RWF 7,028,728 | RWF 0 |
| Broederlijk Delen | RWF 6,135,000 | RWF 2,390,033 |
| DEBATE | RWF 251,550 | RWF 21,500 |
| Roman Catholic Church | RWF 5,828,000 | RWF 1,868,000 |
| MISEREOR | RWF 933,400 | RWF 550,000 |
| Trócaire | RWF 264,200 | RWF 0 |
| | RWF 16,454,664,058 | RWF 13,436,487,994 |



Gender Segregation (2016)



SG Total Membership



Female

711,842



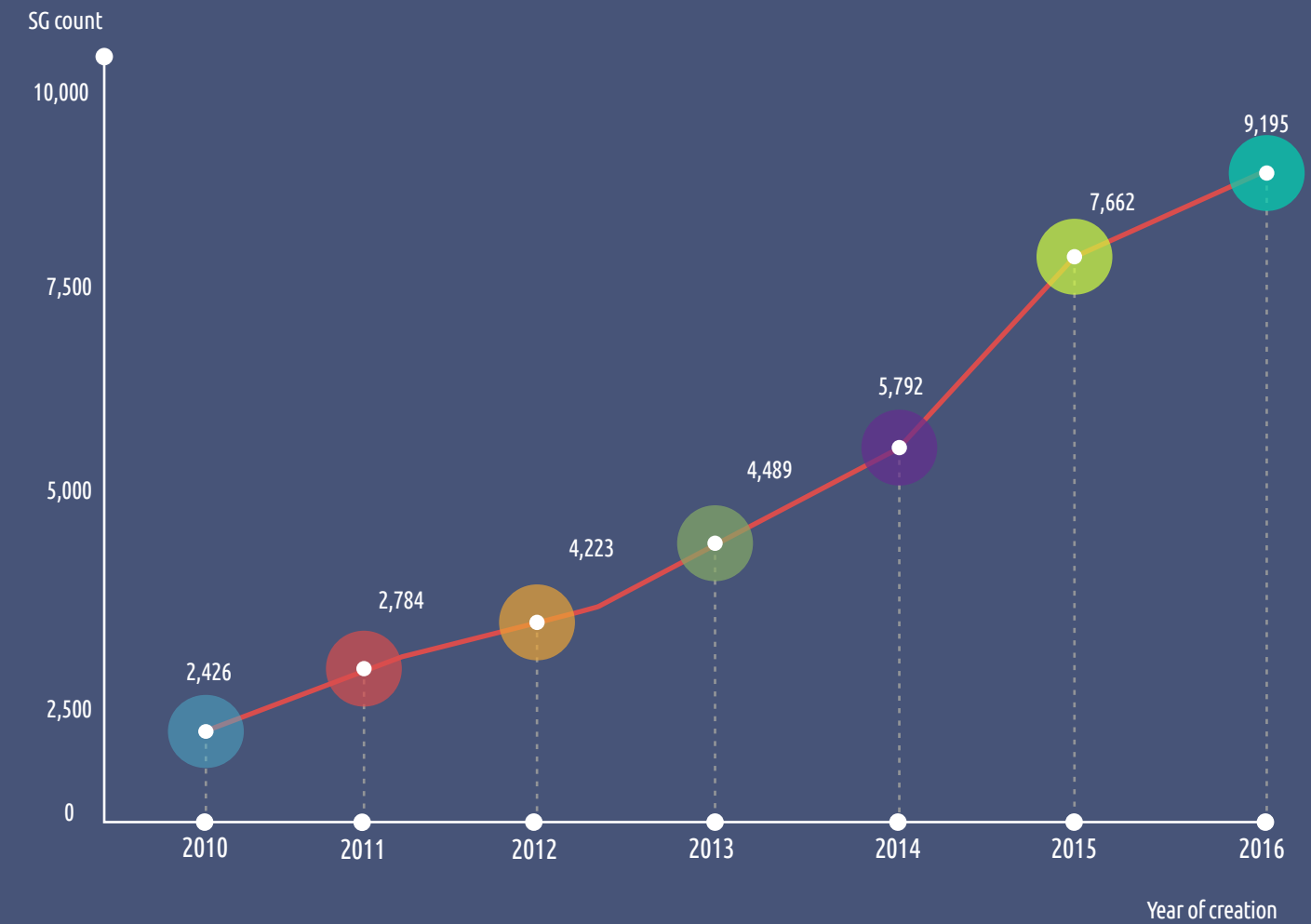
Male

213,452

Total: **925,294**



Year of SGs creation (2016)





Distribution of International NGOs SGs per Province (2016)



18,634

| | |
|-------------------|------|
| EASTERN PROVINCE | 6713 |
| KIGALI CITY | 1 |
| NORTHERN PROVINCE | 4323 |
| SOUTHERN PROVINCE | 4952 |
| WESTERN PROVINCE | 2645 |



735

| | |
|-------------------|-----|
| EASTERN PROVINCE | 1 |
| SOUTHERN PROVINCE | 326 |
| WESTERN PROVINCE | 408 |



4,496

| | |
|-------------------|------|
| EASTERN PROVINCE | 909 |
| KIGALI CITY | 229 |
| NORTHERN PROVINCE | 936 |
| SOUTHERN PROVINCE | 1182 |
| WESTERN PROVINCE | 1240 |



3,359

| | |
|-------------------|------|
| EASTERN PROVINCE | 113 |
| KIGALI CITY | 287 |
| NORTHERN PROVINCE | 532 |
| SOUTHERN PROVINCE | 1167 |
| WESTERN PROVINCE | 1260 |



2,980

| | |
|-------------------|-----|
| EASTERN PROVINCE | 890 |
| Kigali City | 259 |
| NORTHERN PROVINCE | 483 |
| SOUTHERN PROVINCE | 909 |
| WESTERN PROVINCE | 439 |



1,953

| | |
|-------------------|-----|
| EASTERN PROVINCE | 173 |
| Kigali City | 224 |
| NORTHERN PROVINCE | 431 |
| SOUTHERN PROVINCE | 426 |
| WESTERN PROVINCE | 699 |



1,449

| | |
|-------------------|-----|
| EASTERN PROVINCE | 287 |
| NORTHERN PROVINCE | 95 |
| SOUTHERN PROVINCE | 719 |
| WESTERN PROVINCE | 348 |



1,270

| | |
|-------------------|-----|
| EASTERN PROVINCE | 380 |
| KIGALI CITY | 251 |
| NORTHERN PROVINCE | 258 |
| SOUTHERN PROVINCE | 66 |
| WESTERN PROVINCE | 315 |



375

| | |
|-------------------|-----|
| EASTERN PROVINCE | 76 |
| Kigali City | 31 |
| NORTHERN PROVINCE | 145 |
| SOUTHERN PROVINCE | 72 |
| WESTERN PROVINCE | 51 |



321

| | |
|-------------------|-----|
| Kigali City | 90 |
| NORTHERN PROVINCE | 96 |
| WESTERN PROVINCE | 135 |



300

| | |
|-------------------|-----|
| EASTERN PROVINCE | 200 |
| NORTHERN PROVINCE | 100 |



236

| | |
|-------------------|-----|
| NORTHERN PROVINCE | 86 |
| SOUTHERN PROVINCE | 127 |
| WESTERN PROVINCE | 23 |



196

| | |
|------------------|-----|
| EASTERN PROVINCE | 196 |
|------------------|-----|



78

| | |
|-------------------|----|
| NORTHERN PROVINCE | 16 |
| SOUTHERN PROVINCE | 11 |
| WESTERN PROVINCE | 51 |



58

| | |
|-------------------|----|
| EASTERN PROVINCE | 27 |
| Kigali City | 3 |
| SOUTHERN PROVINCE | 28 |



11

| | |
|-------------------|----|
| SOUTHERN PROVINCE | 11 |
|-------------------|----|



5

| | |
|-------------|---|
| Kigali City | 5 |
|-------------|---|



1

| | |
|------------------|---|
| EASTERN PROVINCE | 1 |
|------------------|---|



2

| | |
|-------------------|---|
| SOUTHERN PROVINCE | 2 |
|-------------------|---|

36,459
Grand Total