

Batch #19 / Front-End Class
Remote Learning Assignment - Week 1

Assignment 1: Git and GitHub Pages

Follow this [tutorial](#) to host your own website on GitHub Pages and take steps below to hand in your assignments:

1. Create a new public repository named *remote-assignments* in your GitHub account.
2. Create folders in this repository for each week. For example: folder *week-1* is for all the files you'd like to submit in week 1. You may create arbitrary subfolders if required.
3. Please manage and submit your work to GitHub by [Git CLI](#).

Reminder: this assignment is very important for coming tasks in the next 3 weeks. You have to complete it anyway!

Batch #19 / Front-End Class
Remote Learning Assignment - Week 1

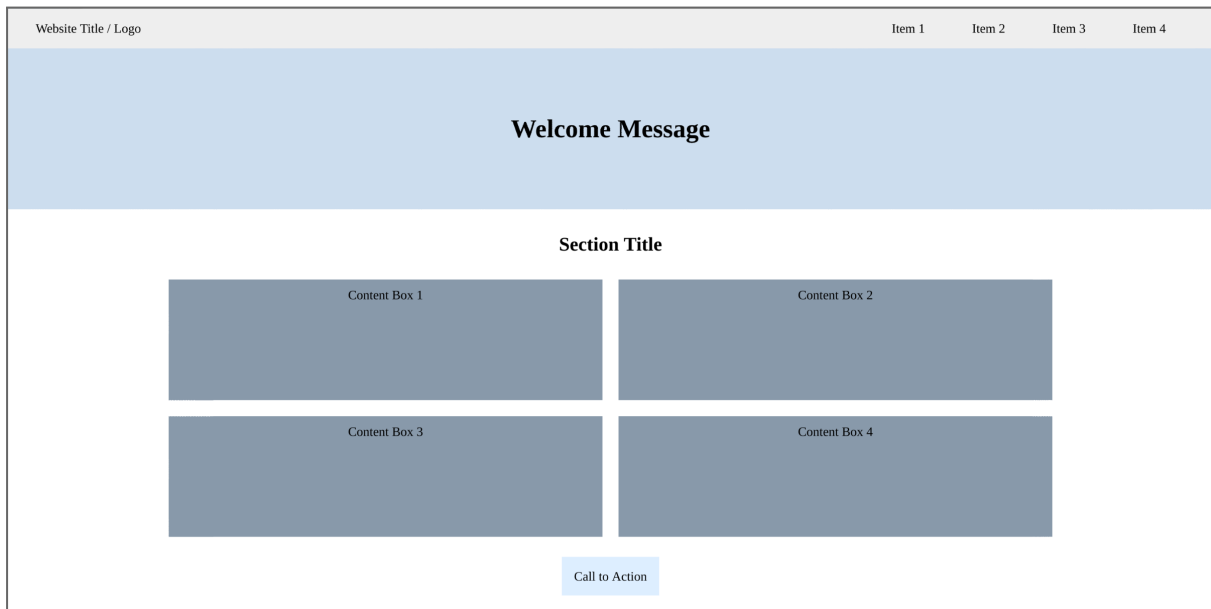
Assignment 2: RWD Page Layout in pure HTML/CSS

Apply any HTML, CSS techniques *without* Bootstrap, jQuery or other libraries to accomplish following RWD page layout requests.

Basic Principle: your layout width should never exceed screen width in all the sizes of devices. You can use [Chrome Device Mode](#) to get quick layout tests.

Request 1: Layout when screen width \geq 1200px**Key Points:**

1. Website Title / Logo in the navigator should align to the left.
2. Menu Items in the navigator should align to the right.
3. Total width of content boxes should be fixed in 1200px, even if the user's screen width is much larger than 1200px.

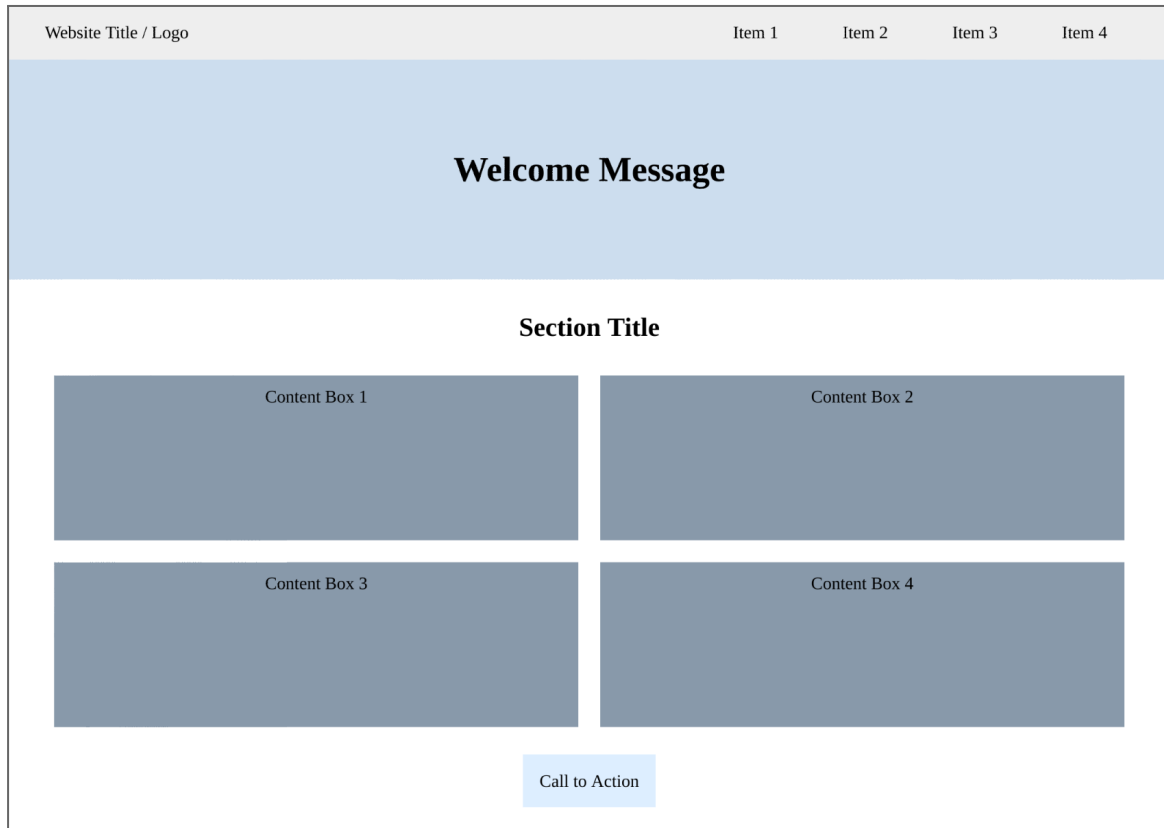


Batch #19 / Front-End Class
Remote Learning Assignment - Week 1

Request 2: Layout when screen width $\geq 800\text{px}$ and $< 1200\text{px}$

Key Point:

1. Total width of content boxes should scale automatically with screen width.

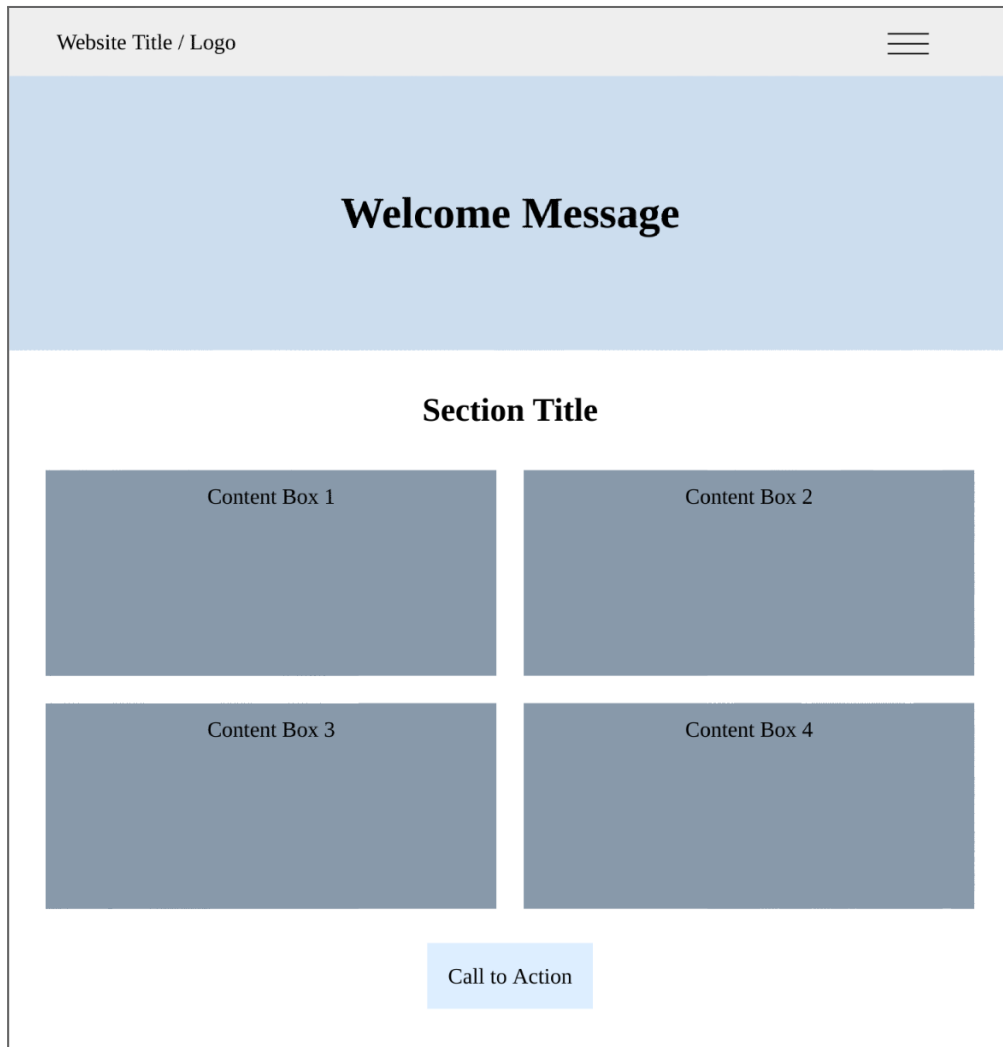


Batch #19 / Front-End Class
Remote Learning Assignment - Week 1

Request 3: Layout when screen width $\geq 500\text{px}$ and $< 800\text{px}$

Key Point:

1. Menu Items in the navigator should be replaced by a menu trigger icon.

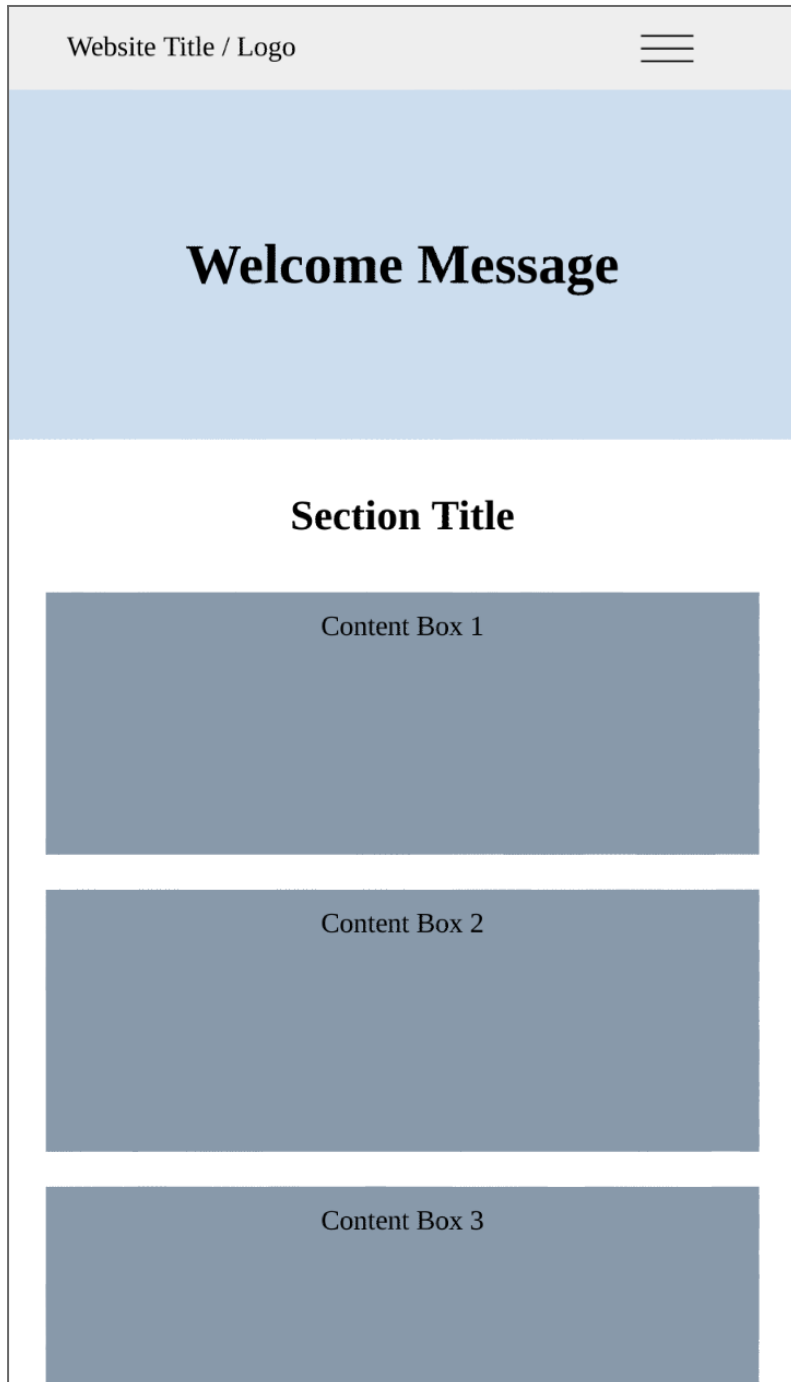


Batch #19 / Front-End Class
Remote Learning Assignment - Week 1

Request 4: Layout when screen width < 500px

Key Point:

1. Content Boxes should change from 2-columns to 1-column layout.



Batch #19 / Front-End Class
Remote Learning Assignment - Week 1

Assignment 3: Google Developers Page (Advanced Optional)

Imitating a web page in the real world is a good way to improve your skills. Your work is to create a web page, looking like [Google Developers](#), as possible as you can!

Reminders:

1. Ensure you can handle assignment 2, before you get stuck in this one.
2. Before you start coding, look and play the target page carefully, especially on the layout changes among different screen resolutions.
3. If you can, take care of all the details: sizes, spaces, colors, dimensions, etc. That's what you can really stand out from others.