


group1-group2

Confidence intervals

Parameter Value

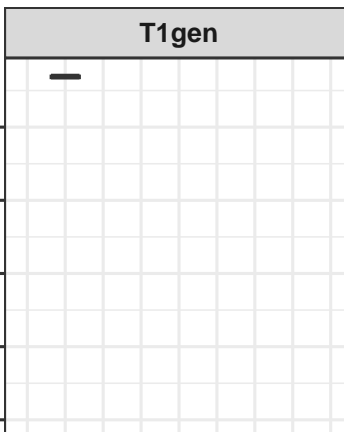
nref

3.00e+04
2.75e+04
2.50e+04
2.25e+04



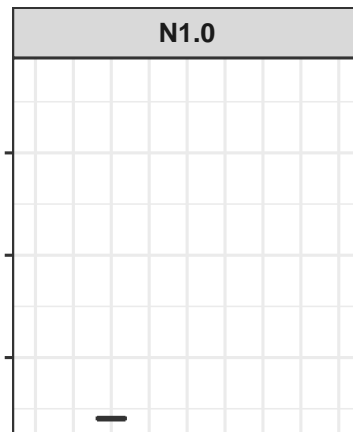
T1gen

8.0e+04
7.5e+04
7.0e+04
6.5e+04
6.0e+04




N1.0

5e+04
4e+04
3e+04



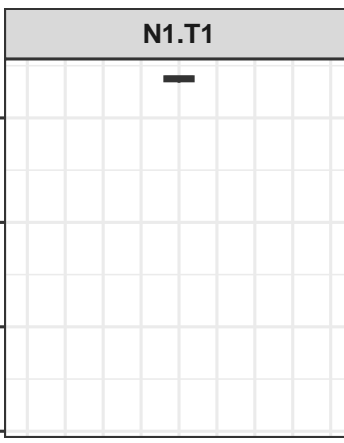
N2.0

7.5e+06
5.0e+06
2.5e+06
0



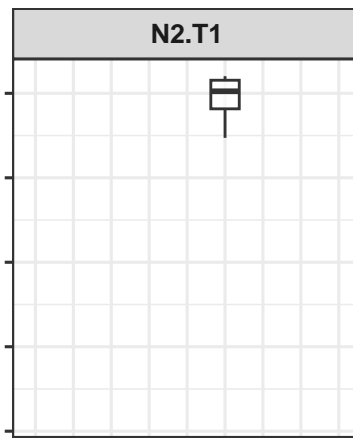
N1.T1

5.4e+05
5.2e+05
5.0e+05
4.8e+05




N2.T1

5.22e+05
5.20e+05
5.18e+05
5.16e+05
5.14e+05




Me12.T1

20
15
10
5



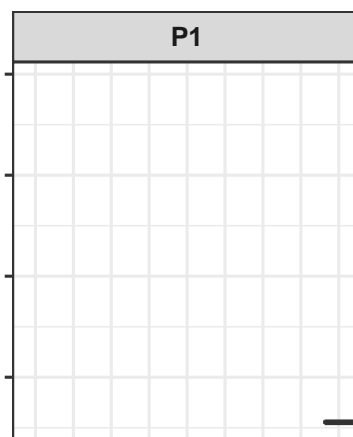
Me21.T1

7.8
7.5
7.2
6.9
6.6



P1

0.5
0.4
0.3
0.2



Parameter