

wek col	previos week revenue	current week revenue	wew revenue
52	1070439	933134	-12.8%
51	1026549	1070439	4.3%
50	980152	1026549	4.7%
49	1008777	980152	-2.8%
48	1047120	1008777	-3.7%
47	1055515	1015122	-3.8%



Credit Card Transaction Report

Revenue

55M

Transaction Amount


45M

Total Interest

8M

Transaction Count

656K



Week_Start_Date

All

F

M

Silver

Blue

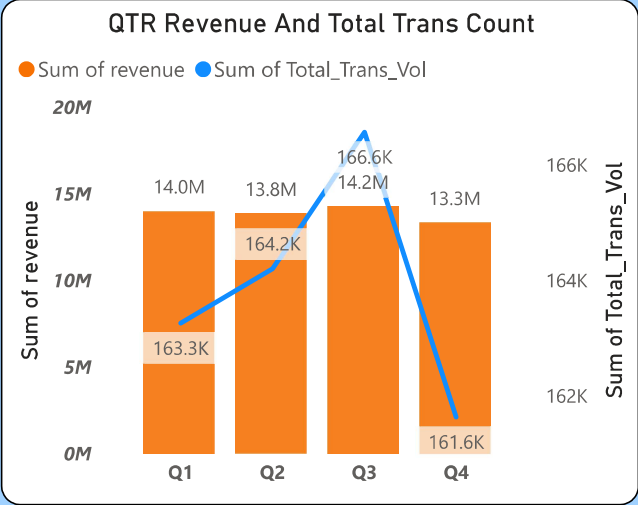
Gold

Platinum

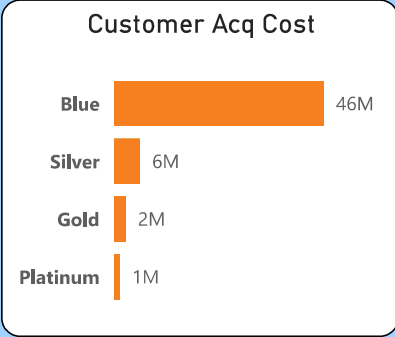
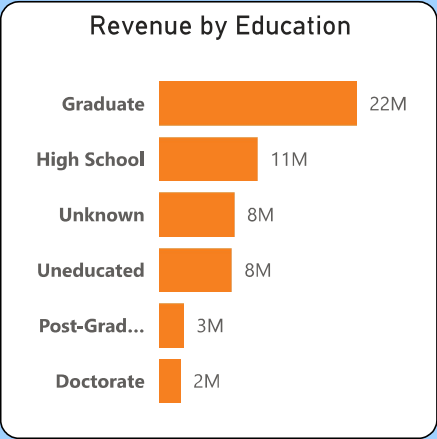
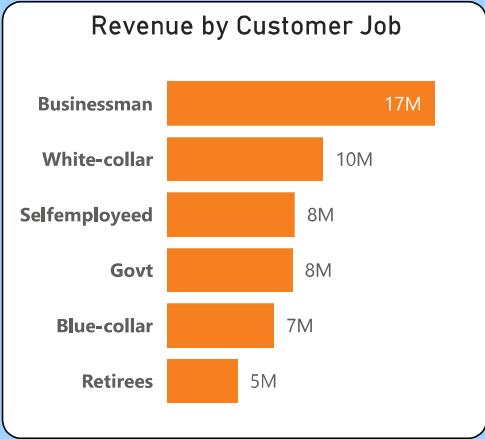
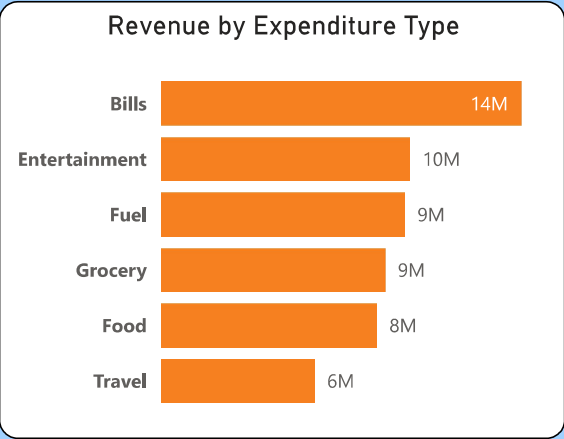
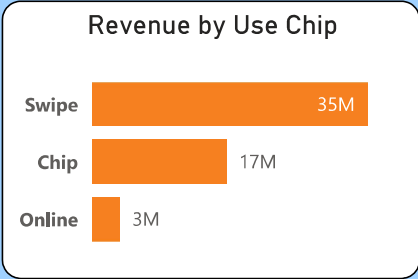
med

min

max



Card_Category	Sum of revenue	Sum of Total_Trans_Amt	Sum of Interest_Earned
Blue	46139398	36957875	6495888
Gold	2454072	2024078	373784
Platinum	1135608	953314	161629
Silver	5586332	4586746	812081
Total	55315410	44522013	7843382



Credit Card Customer Report

Revenue

55M

Income

576M

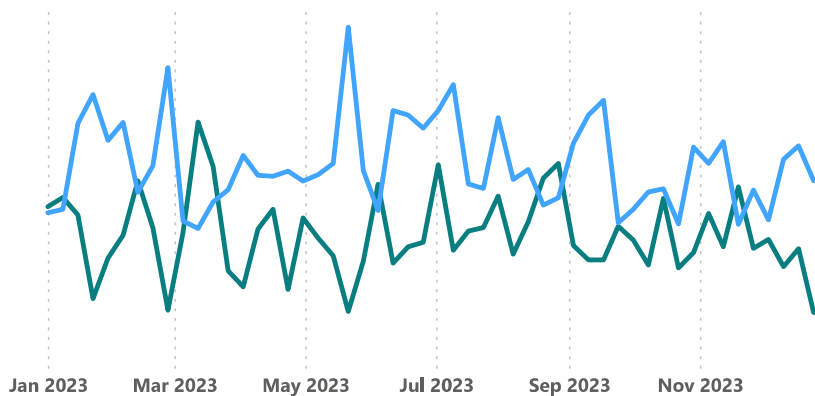
Total Interest

8M

CSS

3.19

Revenue by Week



Q4

Q3

Q2

Q1

Week_Start_Date

All

Silver

Blue

Gold

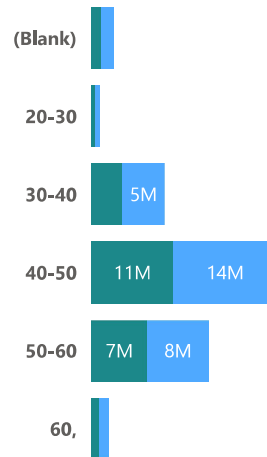
Platinum

Swipe

Online

Chip

Revenue by Age Group



M

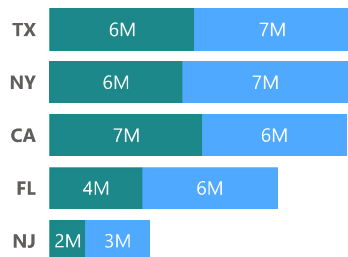
F

30M

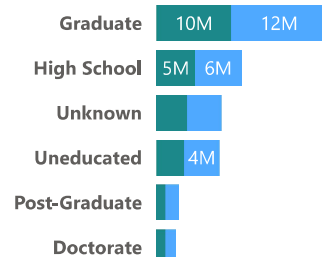
25M

Customer_Job	Sum of Income	Sum of Interest_Earned	Sum of revenue
Blue-collar	72262158	952801	6904279
Businessman	186959919	2539390	17387832
Govt	88773989	1160016	8111701
Retirees	48675030	630359	4535184
Selfemployed	75313288	1119742	8261758
White-collar	103930055	1441074	10114656
Total	575914439	7843382	55315410

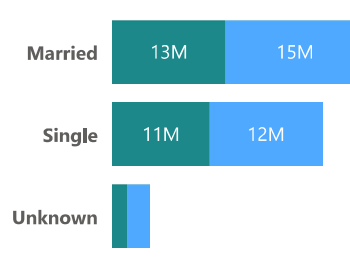
Top 5 States



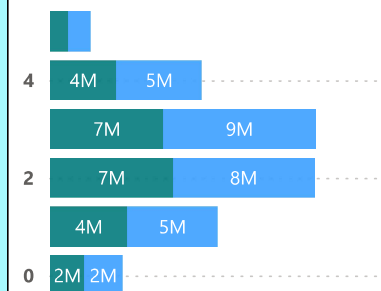
Revenue by Education



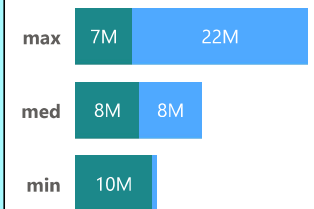
Revenue by Marital Status



Revenue by Dependent Count



Revenue by Income Group



wek col	previos week revenue	current week revenue	wew revenue
52	1070439	933134	-12.8%
51	1026549	1070439	4.3%
50	980152	1026549	4.7%
49	1008777	980152	-2.8%
48	1047120	1008777	-3.7%



Credit Card Transaction Report

Revenue

55M

Transaction Amount


45M

Total Interest

8M

Transaction Count

656K



Week_Start_Date

All

F

M

Silver

Blue

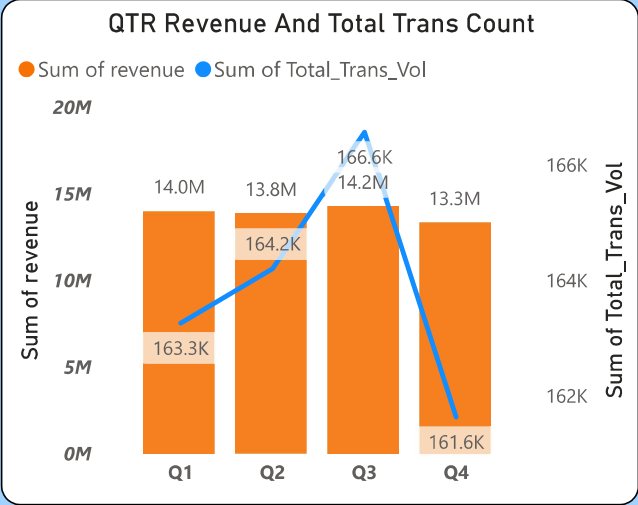
Gold

Platinum

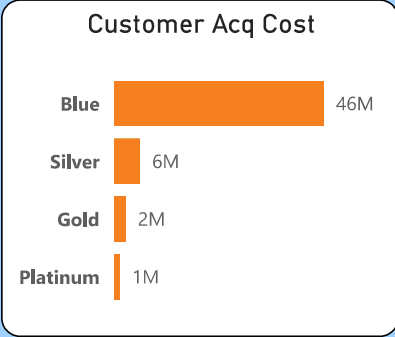
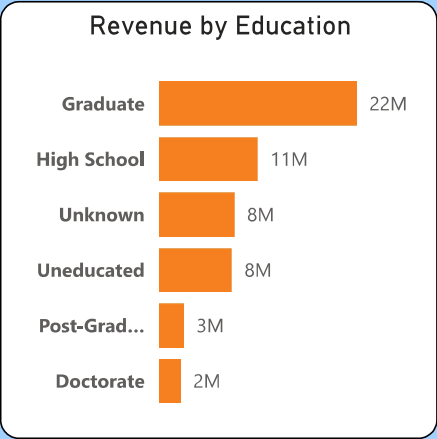
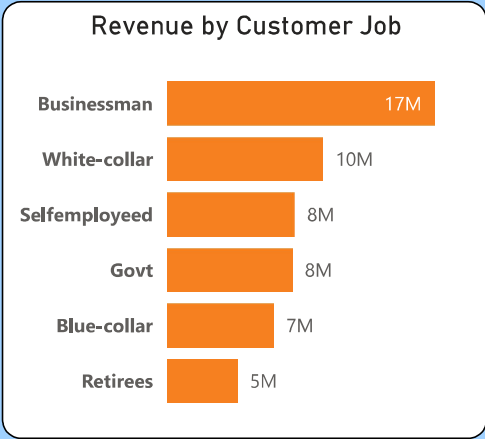
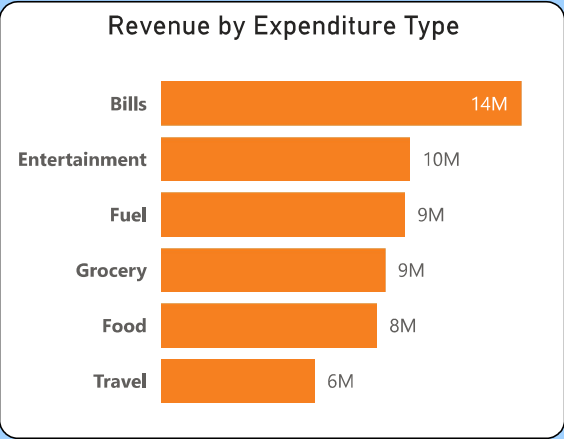
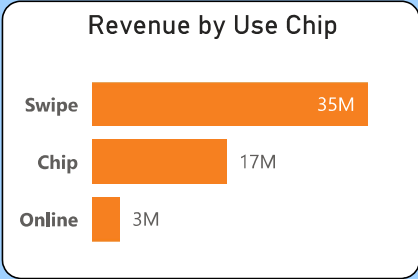
med

min

max



Card_Category	Sum of revenue	Sum of Total_Trans_Amt	Sum of Interest_Earned
Blue	46139398	36957875	6495888
Gold	2454072	2024078	373784
Platinum	1135608	953314	161629
Silver	5586332	4586746	812081
Total	55315410	44522013	7843382



Credit Card Customer Report

Revenue

55M

Income

576M

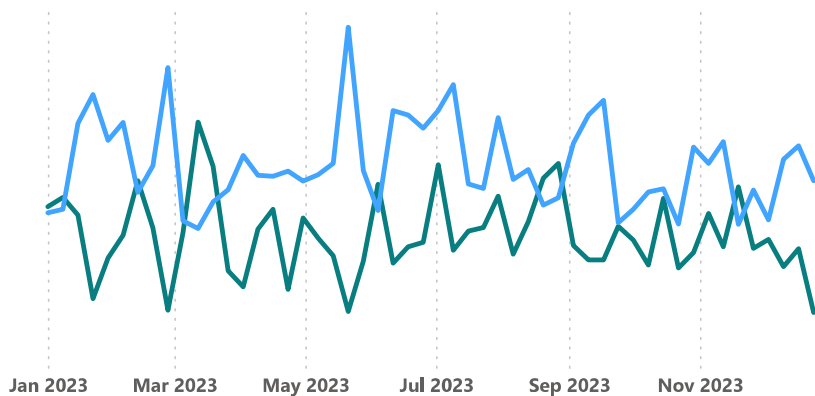
Total Interest

8M

CSS

3.19

Revenue by Week



Q4

Q3

Q2

Q1

Week_Start_Date

All

Silver

Blue

Gold

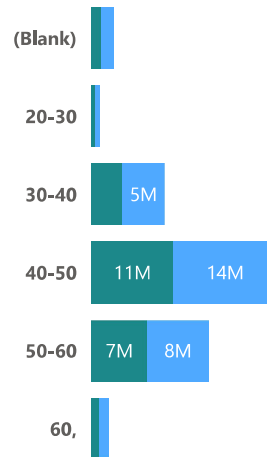
Platinum

Swipe

Online

Chip

Revenue by Age Group



M

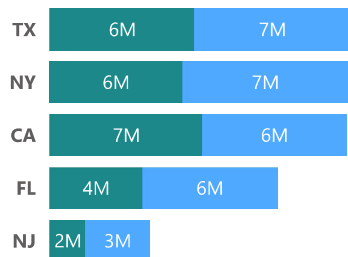
F

30M

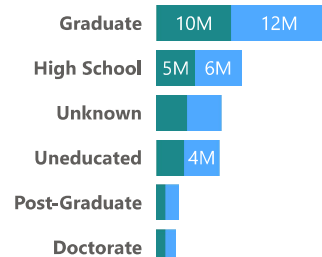
25M

Customer_Job	Sum of Income	Sum of Interest_Earned	Sum of revenue
Blue-collar	72262158	952801	6904279
Businessman	186959919	2539390	17387832
Govt	88773989	1160016	8111701
Retirees	48675030	630359	4535184
Selfemployed	75313288	1119742	8261758
White-collar	103930055	1441074	10114656
Total	575914439	7843382	55315410

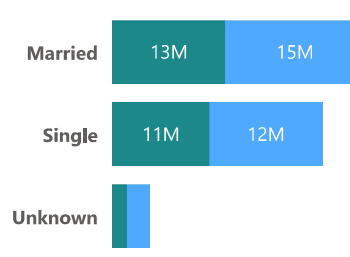
Top 5 States



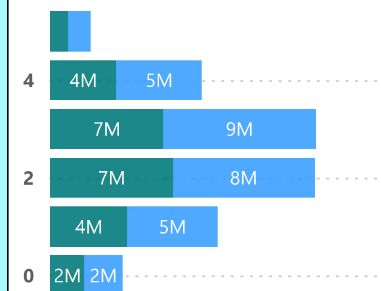
Revenue by Education



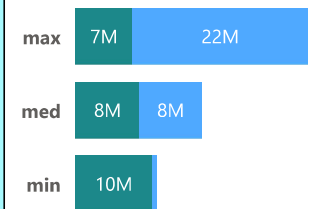
Revenue by Marital Status



Revenue by Dependent Count



Revenue by Income Group



wek col	previos week revenue	current week revenue	wew revenue
52	1070439	933134	-12.8%
51	1026549	1070439	4.3%
50	980152	1026549	4.7%
49	1008777	980152	-2.8%
48	1047120	1008777	-3.7%
47	1055515	1015122	-3.8%



Credit Card Transaction Report

Revenue

55M

Transaction Amount


45M

Total Interest

8M

Transaction Count

656K



Week_Start_Date

All

F

M

Silver

Blue

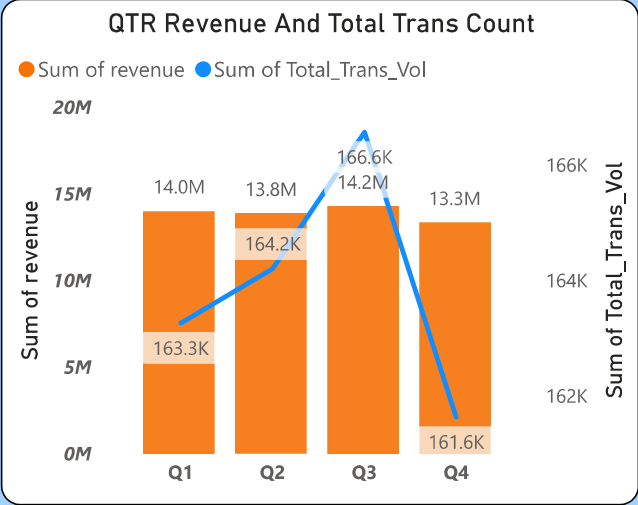
Gold

Platinum

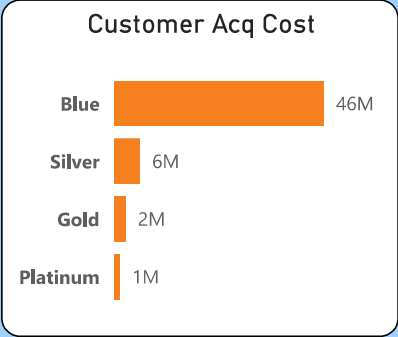
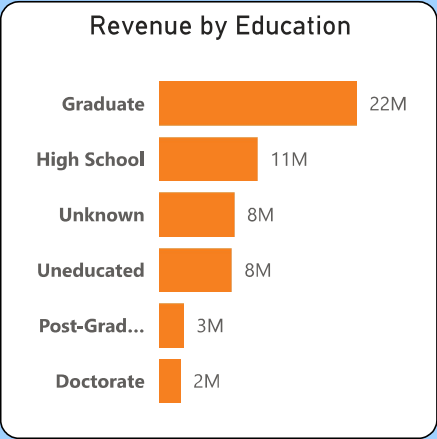
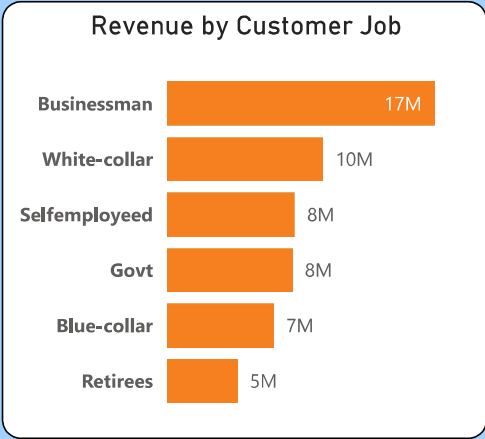
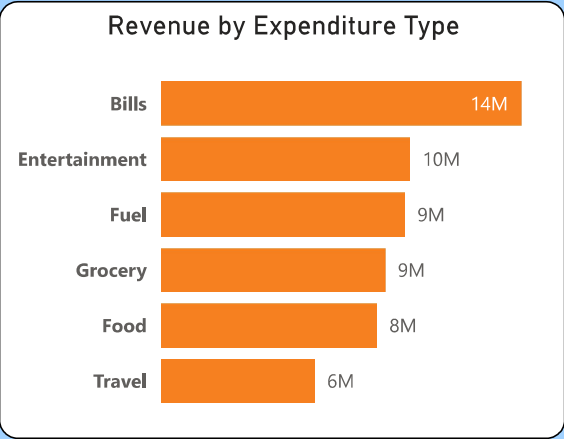
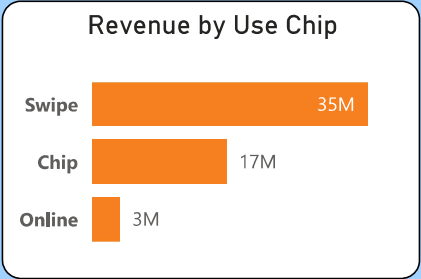
med

min

max



Card_Category	Sum of revenue	Sum of Total_Trans_Amt	Sum of Interest_Earned
Blue	46139398	36957875	6495888
Gold	2454072	2024078	373784
Platinum	1135608	953314	161629
Silver	5586332	4586746	812081
Total	55315410	44522013	7843382



Credit Card Customer Report

Revenue

55M

Income

576M

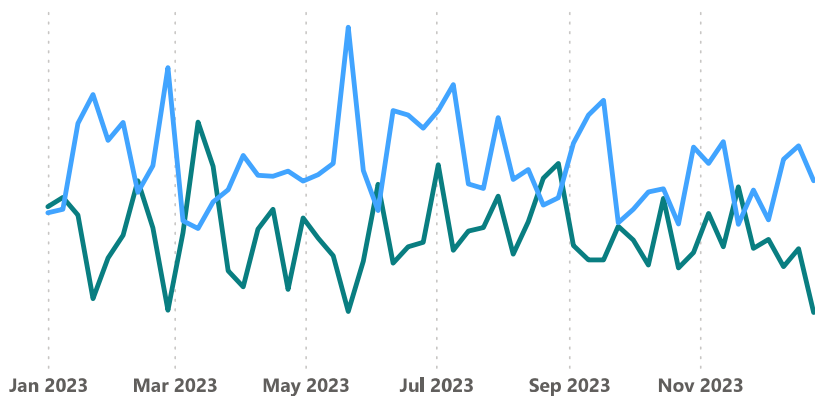
Total Interest

8M

CSS

3.19

Revenue by Week



Q4

Q3

Q2

Q1

Week_Start_Date

All

Silver

Blue

Gold

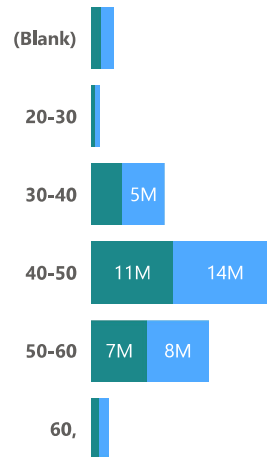
Platinum

Swipe

Online

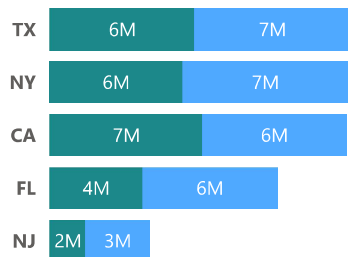
Chip

Revenue by Age Group

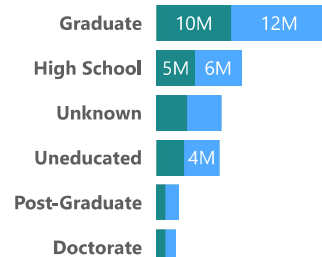


Customer_Job	Sum of Income	Sum of Interest_Earned	Sum of revenue
Blue-collar	72262158	952801	6904279
Businessman	186959919	2539390	17387832
Govt	88773989	1160016	8111701
Retirees	48675030	630359	4535184
Selfemployed	75313288	1119742	8261758
White-collar	103930055	1441074	10114656
Total	575914439	7843382	55315410

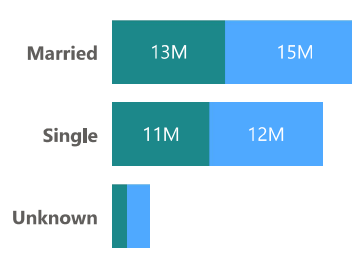
Top 5 States



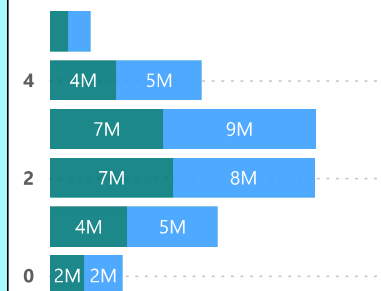
Revenue by Education



Revenue by Marital Status



Revenue by Dependent Count



Revenue by Income Group

