

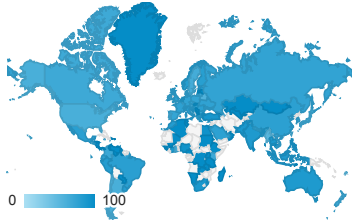
Google_MerchandiseStore_Analysis_Ketaki

2 Sep 2018 - 8 Sep 2018

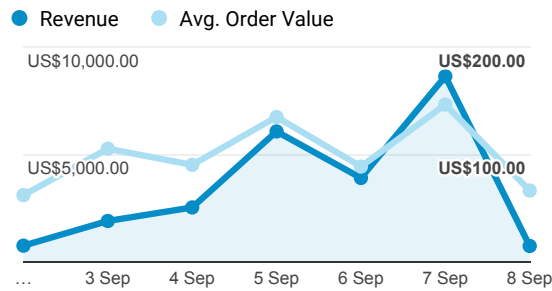
Some data in this report may have been removed when a threshold was applied. [Learn more](#)

All Users
100.00% Sessions

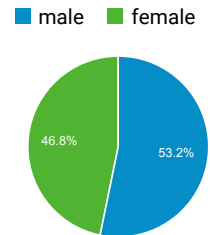
% New Sessions



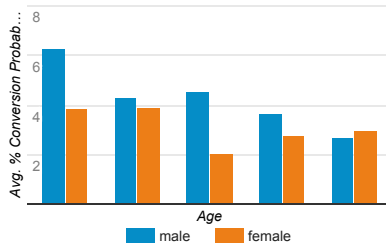
Revenue and Avg. Order Value



Avg User Duration by Gender



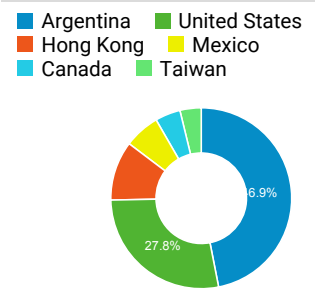
Avg. % Conversion Probability by Age



Bounce Rate by Age

Age	Bounce Rate
55-64	50.51%
65+	50.44%
18-24	45.85%
45-54	41.39%
25-34	40.64%
35-44	38.49%

Conv Rate Per User by Country

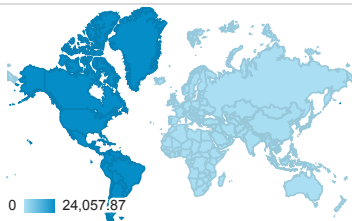


Avg. Price

US\$7.30

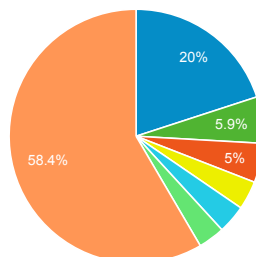
Avg for View: US\$7.30 (0.00%)

Local Revenue



Product Revenue by Product

Google Metallic Notebook Set
Google Clear Pen 4-Pack
Google Large Tote Canvas
Google Rucksack
Google Phone Stand Bamboo
YouTube Flex Journal Black
Other



% Exit by Campaign

