

**A Test Report**

**For**


**WE.US.THEM**

**Submitted By**

**Kevalkumar Goti**

**Examined by**

**Devano Brown**



## Address Book

### Usage Guide:

#### Add Contact:

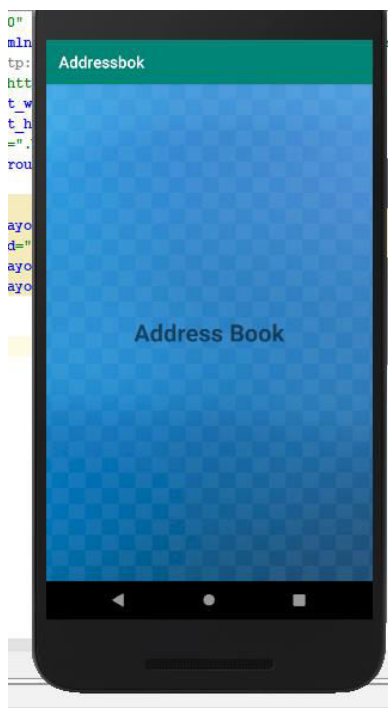
- Open the app and click on add contact button
- Select one option from list
- Enter valid details and click on add button
- For view contact go back twice from your phone and you will see the View Contact button

#### View Contact:

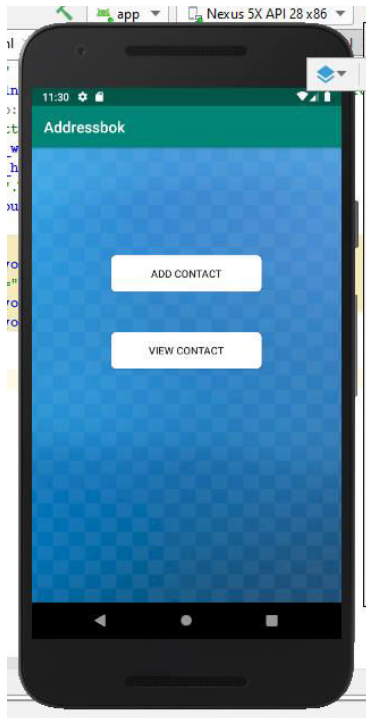
- Open app and click on view contact button
- Select from list to view contacts
- Go back and see other contacts from the list

### Screenshots:

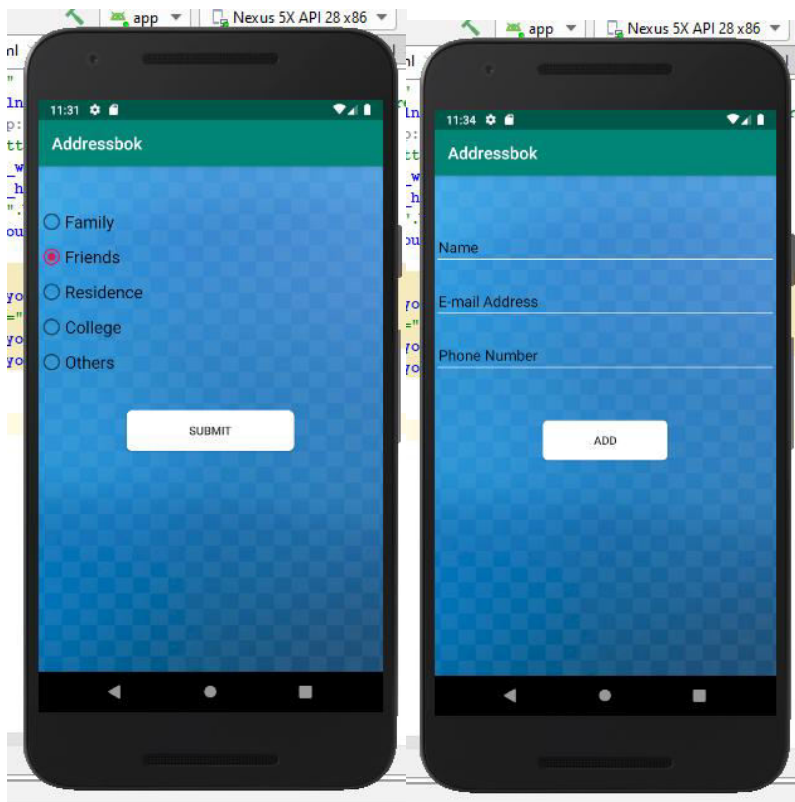
#### Splash screen:



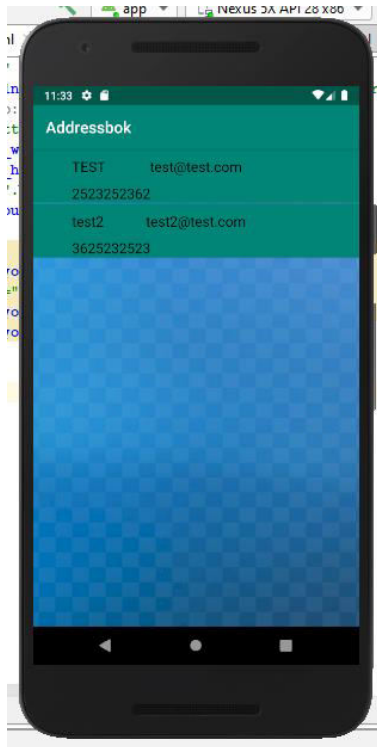
## Main screen



## Add Contact In Friends



## View Contact Navigate Through Friends



## References:

- Image: <https://avante.biz/wp-content/uploads/Blue-Wallpapers/Blue-Wallpapers-007.html>
- Logo: [https://www.google.com/search?q=we+us+them&source=lnms&tbm=isch&sa=X&ved=2ahUKewiYocKc-YjpAhVLqJ4KHU1kD5MQ\\_AUoAnoECAsQBA&biw=1366&bih=608#imgsrc=KkNZYhj1spjYTM](https://www.google.com/search?q=we+us+them&source=lnms&tbm=isch&sa=X&ved=2ahUKewiYocKc-YjpAhVLqJ4KHU1kD5MQ_AUoAnoECAsQBA&biw=1366&bih=608#imgsrc=KkNZYhj1spjYTM)