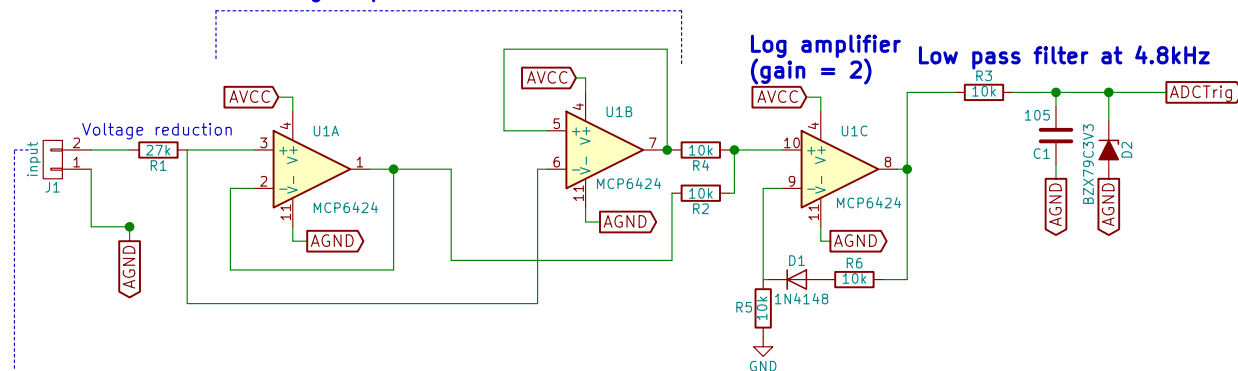
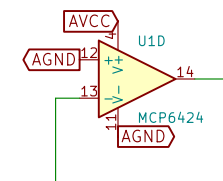


Signal positive rectification

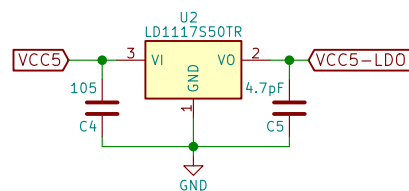


Unused opamp channel

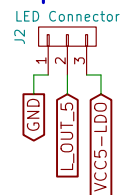


Input from 3 possible situations:
 1) Piezo trigger alone
 2) Electronic drum piezo mic out TRS
 3) Piezo splitted for this input and input of a drum module such as the Roland TD-12.

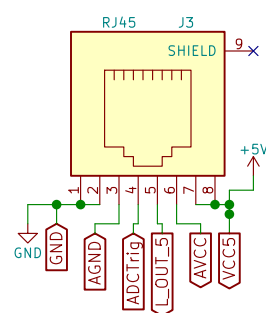
Voltage regulator for LEDS (optionnal, bypass 3 and 2 pins with a jumper)



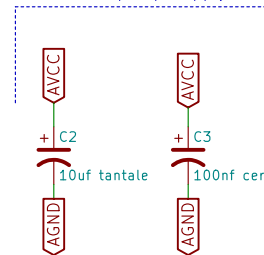
LED Strip connection



Main Module interface



Close to opamp supply



Litioo

Sheet: /
 File: ec-dlm-tr04.sch

Title: LITDLM-TR05

Size: USLetter Date: 2019-02-18
 KiCad E.D.A. kicad 4.0.6

Rev: 8
 Id: 1/1