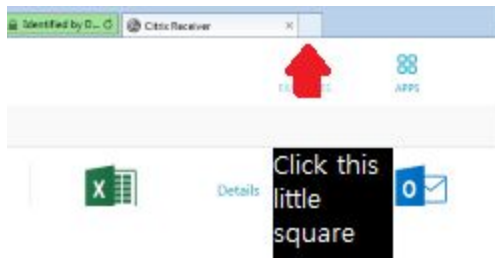


- How to open up the Compact Note Generator -

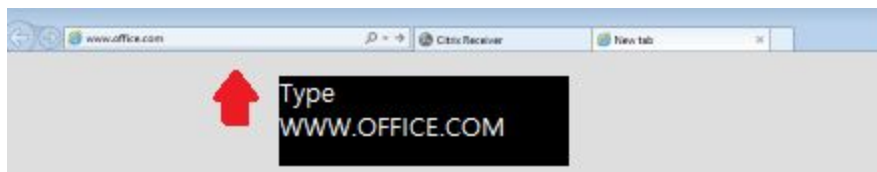
There are **two ways** to open up the Compact Note Generator:

Opening via Internet Explorer Browser (Instruction below)

- 1) Go to Citrix and open New Tab by clicking on the little square at the top.



- 2) Type www.office.com in the address bar and log in.



Opening via CVSHEALTH email (Instruction below)

- Forward email with file attachment to your CVSHEALTH email.

- Pros and Cons of each method -

Opening via Internet Explorer Browser

Pros: More stability


Cons: 'Auto Format Email' and 'Open Triage Forms' functions not available.

Opening via CVSHEALTH email

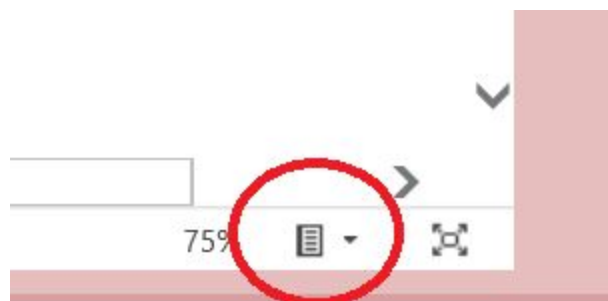
Pros: 'Auto Format Email' and 'Open Triage Forms' functions available.

Cons: Less stability (Few people experienced occasional crash)

- How to open External Triage Form -



- 1) Click above icon at the bottom left of Compact Note Generator
- 2) You may have to log in using your Continuum email once.



- 3) Click above icon and click 'Download a Copay'.

- Quick Reference Guide -



Information



Welcome Call Template Only



Emails



Triage Forms

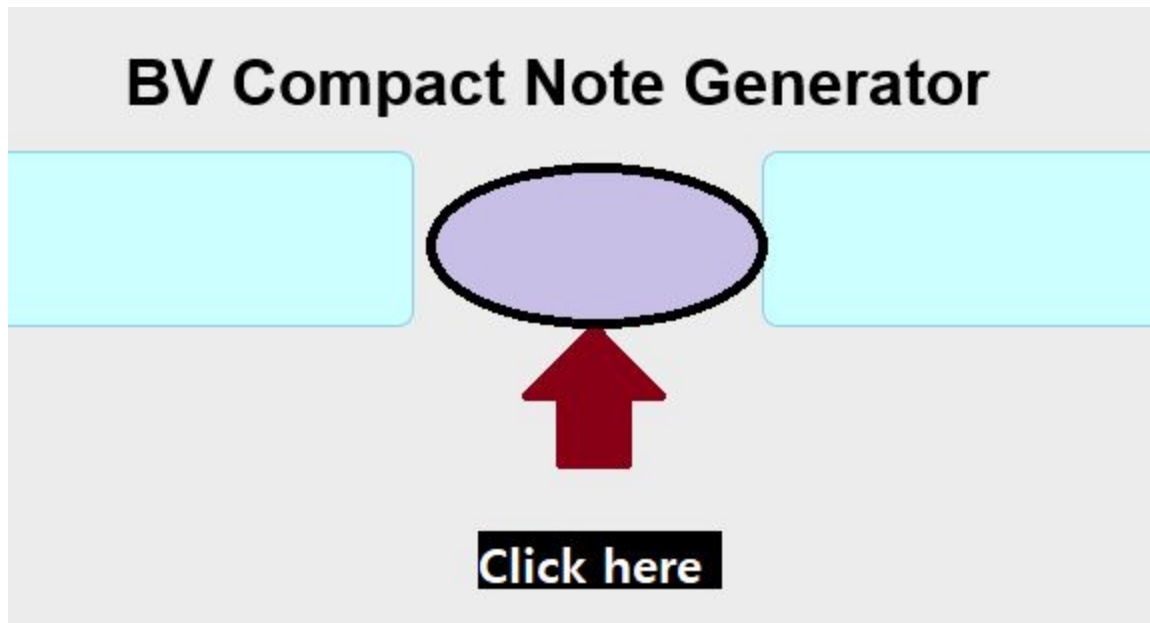


Shortcut Key List



Template Guide

- Trigger Dark Mode -



<more content on next page>

- Updated Info -



1) Click on the information icon.



2) Click on my name.
