

LDC History Table

2,144

Number of Ordinance Entries

1,399

Number of Amendments

238

Number of Additions

411

Number of Repeals

221

Number of Retitling

General Table

LDC ADU

Ordinance ID	Child Ordinance ID	Section Number	Type of Change	Article Name	Division Name	Section Name	Ordinance Category	City Introduction Date	City Date of Final Passage	City Effective Date	Coastal Certified Date
O-20897		11.1.0207	Amending	General Rules and Authority	Authorities and Advisory Boards	Board of Building Appeals and Advisors	Single Issue	12/5/2017	1/18/2018	2/17/2018	
O-20481		11.2.0102	Amending	Required Steps in Processing	Applications	Application Process	Comprehensive	4/7/2015	5/5/2015	6/4/2015	10/13/2016
O-20481		11.2.0301	Amending	Required Steps in Processing	Notice	Types of Notices	Comprehensive	4/7/2015	5/5/2015	6/4/2015	10/13/2016
O-20634		11.2.0301	Amending	Required Steps in Processing	Notice	Types of Notices	Comprehensive	3/14/2016	4/5/2016	5/5/2016	6/7/2017
O-20634		11.2.0302	Amending	Required Steps in Processing	Notice	Notice by Mail	Comprehensive	3/14/2016	4/5/2016	5/5/2016	6/7/2017
O-21618		11.2.0302	Amending	Required Steps in Processing	Notice	Notice by Mail	Comprehensive	2/14/2023	3/7/2023	5/6/2023	
O-21618		11.2.0303	Amending	Required Steps in Processing	Notice	Published Notice	Comprehensive	2/14/2023	3/7/2023	5/6/2023	
O-21416		11.2.0304	Amending	Required Steps in Processing	Notice	Posted Notice	Comprehensive	12/13/2021	1/27/2022	2/26/2022	
O-21618		11.2.0304	Amending	Required Steps in Processing	Notice	Posted Notice	Comprehensive	2/14/2023	3/7/2023	5/6/2023	
O-20481		11.2.0309	Amending	Required Steps in Processing	Notice	Failure to Receive Notice	Comprehensive	4/7/2015	5/5/2015	6/4/2015	10/13/2016

Regulatory: Comprehensive, Single Issue, Initiative, and Community Plan Table

144

Number of Ordinances

29

Number of Ordinances with Time Waiver

18

Number of Ordinances With Recommendations

82

Number of Ordinances Certified

35

Number of Ordinances where Coastal Is Not Required

General Table

Outstanding Coastal

ADU Ordinance

ADU Outstanding Coastal

Ordinance ID	Child Ordinance	Ordinance Name	Coastal Status	Ordinance Category	City Introduction Date	City Date of Final Passage	City Effective Date	Coastal Filing Date	Coastal Certified Effective Date	Coastal Time Waiver Req.	Coastal Rec.	Coastal Mod.	City Calendar Days	Planning Department Calendar Days	Coastal Calendar Days
O-20410		Ocean Beach Community Plan Update	Certified	Community Plan and Planned District Ordinance	7/29/2014	10/2/2014	11/1/2014	3/27/2015	1/14/2016	6/10/2015	8/13/2015	11/9/2015	95	146	293
O-20410 (2)	R-310057	Coastal's Recommendation for Ocean Beach Community Plan Update	Certified	Community Plan and Planned District Ordinance	11/9/2015	11/13/2015	1/14/2016		1/14/2016				4	0	62
O-20466		Carmel Valley Planned District Ordinance - One Paseo Project	Does Not Apply	Community Plan and Planned District Ordinance	2/23/2015	3/9/2015	4/8/2015						44	0	0
O-20481		9th Update to the LDC	Certified	Comprehensive	4/7/2015	5/5/2015	6/4/2015	6/26/2015	10/13/2016	8/13/2015	1/14/2016	7/19/2016	58	22	475
O-20481	O-20672	Coastal's	Certified	Comprehensive	6/20/2016	7/19/2016	10/13/2016		10/13/2016				29	0	86
Total															

LDC History Tree Map

2,144

Number of Ordinance Entries

1,399

Number of Amendments

238

Number of Additions

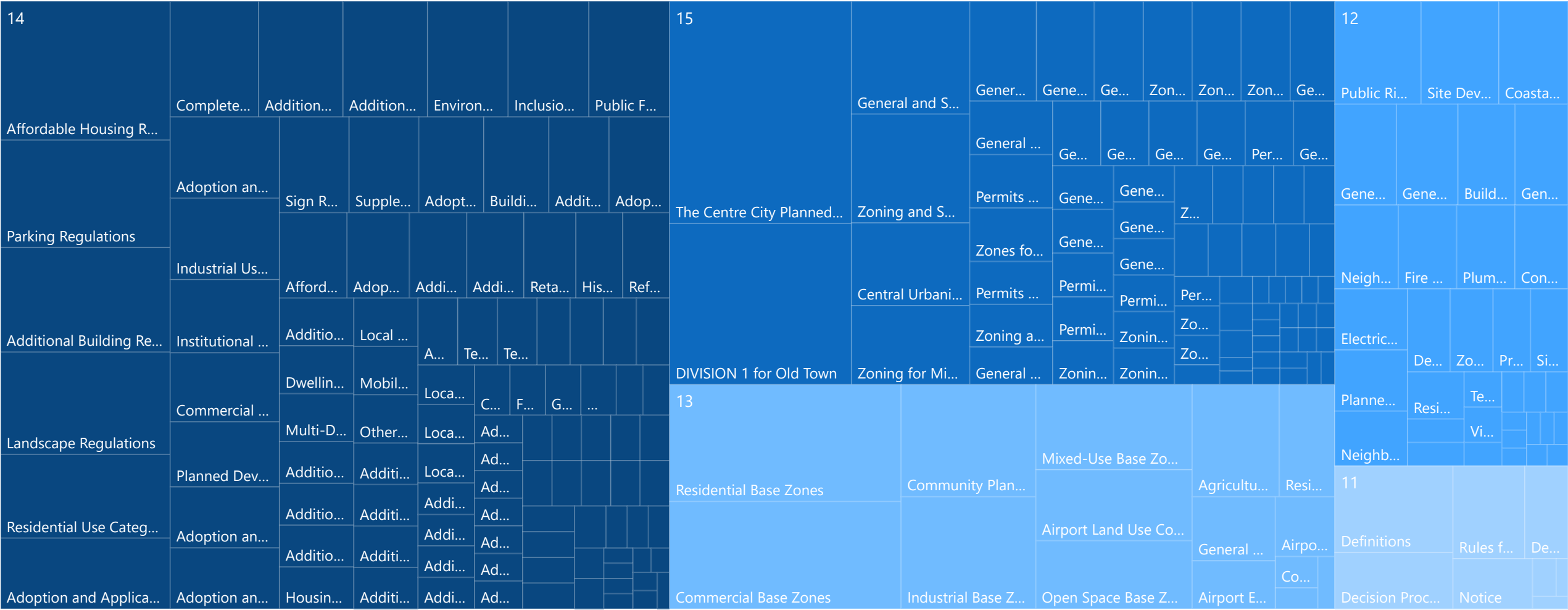
411

Number of Repeals

221

Number of Retitling

Tree Map of Section Changes to the LDC History Table



LDC History Timeline

144

Number of Ordinances

65.67

Average City Calendar Days

119.35

Average Coastal Calendar Days

145.76

Average Planning Calendar Days

337.17

Average Total Calendar Days

- General Timeline
- Outstanding Coastal
- ADU Timeline
- ADU Outstanding

Timeline of Ordinance History and Duration



Certified Ordinance Duration Over Time

82

Number of Ordinances

64.85

Average City Calendar Days

200.17

Average Coastal Calendar Days

72.34

Average Planning Calendar Days

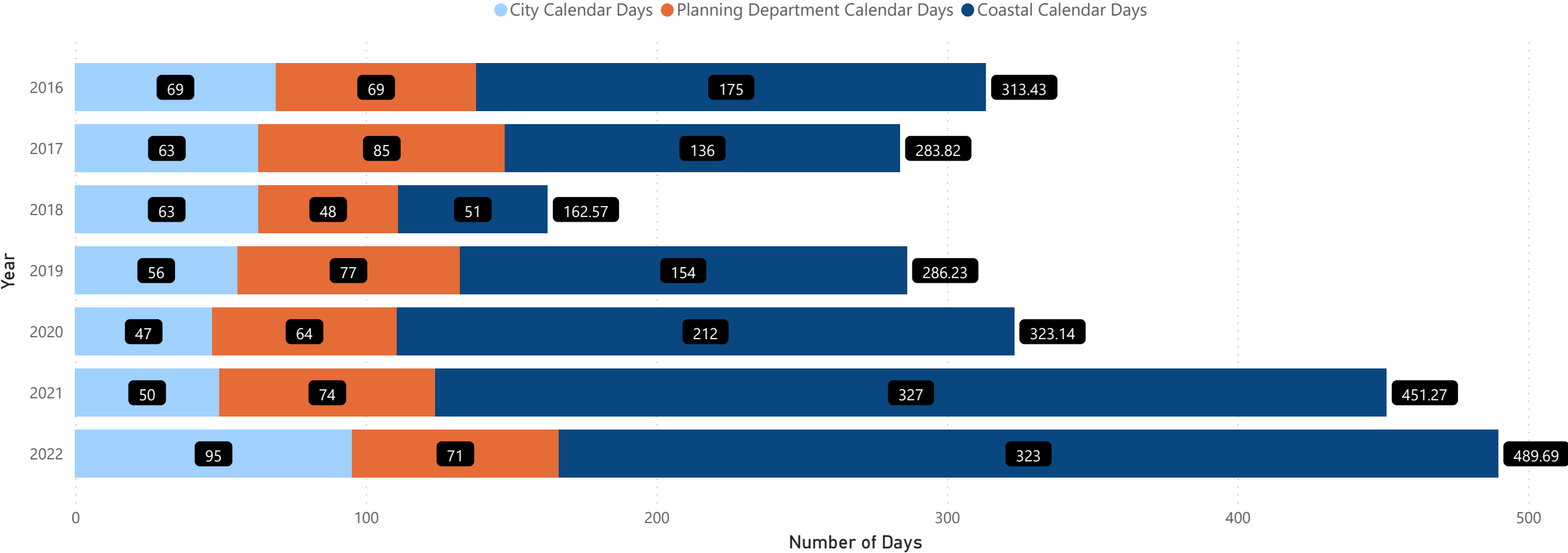
337.37

Average Total Calendar Days

Certified

ADU Certified

Average Ordinance Duration Until Coastal Certification for Certified Ordinances Based on Certification Year



Introduced Ordinance Duration Over Time

144

Number of Ordinances

65.67

Average City Calendar Days

119.35

Average Coastal Calendar Days

145.76

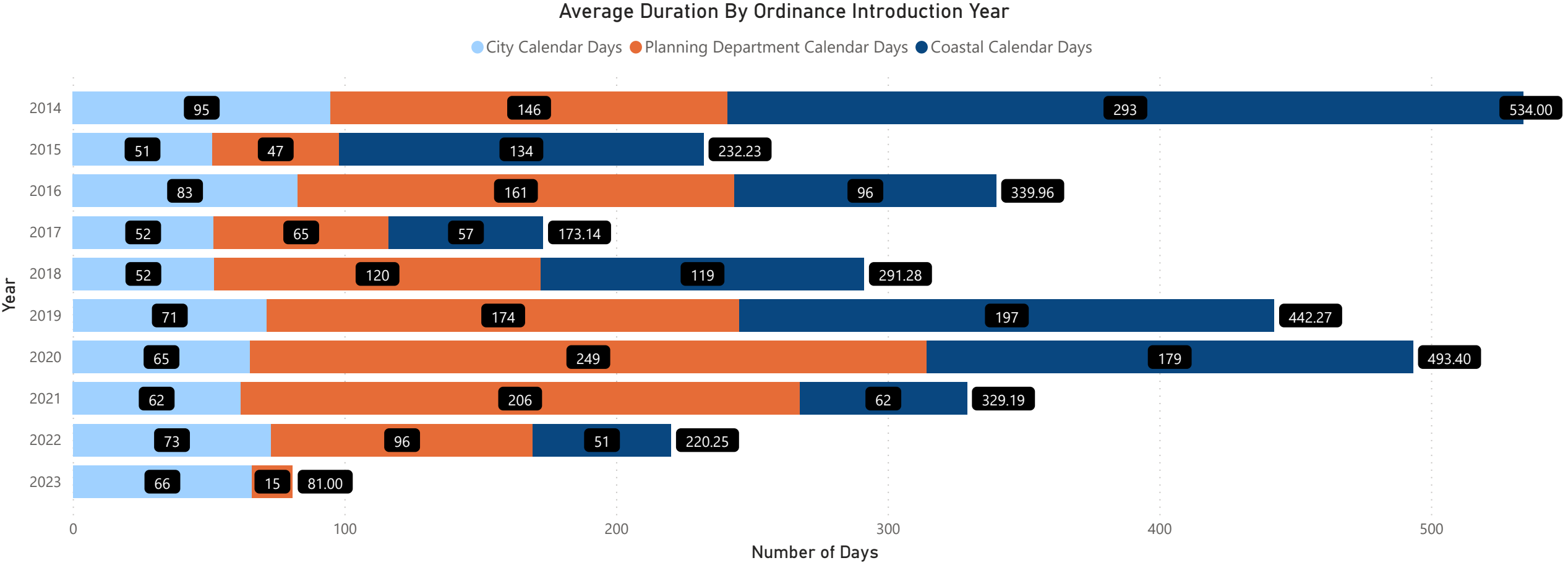
Average Planning Calendar Days

330.78

Average Total Calendar Days

Passed

Passed ADU



Ordinance Duration for Certified Ordinances By Category

82

Number of Ordinances

64.85

Average City Calendar Days

200.17

Average Coastal Calendar Days

72.34

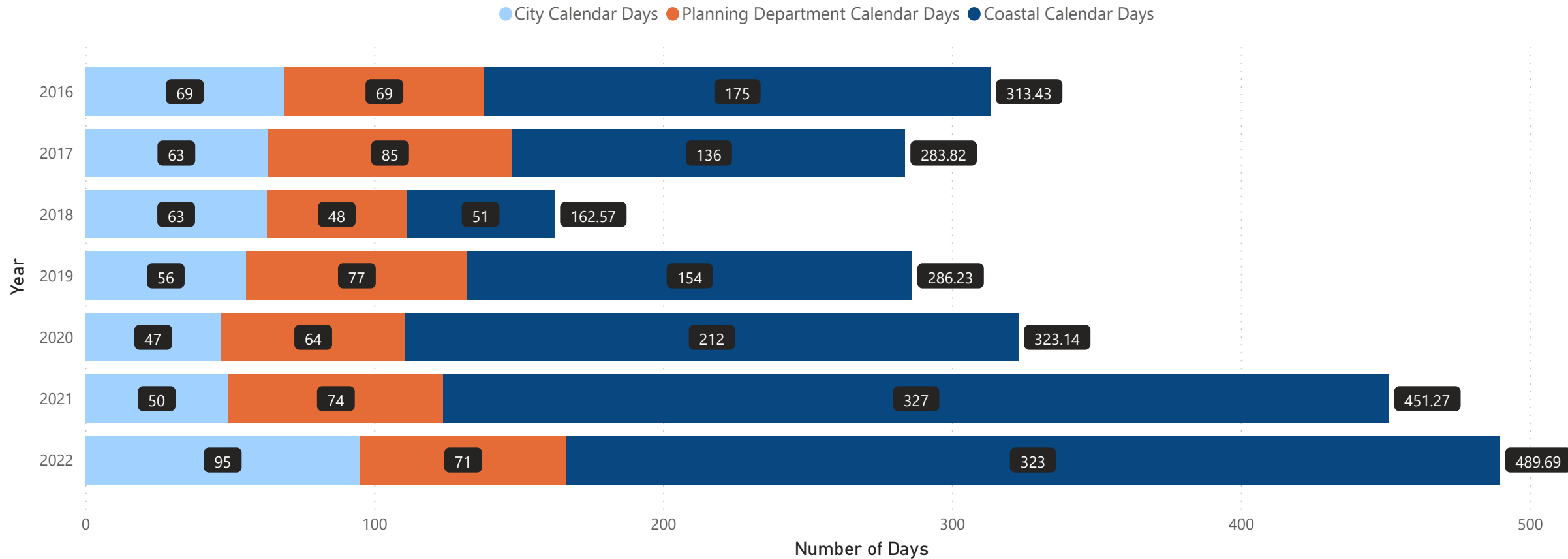
Average Planning Calendar Days

337.37

Average Total Calendar Days

- General Average
- Comprehensive
- Single Issue
- Initiative
- Community Plan
- ADU
- Non ADU

Average Ordinance Duration By Certification Year



Ordinance Duration for Ordinances that do not require Coastal Certification

35

Number of Ordinances

63.76

Average City Calendar Days

0.00

Average Coastal Calendar Days

0.00

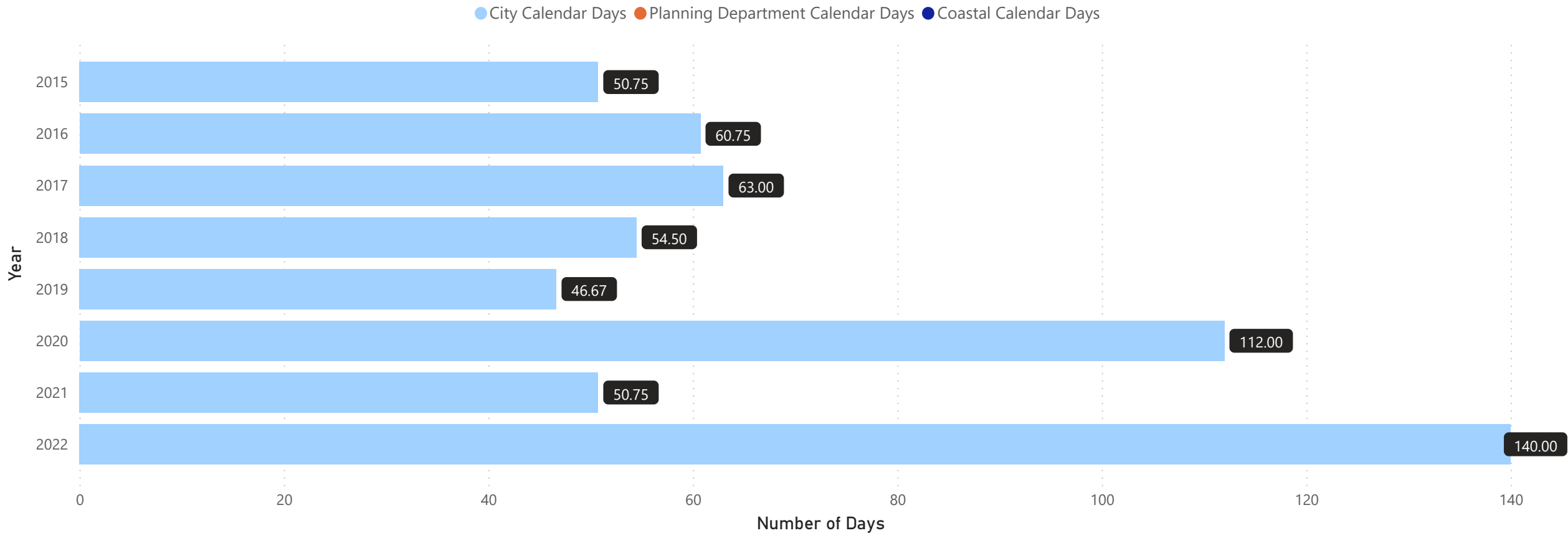
Average Planning Calendar Days

63.76

Average Total Calendar Days

- General Average
- Comprehensive
- Single Issue
- Initiative
- Community Plan
- Non ADU

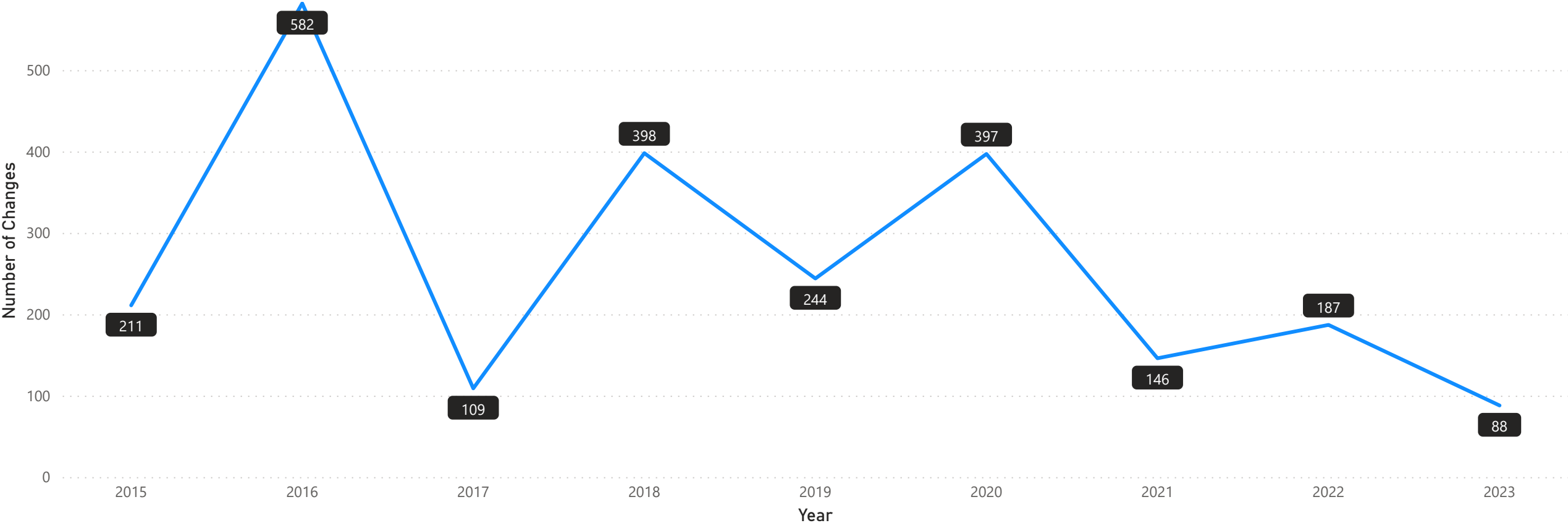
Average Ordinance Duration By Certification Year



LDC Section Changes Over Time

2,144		1,399		238		411		221		
Number of Ordinance Entries		Number of Amendments		Number of Additions		Number of Repeals		Number of Retitling		
General										
	ADU		Comprehensive		Single Issue		Initiative		Community Plan and PDO	

Number of LDC Section Changes Passed over time



Heat Map of LDC History Changes

2,144

Number of Ordinance Entries

1,399

Number of Amendments

238

Number of Additions

411

Number of Repeals

221

Number of Retitling

- General
- Outstanding
- Addition
- Amendment
- Renumbering
- Repeals
- Deletion
- Readoption
- Retitling

Heat Map of LDC History Changes

Chapter	2015	2016	2017	2018	2019	2020	2021	2022	2023	Total
+ 11: Land Development Procedures	12	8	10	5	8	13	7	5	7	75
+ 12: Land Development Reviews	42	44	21	48	16	44	9	11	9	244
+ 13: Zones	49	29	27	39	36	60	56	23	17	336
+ 14: General Regulations	43	223	29	204	76	193	37	74	36	915
+ 15: Planned Districts	52	181	13	71	108	32	34	64	19	574
Total	198	485	100	367	244	342	143	177	88	2144

Timeline of Ordinance History and Duration

