

Professors Who Signal a Fixed Mindset About Ability Undermine Women's Performance in STEM

Social Psychological and
Personality Science

1-11

© The Author(s) 2021

Article reuse guidelines:

sagepub.com/journals-permissions

DOI: 10.1177/19485506211030398

journals.sagepub.com/home/spp



Elizabeth A. Canning¹ , Elise Ozier², Heidi E. Williams²,
Rashed AlRasheed³, and Mary C. Murphy²

Abstract

Two studies investigate how science, technology, engineering, and math (STEM) professors' fixed mindsets—the belief that intelligence is fixed and unchangeable—**may induce stereotype threat and undermine women's performance**. In an experiment ($N = 217$), we manipulated professors' mindset beliefs (fixed vs. growth) **within a course syllabus**. While both men and women perceived the fixed mindset professor to endorse more gender stereotypes and anticipated feeling less belonging in the course, **women reported these effects more than men**. However, only for women did this threat undermine performance. In a 2-year longitudinal field study (884 students enrolled in 46 STEM courses), students who perceived their professor to endorse a fixed (vs. growth) mindset thought the professor would endorse more gender stereotypes and experienced less belonging in those courses. However, only women's grades in those courses suffered as a result. Together, these studies demonstrate that professors' fixed mindset beliefs may trigger stereotype threat among women in STEM courses.

Keywords

lay theories, mindset, women in STEM, stereotype threat

Women make up almost half of the national workforce, yet they account for only 28% of science, technology, engineering, and math (STEM) workers in the United States (National Science Board, 2018). Although women now outperform men in their non-STEM classes, women receive a larger “grade penalty” in their STEM courses compared to men (Koester et al., 2016; Matz et al., 2017). That is, the difference between STEM and non-STEM grades is smaller for men than women, suggesting that women's performance in STEM is undermined relative to their potential. While there are many reasons for the lower performance of women in STEM, the cues hypothesis suggests that threatening situational cues convey whether stigmatized groups are valued in a particular context (Murphy et al., 2007; Murphy & Taylor, 2012). Threatening cues such as the lack of representation of women (Murphy et al., 2007) and STEM's “bro” culture (Cheryan et al., 2009) make women feel like they do not belong in STEM and contribute to lower performance relative to potential in the STEM pipeline (Hill et al., 2010). We hypothesize that a STEM professor's mindset beliefs about intelligence—their beliefs about the fixedness or malleability of ability (Dweck, 1999)—serve as a situational cue that reinforces gender stereotypes and undermines women's performance in STEM courses.

Professors who endorse fixed mindset beliefs endorse the idea that ability is innate and predetermined—that students

either have a particular ability or they don't. In contrast, professors who endorse growth mindset beliefs hold that ability is malleable—that it can be developed over time with effort, learning, help-seeking, and applying the right strategies (Dweck, 1999; Dweck & Leggett, 1988). Professors communicate their mindset beliefs through their formal and informal interactions with students. For example, professors who endorse more of a fixed (vs. growth) mindset are more likely to make quick judgments of students' abilities based on a single test performance and recommend that struggling students drop difficult courses rather than seek resources that will improve their learning (Rattan et al., 2012). Pedagogical practices like these tend to be ineffective and demotivating to most students. In fact, students report feeling less motivated and earn lower grades in courses taught by professors who self-report more fixed (vs. growth) mindset beliefs (Canning et al., 2019).

¹ Department of Psychology, Washington State University, Pullman, WA, USA

² Department of Psychological and Brain Sciences, Indiana University, Bloomington, IN, USA

³ Department of Psychology, University of Washington, Seattle, WA, USA

Corresponding Author:

Elizabeth A. Canning, Department of Psychology, Washington State University, Pullman, WA 99164, USA.

Email: elizabeth.canning@wsu.edu

Consistent with prior research (Canning et al., 2019; Muenks et al., 2020), we hypothesize that faculty's fixed mindset beliefs will have a negative effect for all students, on average. After all, most students generally care about being perceived as smart and competent (e.g., Covington, 2000; Ryan & Pintrich, 1997). When faculty believe that only students with innate ability are smart and competent, it makes all students feel more vulnerable and causes them to question their belonging (Muenks et al., 2020).

Yet, while prior research suggests that fixed mindset messages are problematic for all students, we hypothesize that STEM faculty's fixed mindset beliefs create a context of stereotype threat—putting women at risk of confirming negative stereotypes about their group in those professors' classes. By communicating that ability is innate, professors who endorse a fixed mindset signal to students that only the innately smart students will do well in their class. Because the cultural stereotypes about which groups have innate STEM abilities are widely known (Nosek et al., 2002; Storage et al., 2020), both men and women might expect professors who signal a fixed (vs. growth) mindset to endorse more gender stereotypes about who can perform well in STEM. According to stereotype threat theory, perceiving someone in power to stereotype your group—such as a professor in a classroom context—will reduce your sense of belonging in the environment that that person controls (Spencer et al., 1999; Steele, 1997). Therefore, if women worry about being judged in terms of negative stereotypes, it may reduce their feelings of belonging, which can hamper academic performance (Spencer et al., 1999; Steele, 1997).

At present, all of the research in this area—which includes only a handful of studies—supports our theorizing but has been purely correlational in nature and largely not focused on gender (Canning et al., 2019; Muenks et al., 2020). One paper focused on professor mindset beliefs and student gender, examined women's *forecasts* of their potential performance in a hypothetical course (where students guessed what kind of grade they thought they might get; LaCosse et al., 2020), not actual performance on standardized tests or in college STEM courses. Indeed, no research to date has shown a causal link of faculty mindset beliefs on women's performance that explains a significant portion of the gender gap in STEM.

Two other related belief systems (i.e., brilliance beliefs and universal–nonuniversal beliefs) have been conceptualized as orthogonal to and empirically distinguished from the more traditional fixed-growth mindset beliefs (e.g., Muenks et al., 2020; Rattan et al., 2018). For instance, Leslie et al. (2015) found that professors' beliefs about brilliance (i.e., whether performance at the very top of a field requires brilliance) when aggregated to the discipline level correlate with the number of women enrolled in U.S. PhD programs, suggesting that brilliance beliefs—at the field level—may discourage the pursuit of advanced education among women. The present research complements this work by examining how more traditional fixed-growth mindset beliefs are causally linked to performance in a local context (i.e., classroom performance vs.

participation/pursuit of a PhD in a field). Similarly, Rattan et al. (2018) examined a different belief system. They found that professors who espouse “universal” (i.e., everyone can be successful) or “nonuniversal” (i.e., only a few people can succeed) beliefs caused women to feel less belonging in that context—and they did not establish a causal link to performance. The current research focuses on professors' more classical, “Dweckian” beliefs about the fixedness or malleability of intelligence (Dweck, 1999), and we provide the novel, causal link to women's STEM performance.

In the present research, we conducted an experiment and a longitudinal field study that extends previous research by examining the consequences of faculty mindset beliefs for women's and men's performance in STEM. This research is also the first to directly examine stereotype threat as a mechanism that explains how faculty mindset cues might affect men and women differently. According to stereotype threat theory, women experience stereotype threat when others judge or evaluate their group in terms of negative group stereotypes (Spencer et al., 1999; Steele, 1997). These stereotyping concerns are associated with lower feelings of belonging in a context (e.g., Murphy et al., 2007; Logel et al., 2011; Schmader et al., 2008) and can result in lower performance relative to contexts in which stereotype threat is removed (e.g., Inzlicht & Ben-Zeev, 2003; Schmader, 2002; Sekaquaptewa & Thompson, 2003; Spencer et al., 1999, 2016). That is, we hypothesize that faculty's fixed mindset beliefs would first engender threat regarding the potential for group-based stereotyping (e.g., “my professor endorses gender stereotypes”), which would then lead students to experience the psychological consequences of stereotype threat (here, lower belonging in that setting), which could ultimately disrupt intellectual performance (Figure 1). Thus, across two studies, we test the following hypotheses:

Hypothesis 1: When faculty endorse fixed (vs. growth) mindset beliefs, both men and women will expect the professor to endorse more gender stereotypes and will experience a lower sense of belonging in the professor's class.

Hypothesis 2: When faculty endorse fixed (vs. growth) mindset beliefs, women (but not men) will underperform on standardized tests and on actual course-based end-of-term grades.

Hypothesis 3: Stereotype expectations and belonging will mediate the relationship between faculty mindset cues and performance for women (but not men).

Study 1

Study 1 employed **experimental methods** to investigate the theorized causal links between STEM faculty's mindset beliefs, students' expectations that their (fixed mindset) professor is more likely to endorse gender stereotypes, students' anticipated belonging in the professor's course, and their performance on that professor's STEM exam.

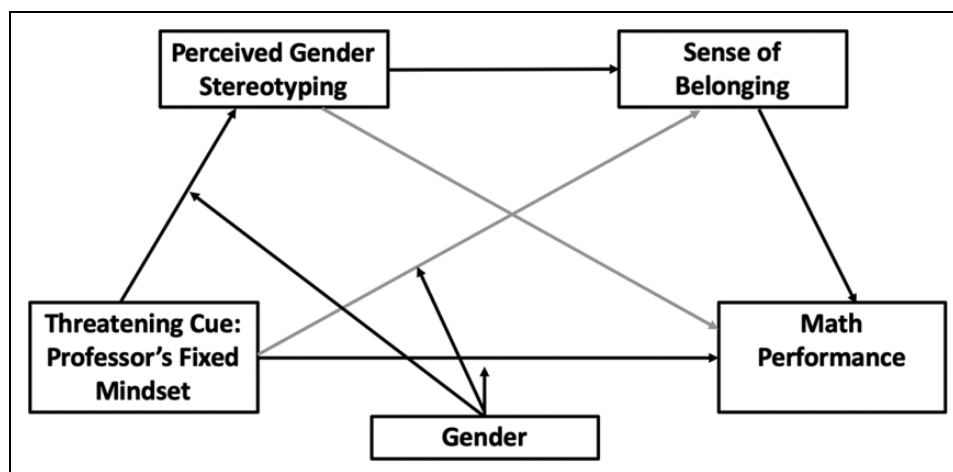


Figure 1. Visualization of the theoretical model. *Note.* Professor's fixed mindset beliefs are theorized to first engender threat regarding the potential for group-based stereotyping (e.g., "my professor endorses gender stereotypes"), which would then lead students to experience the psychological consequences of stereotype threat (i.e., lower belonging in that setting), which could ultimately disrupt math performance. This indirect effect is theorized to be moderated by gender (i.e., stronger effects for women compared to men).

Method

Design and Participants

The experiment consisted of a **2 (faculty mindset: growth or fixed) × 2 (participant gender) factorial design**. A power analysis using G*Power Version 3 (Faul et al., 2007) with 80% statistical power and an α of .05 estimated that a sample size of 200 students would be needed to detect a small effect size ($f^2 = .2$). Participants were recruited from the psychology department's human subjects pool in exchange for course credit. The study was described as a study about students' impressions of courses at the university (but did not explicitly mention math). We recruited **217 undergraduates** ($M_{\text{age}} = 19.13$, $SD = 1.20$; 133 women and 84 men; 71% White, 13% Asian, 7% Black, 4% Hispanic, and 5% Other). All participants were included in the analyses; however, degrees of freedom vary slightly due to a small amount of missing data on some measures.

Procedure

Upon arriving at the lab, students were told that a Calculus professor at the university was working with the psychology department to test a placement exam that the professor was considering using for admittance to their Calculus II class. Students **were asked to read the professor's syllabus, complete a survey about their impressions of the course, and then complete the professor's placement exam**. Students were randomly assigned to either the fixed or growth mindset professor condition. The mindset cues embedded in the syllabi were sourced from actual college math faculty's syllabi and constructed according to the cues categories that signaled fixed or growth mindset faculty beliefs to students in a separate set of focus groups we conducted with 40 undergraduate students (see Supplemental Materials). The fixed and growth mindset cues reflect a high degree of external validity and were drawn from the language, behaviors, and class policies (e.g., descriptions of

prerequisites, grading policies, and office hour policies) that communicated to focus group students that the professor endorsed a fixed or growth mindset.

The fixed mindset syllabus included language and practices that suggested to students that the professor believed that intelligence is fixed (e.g., "Students that struggled in Calculus I will not be able to keep up with the course material"). In contrast, the growth mindset syllabus included language and practices that suggested that the professor believed intelligence is malleable and that students could increase their abilities (e.g., "If you have not mastered those concepts yet, you should see me or a TA and we will provide resources . . . which should prepare you for this course"). Table 1 includes a comparison of the faculty mindset cues (complete syllabi and measures are provided in Supplemental Materials).

After reading the syllabus, students completed a questionnaire that assessed their perceptions of the professor's mindset beliefs (as a manipulation check), the degree to which students expected the professor to endorse gender stereotypes, and their anticipated sense of belonging in the professor's course. Next, students were given 20 min to complete the ostensible course placement test, which consisted of 30 multiple-choice GRE math questions used in previous stereotype threat research (Schmader, 2002). See the Supplemental Materials for how the placement test was described according to condition. Following the exam, the study concluded with a questionnaire that assessed students' demographic information and personal mindset beliefs.

Measures

Manipulation Check: Perceived Professor's Fixed Mindset

Five items adapted from the Dweck (1999) Theories of Intelligence Scale assessed students' perceptions of the professor's mindset beliefs (e.g., "The professor in this class seems to

Table 1. Comparison of Faculty Mindset Syllabus Cues in Study 1.

Concept	Fixed Syllabus	Growth Syllabus
Prerequisites	"If you have not mastered those concepts, you should consider dropping this course."	"If you have not mastered those concepts, you should see me or a teaching assistant and we will provide resources . . . which should prepare you for this course."
Daily homework	Not graded. Only encouraged for weaker students.	Graded. Encouraged for all students.
Quizzes	"Based on my previous experiences teaching this class, weaker students that do not perform well on quizzes struggle a lot on the exams. If you realize that you are not performing well on the first quiz, you should consider dropping the course."	"The quizzes show me how well students are understanding the material, whether there are some students who are not there yet, and whether I need to review certain concepts with the class. If you find yourself failing quizzes, you should seek additional help to grow your understanding of the material."
Exams	"I do not give partial credit on answers—students either get the questions correct or they do not."	"I am interested in your learning and your approach to problems. Therefore, partial credit will be given when you have solved parts of the problem correctly."
Attendance	"I do not take attendance in class. I believe some students can do well in the course without attending class, and I will not penalize these students with strong math abilities. I recommend that weaker students attend every lecture and discussion section."	"I do not take attendance in class . . . I recommend that all students attend every lecture and discussion section, regardless of previous performance. All students will learn something new and attending class is the best way to learn the concepts and improve your math skills."
Grading	Heavily weighted final exam. Few opportunities to demonstrate understanding.	Relatively equally weighted, multiple exams. Many opportunities to demonstrate understanding.
Help sessions	"The Math Department offers help sessions for struggling students enrolled in M212. However, smart students who are gifted in math will probably not need these resources."	"The Math Department offers help sessions for students enrolled in M212. I strongly suggest that all students make use of these resources, as every student can improve and challenge themselves by attending these help sessions."

believe that students have a certain amount of intelligence, and they really can't do much to change it," $\alpha = .96$).

Perceived Stereotype Endorsement

Two items assessed students' expectations that the professor would endorse gender stereotypes (e.g., "I think the professor in this class would endorse gender stereotypes," $r = .91$, $p < .01$). We chose to use this shortened scale to minimize demand characteristics in a short laboratory setting, and it is identical to previous research that measures this construct (LaCosse et al., 2020).

Anticipated Belonging

Four items adapted from Murphy and Zirkel (2015) assessed students' anticipated sense of belonging in the course (e.g., "If you were a student in this class, how much would you feel that you 'fit in' during this class?" $\alpha = .90$).

Math Test Performance

The placement test consisted of 30 GRE math problems adapted from Schmader (2002). Performance was indexed by calculating the total number of problems solved correctly ($M = 9.11$, $SD = 4.79$).

Covariate: Personal Mindset Beliefs

Students' personal mindset beliefs were entered as a covariate in all analyses to assess the effect of the professor mindset manipulation independent of students' personal mindset beliefs. Two items from the Dweck (1999) Theories of Intelligence Scale assessed students' personal mindset beliefs (e.g., "You have a certain amount of intelligence, and you can't really do much to change it," $r = .70$, $p < .01$). Statistical significance did not differ on any test when students' personal mindset beliefs were removed from the models (Supplemental Table S1).

Results

See Table 2 for model results for all dependent variables, see Table 3 for means and descriptive statistics by condition and gender, and see Table S2 for results with suspicious participants removed.

Manipulation Check

As intended, students perceived the fixed mindset professor to endorse significantly more fixed mindset beliefs ($M = 5.02$, $SD = .84$) than the growth mindset professor ($M = 2.03$, $SD = .96$), $t(215) = 24.31$, $p < .001$, Cohen's $d = 3.31$.

Table 2. Model Results for All Dependent Variables in Studies 1 and 2.

Variable	Perceived Stereotype Endorsement		Belonging		Performance	
Study 1	<i>F</i> (1, 208)	<i>p</i>	<i>F</i> (1, 211)	<i>p</i>	<i>F</i> (1, 211)	<i>p</i>
Faculty mindset condition	73.78	<.001	75.36	<.001	0.68	.410
Gender	3.95	.048	1.60	.208	26.27	<.001
Condition × Gender	3.74	.054	10.83	.001	3.95	.048
Personal fixed mindset	0.57	.453	1.53	.217	3.84	.051
Study 2	<i>B</i>	<i>p</i>	<i>B</i>	<i>p</i>	<i>B</i>	<i>p</i>
Perceived professor fixed mindset	.20	<.001	−.19	<.001	−.03	.314
Gender	−.02	.852	−.11	.011	−.01	.753
Perceived Professor Fixed Mindset × Gender	.01	.785	.05	.234	−.09	.003
Personal fixed mindset	.10	<.001	−.13	.002	.05	.117
SAT scores	−.11	.003	.12	.004	.37	<.001

Note. In Study 1, gender was coded: 1 = female and 0 = male, and condition was coded: 1 = growth mindset syllabus and 0 = fixed mindset syllabus. In Study 2, gender was coded: 1 = female and −1 = male, and all other continuous variables were standardized.

Table 3. Means and Descriptive Statistics by Condition and Gender for All Variables in Study 1.

Variable	Gender	Growth Mindset Condition			Fixed Mindset Condition		
		<i>M</i>	<i>SD</i>	95% CI	<i>M</i>	<i>SD</i>	95% CI
Perceived stereotype endorsement	Women	2.06	.15	[1.76, 2.35]	3.95	.16	[3.64, 4.27]
	Men	2.05	.20	[1.66, 2.43]	3.27	.20	[2.88, 3.65]
Anticipated belonging	Women	4.23	.14	[3.96, 4.51]	2.22	.15	[1.92, 2.52]
	Men	3.90	.18	[3.54, 4.26]	2.97	.18	[2.61, 3.33]
Math test performance	Women	8.70	.54	[7.64, 9.76]	6.92	.58	[5.78, 8.05]
	Men	10.68	.70	[9.30, 12.06]	11.40	.70	[10.01, 12.78]

Perceived Stereotype Endorsement

Both men and women expected the fixed mindset professor to endorse gender stereotypes to a greater extent than the growth mindset professor, $F(1, 208) = 73.78, p < .001, \eta_p^2 = .262$. However, this main effect was qualified by a significant interaction with student gender, $F(1, 208) = 3.74, p = .054, \eta_p^2 = .018$ (Figure 2). When the professor communicated fixed mindset beliefs, women students expected the professor to engage in more gender stereotyping than did men, $F(1, 208) = 7.48, p = .007$. In contrast, when the professor communicated growth mindset beliefs, there were no significant gender differences in expected stereotype endorsement, $F(1, 208) = 0.00, p = .964$. Examined another way, the effect of the professor's fixed (vs. growth) mindset beliefs was nearly twice as large for women ($d = 12.19$) than it was for men ($d = 6.10$).

Anticipated Belonging

When the professor communicated a fixed (vs. growth) mindset, both men and women anticipated feeling less belonging in the course, $F(1, 211) = 75.36, p < .001, \eta_p^2 = .263$. However, this main effect was qualified by a significant interaction with student gender, $F(1, 211) = 10.83, p = .001, \eta_p^2 = .049$ (Figure

3). Women, compared to men, anticipated feeling significantly less belonging in the course when it was taught by a fixed mindset professor, $F(1, 211) = 10.09, p = .002$. However, when a growth mindset professor taught the course, there were no gender differences in anticipated belonging, $F(1, 211) = 2.08, p = .151$. Again, the effect of the professor's fixed (vs. growth) mindset was more than twice as large for women ($d = 1.81$) than it was for men ($d = .81$).

Math Test Performance

We found a significant interaction between condition and student gender on math performance, $F(1, 211) = 3.95, p = .048, \eta_p^2 = .018$ (Figure 4). Men significantly outperformed women when the course was taught by a fixed mindset professor, $F(1, 211) = 24.75, p < .001$, solving approximately four more math problems correctly. However, when the course was taught by a growth mindset professor, the gender gap in performance was reduced by 55.7%, $F(1, 211) = 5.11, p = .025$. That is, when faculty communicate fixed (vs. growth) mindset beliefs, it negatively affects women's performance, $F(1, 211) = 5.01, p = .026$, but not men's performance, $F(1, 211) = 0.51, p = .476$.

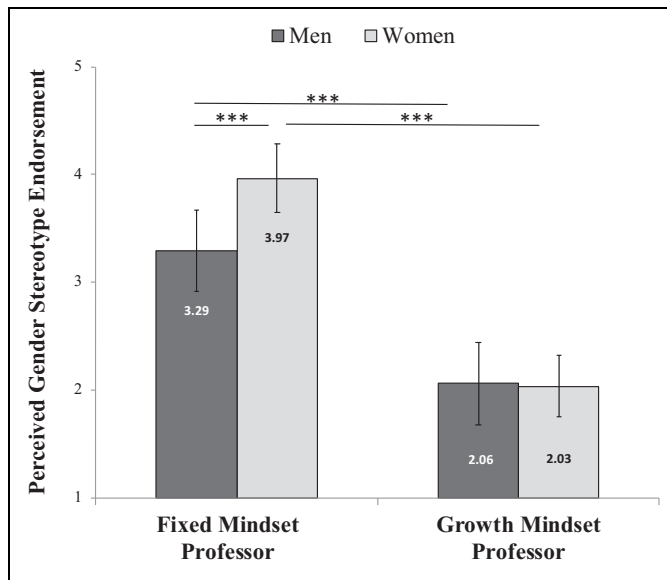


Figure 2. Expectations that the professor would endorse gender stereotypes as a function of student gender and professor mindset beliefs. Note. Error bars represent 95% CI. * $p < .05$. ** $p < .01$. *** $p < .001$.

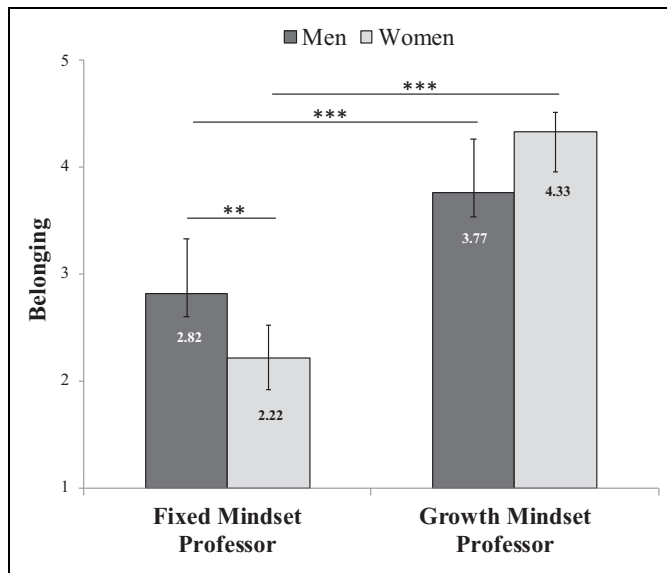


Figure 3. Mean anticipated belonging in the professor's Calculus II course, as a function of student gender and professor mindset beliefs. Note. Error bars represent 95% CI. * $p < .05$. ** $p < .01$. *** $p < .001$.

Mediation

A test of moderated mediation explored the psychological processes that mediated the effect of faculty mindset on performance for men and women. We chose to fit serial mediation models based on the theoretical model proposed in stereotype threat theory (Spencer et al., 1999; Steele, 1997). That is, we hypothesized that the faculty's fixed mindset beliefs would first engender a threat regarding potential group stereotyping, which would then lead students to experience lower belonging, which

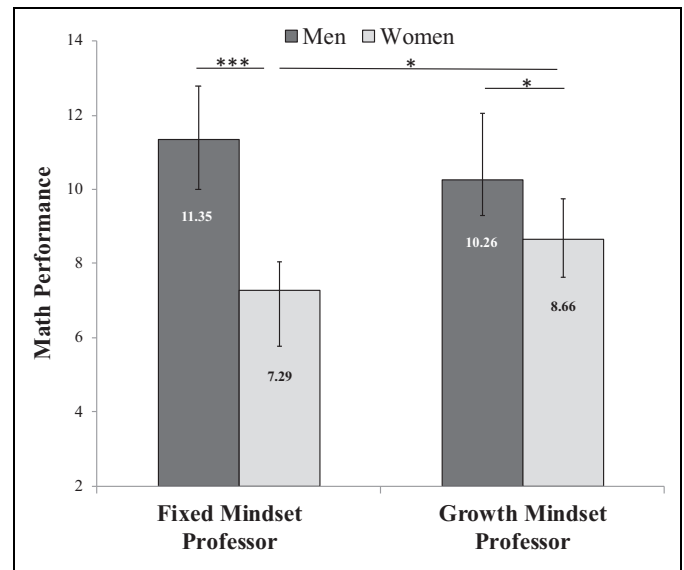


Figure 4. Mean math performance as function of student gender and professor mindset beliefs. Note. Error bars represent 95% CI. * $p < .05$. ** $p < .01$. *** $p < .001$.

would ultimately disrupt academic performance (Figure 1). We conducted a serial moderated mediation analysis (Model 89) using Hayes's (2018) Process Macro for SPSS Version 28 and 10,000 bootstrapped samples. We tested the indirect effect of professor mindset on students' math performance through perceived gender stereotyping and sense of belonging, with gender as a moderator (Table 4). The indirect effect was significant for women, indirect effect = $-.54$, 95% CI [-1.1492 , -0.0854]. However, this indirect effect was not significant for men, indirect effect = $-.33$, 95% CI [-1.0962 , 0.1752], suggesting that professors' fixed mindset beliefs had a more powerful effect on women's psychological experiences and performance compared to men.

Study 2

Study 1 revealed that faculty's fixed mindset beliefs increased both women's and men's expectations that the professor would endorse gender stereotypes and lowered students' anticipated belonging. However, consistent with the stereotype threat hypothesis, we found that only women—and not men—performed at a level below their potential when the professor communicated fixed mindset beliefs, and this performance effect was mediated by women's expectations that the fixed mindset professor would endorse gender stereotypes, which also reduced their sense of belonging in the professor's class. A limitation of Study 1 is that participants had no direct experience with the professor—they simply relied on the syllabus to make their judgments. Do these relationships hold among men and women enrolled in actual STEM courses, where students report their feelings of belonging in class (instead of anticipated belonging) and where their course grades are on the line (instead of an ostensible placement test)? We hypothesized that

Table 4. Serial Mediation Effects of Professor's Fixed Mindset Beliefs on Students' Performance via Perceived Gender Stereotype Endorsement and Sense of belonging.

Mediator	Gender	Indirect Effect	Boot SE	Boot LLCI	Boot ULCI
Indirect effects on math test performance (Study 1)					
Faculty mindset → stereotyping → performance	Women	0.138	.487	−0.834	1.087
Faculty mindset → stereotyping → performance	Men	−1.095	.932	−2.877	0.849
Faculty mindset → belonging → performance	Women	−0.952	.443	−1.886	−0.147
Faculty mindset → belonging → performance	Men	−0.572	.549	−1.858	0.296
Faculty mindset → stereotyping → belonging → performance	Women	−0.544	.270	−1.149	−0.085
Faculty mindset → stereotyping → belonging → performance	Men	−0.327	.321	−1.096	0.175
Indirect effects on STEM course grades (Study 2)					
Faculty mindset → stereotyping → performance	Women	−0.013	.009	−0.032	0.005
Faculty mindset → stereotyping → performance	Men	−0.008	.009	−0.025	0.010
Faculty mindset → belonging → performance	Women	−0.021	.013	−0.047	0.004
Faculty mindset → belonging → performance	Men	−0.067	.023	−0.113	−0.021
Faculty mindset → stereotyping → belonging → performance	Women	−0.017	.005	−0.027	−0.006
Faculty mindset → stereotyping → belonging → performance	Men	−0.011	.006	−0.024	0.001

Note. Study 1 models were controlled for personal mindset. Study 2 models were controlled for prior academic achievement (SAT/ACT scores) and personal mindset. Bootstrap sample size = 10,000. Higher scores on faculty mindset indicate a greater fixed mindset. STEM = science, technology, engineering, and math; Boot SE = bootstrapped standard error; LLCI = bootstrapped lower level 95% confidence interval; ULCI = bootstrapped upper level 95% confidence interval.

women (vs. men) would underperform relative to their potential when they perceive their STEM professor to endorse more fixed (vs. growth) mindset beliefs.

Method

Participants

We recruited 1,027 undergraduate students (64.5% female; 76.0% White, 10.0% Asian/Asian American, 5.1% Hispanic, 5.1% Black, 2.5% Biracial, and 1.3% Other) over 2 years who were enrolled in one of 46 large introductory-level STEM courses¹ offered at a large, public Midwestern university. Thirty-five students withdrew from the course after completing the first survey, 65 did not complete the questionnaire measures, and 43 were missing one or more covariates, leaving a final sample of 884 students. According to a power analysis conducted in G*Power Version 3.1 (Faul et al., 2007), the current sample size has .99 power to detect a medium effect size of $f^2 = .05$, and .91 power to detect a small effect size of $f^2 = .01$ (Kotrlík & Williams, 2003) in a linear regression analysis with four predictors.

Procedure

After the drop deadline of the term, students completed a survey in which they reported their perceptions of their STEM professor's mindset beliefs and their own personal mindset beliefs. In the final weeks of the semester, students completed an end-of-semester survey in which they reported the degree to which they thought the professor endorsed gender stereotypes and reported their sense of belonging in the course. After the term was complete, students' course grades were retrieved from university records.

Measures

Perceived Professor's Mindset Beliefs

Six items adapted from Dweck (1999) assessed students' perceptions of their STEM professor's mindset beliefs.

Perceived Stereotype Endorsement

Two items assessed students' perceptions that their professor endorsed gender stereotypes (e.g., "My professor in this course seems to believe that men are often more suited than women to do advanced work in this field," $r = .81, p < .001$); 140 participants (62 men and 78 women) did not complete these items, leaving a sample of 744 participants for analyses with this measure.

Belonging

Seven items assessed students' sense of belonging in the course (e.g., "I feel like I belong in this class," $\alpha = .93$); 140 participants also did not complete these items, leaving a sample of 744 participants for analyses with this measure.

Grade in STEM Course

Students' final grade in their STEM course was retrieved from the university's academic records (0.0–4.0 scale).

Covariates: Personal Mindset and SAT

Students' personal mindset beliefs and SAT scores were entered as covariates to assess the effect of perceived professor mindset over and above students' own personal mindset beliefs and their prior academic achievement. Personal mindset beliefs were measured with the same items as Study 1

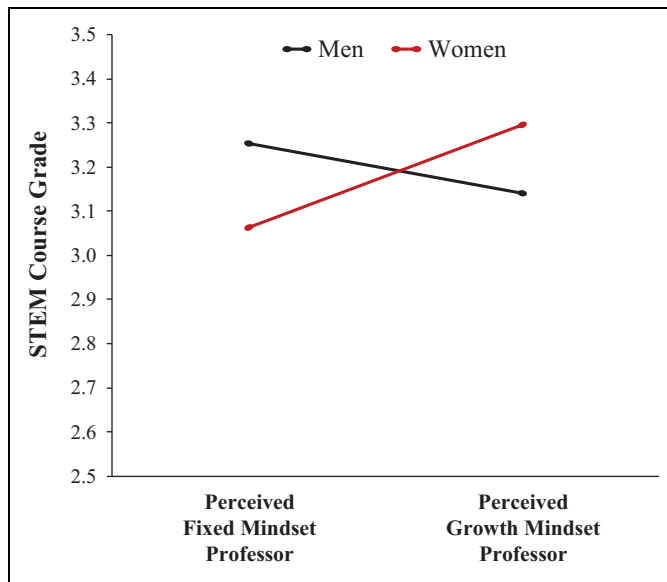


Figure 5. science, technology, engineering, and math (STEM) course grade as a function of student gender and perceived professor mindset. *Note.* Predicted values are computed from the interaction between perceived professor mindset beliefs (fixed = +1 SD, growth = -1 SD) and student gender.

($r = .81, p < .001$). Consistent with best practices in educational research, we added SAT as a covariate in Study 2 because we wanted to control for students' prior performance. Students' SAT (or ACT equivalent) scores were collected via academic records. Significance did not differ when covariates were removed from the models (Supplemental Table S1).

Analytic Model

Because students were nested within 46 courses, we ran multilevel regression models using the lme4 package (Bates et al., 2015) for R Version 3.3.1 (R Core Team, 2016), using restricted maximum likelihood (Table 2). We used the lmerTest package to obtain t tests and p values for fixed effects using Satterthwaite approximations of degrees of freedom (Kuznetsova et al., 2017). All continuous variables were standardized so that coefficients can be interpreted as effect sizes (Lorah, 2018). To test the indirect effects model, we fit multilevel serial mediation models for women and men separately, with the lavaan package for R (Rosseel, 2012).

Results

Perceived Stereotype Endorsement

The more students perceived their professor to have a fixed (vs. growth) mindset, the more they thought their professor endorsed gender stereotypes, $B = .20, p < .001$. The interaction was not significant, $B = .01, p = .785$, suggesting that the effect of perceived professor mindset on perceived stereotype endorsement did not differ by student gender.

Belonging

The more the students perceived their professor to have a fixed (vs. growth) mindset, the less belonging they felt in class, $B = -.19, p < .001$. The interaction between perceptions of professor mindset and student gender was not significant, $B = .05, p = .234$, indicating that the effect of perceived professor mindset on students' sense of belonging in class did not differ by men and women.

Grade in STEM Course

There was a significant interaction on students' grades in their STEM course, $B = -.09, p = .003$ (Figure 5). When the professor was perceived to endorse more fixed mindset beliefs, men significantly outperformed women, $M_{men} = 3.25$, $M_{women} = 3.06$; $t(878) = 2.39, p = .017$, earning approximately one fifth of a grade point higher than women. However, when the professor was perceived to endorse more growth mindset beliefs, the gender gap in performance was eliminated, $M_{men} = 3.14$, $M_{women} = 3.30$; $t(878) = 1.87, p = .062$.

Mediation

Next, we tested the serial mediation model in which students' perceptions of their STEM professor's mindset beliefs predicted their perceptions of gender stereotyping and sense of belonging in class, which in turn predicted students' grades in their STEM course (Table 4). This indirect effect was significant for women (indirect effect = $-.017$, 95% CI [$-.027, -.006$]) but not for men (indirect effect = $-.011$, 95% CI [$-.024, 0.001$]). In other words, faculty's fixed mindset beliefs triggered stereotype threat among women. When the professor communicated more of a fixed mindset to students, women thought the professor would endorse gender stereotypes and felt lower belonging, which in turn, predicts lower performance in the professor's course. Men did not experience stereotype threat. While men also expected fixed mindset professors to endorse gender stereotypes and questioned their belonging, men's abilities are not negatively stereotyped in STEM settings. Thus, we did not see a significant indirect effect on performance for men that included perceptions of gender stereotype endorsement. Instead, there was significant indirect effect for men only through belonging (indirect effect = $-.067$, 95% CI [$-.0113, -.0021$]).

Discussion

Perceiving that one's professor endorses a fixed (vs. growth) mindset has been linked to a host of negative outcomes for students, including greater psychological vulnerability (Muenks et al., 2020), lower motivation (LaCosse et al., 2020; Rattan et al., 2012), and lower grades (Canning et al., 2019). Until now, most studies have only speculated that STEM professors' fixed mindset beliefs instigate stereotype threat that could undermine women's academic performance. The present research makes novel contributions to this literature by

demonstrating a *causal* relationship between perceived faculty mindset beliefs, the psychological experience of stereotype threat, and women's performance in STEM (Study 1). Moreover, these relationships were replicated among a large, longitudinal sample of undergraduates in their actual STEM courses (Study 2). Taken together, these findings suggest that STEM professors who communicate fixed mindset beliefs create a context of stereotype threat in their courses, undermining women's—but not men's—performance.

Specifically, Study 1 found that both men and women expected fixed (vs. growth) mindset STEM professors to endorse gender stereotypes to a greater extent, and they anticipated feeling less belonging in those courses. However, these effects were much larger for women than for men, suggesting that faculty's fixed mindset beliefs may be particularly threatening to people who belong to groups whose abilities are impugned by negative cultural stereotypes (i.e., women in STEM). Moderated mediation showed that these negative psychological experiences, in turn, predicted women's (but not men's) lowered performance.

Study 2 examined these relationships in a longitudinal field study with a large real-world sample of undergraduate students in their actual STEM courses. Again, we found that men and women expected their STEM professor to endorse gender stereotypes to a greater extent and experienced a lower sense of belonging in class when they perceived that their professor endorsed more fixed (vs. growth) mindset beliefs. In this real-world sample, these psychological effects were equally strong for men and women; however, gender moderated the faculty mindset effect on students' course performance—when students perceived that their professor endorsed more fixed mindset beliefs, men earned significantly higher grades than women at the end of the term. However, when students perceived that their professor endorsed more growth mindset beliefs, men and women performed equally well.

Why would STEM professor's fixed mindset beliefs undermine women's but not men's performance? In both studies, men and women thought the fixed mindset professor would endorse gender stereotypes and felt a lower sense of belonging in those courses. However, only for women did these negative psychological experiences result in lower performance. We suggest that this is because fixed faculty mindsets raise a question that is readily answered by cultural stereotypes: If professors believe that *some* students have innate ability and others don't, which students have it? According to widely known cultural stereotypes, men have innate STEM ability, not women (e.g., Furnham et al., 2002; Storage et al., 2020). Stereotype threat theory suggests that identity-threatening cues (here, faculty's fixed mindset beliefs) would first engender threat regarding the potential for group-based stereotyping (e.g., "my professor endorses gender stereotypes"), which would then lead women to experience the psychological consequences of stereotype threat (here, lower belonging in the setting), which ultimately disrupts intellectual performance (Spencer et al., 1999; Steele, 1997).

For men, the process is different. While men also expect fixed mindset professors to endorse gender stereotypes and question their belonging in these fixed mindset courses, men's abilities are not negatively stereotyped in STEM settings. Thus, we would not expect to see a significant indirect effect on performance for men that includes perceptions of gender stereotype endorsement. Ultimately, faculty's fixed mindset beliefs do not trigger concerns among men about being personally subjected to negative group-based ability stereotypes (i.e., they perceive that the instructor is likely to endorse gender stereotypes, but those stereotypes do not disadvantage their group). The fact that men's sense of belonging is lower in fixed mindset contexts is also not surprising as fixed mindset beliefs put everyone at risk of not being seen as "having" the innate abilities prized by fixed mindset faculty. As other studies show by their main effects of faculty mindset beliefs (e.g., Canning et al., 2019; Muenks et al., 2020), fixed faculty mindset beliefs are bad for all students psychologically.

Taken together, our findings suggest that the beliefs faculty communicate to their students are extremely powerful—professors who communicate that intelligence is fixed lead students to question their belonging in class and worry about being stereotyped. As a result, stigmatized students (e.g., women in STEM fields) are less likely to succeed in courses taught by professors who communicate fixed (vs. growth) mindset beliefs. Low performance in early "gateway" STEM courses can keep students from enrolling in additional STEM courses or force them to change majors, effectively expelling them from the STEM pipeline (Holden & Lander, 2012). Moreover, uncertainty about whether one belongs in STEM can discourage even high-performing students from persisting in STEM (Smith et al., 2013; Walton et al., 2012). Thus, given the implications of fixed faculty mindsets for women's performance in STEM, future research should investigate exactly what faculty are saying and doing that communicate their mindset beliefs; this understanding will help faculty create growth mindset cultures that minimize stereotype threat and reduce inequalities in STEM.

Acknowledgment

We thank Katherine Muenks, Dorainne Green, Kathryn Kroeper, Benjamin Oistad, and Shahana Ansari for help with design and data collection.

Author Contributions

Mary C. Murphy developed the study concept. Elizabeth A. Canning and Elise Ozier performed the data analysis and interpretation under the supervision of Mary C. Murphy. Elizabeth A. Canning drafted the manuscript, and Elise Ozier, Heidi E. Williams, and Mary C. Murphy provided critical revisions. All authors contributed to study design and data collection and approved the final version of the manuscript for submission.


Declaration of Conflicting Interests

The author(s) declared no potential conflicts of interest with respect to the research, authorship, and/or publication of this article.

Funding

The author(s) disclosed receipt of the following financial support for the research, authorship, and/or publication of this article: This research was supported by two NSF grants (DRL-1450755 and HRD-1661004) and a grant (INV-016864) from the Bill and Melinda Gates Foundation (BMGF) awarded to Mary C. Murphy.

ORCID iD

Elizabeth A. Canning  <https://orcid.org/0000-0002-6864-2224>

Supplemental Material

The supplemental material is available in the online version of the article.

Note

1. We used the National Science Foundation's categories to identify science, technology, engineering, and math disciplines and courses (e.g., math, computer science, physical science, and some social sciences such as economics).

References

- Bates, D., Mächler, M., Bolker, B., & Walker, S. (2015). Fitting linear mixed-effects models using lme4. *Journal of Statistical Software*, 67, 1–48.
- Canning, E. A., Muenks, K., Green, D. J., & Murphy, M. C. (2019). STEM faculty who believe ability is fixed have larger racial achievement gaps and inspire less student motivation in their classes. *Science Advances*, 5(2), eaau4734.
- Cheryan, S., Plaut, V. C., Davies, P. G., & Steele, C. M. (2009). Ambient belonging: How stereotypical cues impact gender participation in computer science. *Journal of Personality and Social Psychology*, 97(6), 1045–1060.
- Covington, M. V. (2000). Goal theory, motivation, and school achievement: An integrative review. *Annual Review of Psychology*, 51, 171–200. <http://doi.org/10.1146/annurev.psych.51.1.171>
- Dweck, C. S. (1999). *Self-theories: Their role in motivation, personality, and development*. Psychology Press.
- Dweck, C. S., & Leggett, E. L. (1988). A social-cognitive approach to motivation and personality. *Psychological Review*, 95(2), 256–273.
- Faul, F., Erdfelder, E., Lang, A. G., & Buchner, A. (2007). G*Power 3: A flexible statistical power analysis program for the social, behavioral, and biomedical sciences. *Behavior Research Methods*, 39(2), 175–191.
- Furnham, A., Reeves, E., & Budhani, S. (2002). Parents think their sons are brighter than their daughters. *Journal of Genetic Psychology*, 163, 24–39.
- Hayes, A. F. (2018). *Introduction to mediation, moderation, and conditional process analysis: A regression-based approach* (2nd ed.). The Guilford Press.
- Hill, C., Corbett, C., & St Rose, A. (2010). *Why so few? Women in science, technology, engineering, and mathematics*. American Association of University Women.
- Holden, J. P., & Lander, E. (2012). *Engage to excel: Producing one million additional college graduates with degrees in science, technology, engineering, and mathematics* [Report to the president, p. vi]. Executive Office of the President, President's Council of Advisors on Science and Technology.
- Inzlicht, M., & Ben-Zeev, T. (2003). Do high-achieving female students underperform in private? The implications of threatening environments on intellectual processing. *Journal of Educational Psychology*, 95(4), 796–805.
- Koester, B. P., Grom, G., & McKay, T. A. (2016). Patterns of gendered performance difference in introductory STEM courses. *Cornell University Library*. <https://arxiv.org/abs/1608.07565>
- Kotrlík, J. W., & Williams, H. A. (2003). The incorporation of effect size in information technology, learning, and performance research. *Information Technology, Learning, and Performance Journal*, 21(1), 1–7.
- Kuznetsova, A., Brockhoff, P. B., & Christensen, R. H. (2017). lmerTest package: Tests in linear mixed effects models. *Journal of Statistical Software*, 82(13), 1–26.
- LaCosse, J., Murphy, M. C., Garcia, J. A., & Zirkel, S. (2020). The role of STEM professors' mindset beliefs on students' anticipated psychological experiences and course interest. *Journal of Educational Psychology*. Advance online publication. <https://doi.org/10.1037/edu0000620>
- Leslie, S. J., Cimpian, A., Meyer, M., & Freeland, E. (2015). Expectations of brilliance underlie gender distributions across academic disciplines. *Science*, 347(6219), 262–265.
- Logel, C., Peach, J. M., & Spencer, S. J. (2011). Threatening gender and race: Different manifestations of stereotype threat. In M. Inzlicht & T. Schmader (Eds.), *Stereotype threat: Theory, process, and application*. Oxford University Press.
- Lorah, J. (2018). Effect size measures for multilevel models: Definition, interpretation, and TIMSS example. *Large-Scale Assessments in Education*, 6(1), 8.
- Matz, R. L., Koester, B. P., Fiorini, S., Grom, G., Shepard, L., Stangor, C. G., Weiner, B., & McKay, T. A. (2017). Patterns of gendered performance differences in large introductory courses at five research universities. *AERA Open*, 3(4), 2332858417743754.
- Muenks, K., Canning, E. A., LaCosse, J., Green, D. J., Zirkel, S., Garcia, J. A., & Murphy, M. C. (2020). Does my professor think my ability can change? Students' perceptions of their STEM professors' mindset beliefs predict their psychological vulnerability, engagement, and performance in class. *Journal of Experimental Psychology: General*, 149(11), 2119–2144. <https://doi.org/10.1037/xge0000763>
- Murphy, M. C., Steele, C. M., & Gross, J. J. (2007). Signaling threat: How situational cues affect women in math, science, and engineering settings. *Psychological Science*, 18(10), 879–885.
- Murphy, M. C., & Taylor, V. J. (2012). The role of situational cues in signaling and maintaining stereotype threat. In M. Inzlicht & T. Schmader (Eds.), *Stereotype threat: Theory, process, and applications* (pp. 17–33). Oxford University Press.
- Murphy, M. C., & Zirkel, S. (2015). Race and belonging in school: How anticipated and experienced belonging affect choice, persistence, and performance. *Teachers College Record*, 117(12), 1–40.
- National Science Board. (2018). *Science and engineering indicators 2018* (NSB-2018-1). National Science Foundation.

- Nosek, B. A., Banaji, M. R., & Greenwald, A. G. (2002). Harvesting implicit group attitudes and beliefs from a demonstration web site. *Group Dynamics: Theory, Research, and Practice*, 6(1), 101–115.
- Rattan, A., Good, C., & Dweck, C. S. (2012). “It’s ok—Not everyone can be good at math”: Instructors with an entity theory comfort (and demotivate) students. *Journal of Experimental Social Psychology*, 48(3), 731–737.
- Rattan, A., Savani, K., Komaraju, M., Morrison, M. M., Boggs, C., & Ambady, N. (2018). Meta-lay theories of scientific potential drive underrepresented students’ sense of belonging to science, technology, engineering, and mathematics (STEM). *Journal of Personality and Social Psychology*, 115(1), 54–75.
- R Core Team. (2016). *R: A language and environment for statistical computing*. R Foundation for Statistical Computing. <https://www.R-project.org/>
- Rosseel, Y. (2012). Lavaan: An R package for structural equation modeling and more. Version 0.5–12 (BETA). *Journal of Statistical Software*, 48(2), 1–36.
- Ryan, A. M., & Pintrich, P. R. (1997). “Should I ask for help?” The role of motivation and attitudes in adolescents’ help seeking in math class. *Journal of Educational Psychology*, 89, 329–341. <http://doi.org/10.1037/0022-0663.89.2.329>
- Schmader, T. (2002). Gender identification moderates stereotype threat effects on women’s math performance. *Journal of Experimental Social Psychology*, 38(2), 194–201.
- Schmader, T., Johns, M., & Forbes, C. (2008). An integrated process model of stereotype threat effects on performance. *Psychological Review*, 115, 336–356.
- Sekaquaptewa, D., & Thompson, M. (2003). Solo status, stereotypes, and performance expectancies: Their effects on women’s public performance. *Journal of Experimental Social Psychology*, 39, 68–74.
- Smith, J. L., Lewis, K. L., Hawthorne, L., & Hodges, S. D. (2013). When trying hard isn’t natural: Women’s belonging with and motivation for male-dominated STEM fields as a function of effort expenditure concerns. *Personality and Social Psychology Bulletin*, 39(2), 131–143.
- Spencer, S. J., Logel, C., & Davies, P. G. (2016). Stereotype threat. *Annual Review of Psychology*, 67, 415–437.
- Spencer, S. J., Steele, C. M., & Quinn, D. M. (1999). Stereotype threat and women’s math performance. *Journal of Experimental Social Psychology*, 35(1), 4–28.
- Steele, C. M. (1997). A threat in the air: How stereotypes shape intellectual identity and performance. *American Psychologist*, 52(6), 613–629.
- Storage, D., Charlesworth, T. E. S., Banaji, M. R., & Cimpian, A. (2020). Adults and children implicitly associate brilliance with men more than women. *Journal of Experimental Social Psychology*. Advance online publication. <https://doi.org/10.1016/j.jesp.2020.104020>
- Walton, G. M., Cohen, G. L., Cwir, D., & Spencer, S. J. (2012). Mere belonging: The power of social connections. *Journal of Personality and Social Psychology*, 102(3), 513–532.

Author Biographies

Elizabeth A. Canning is an Assistant Professor at Washington State University. She specializes in the study of achievement motivation, social inequality, and social-psychological interventions in education and organizations.

Elise Ozier is a PhD candidate in psychology at Indiana University. She specializes in how experiences of bias and/or identity threat affect the academic achievement of minorities and members of stigmatized groups.

Heidi E. Williams is a PhD candidate in psychology at Indiana University. She specializes in the study of social identity threat and implicit theories.

Rashed AlRasheed is a PhD candidate in clinical psychology at the University of Washington. He specializes in implementing evidence-based mental health practices for youth in the U.S. and globally.

Mary C. Murphy is the Class of 1948 Herbert B. Wells Endowed Professor of Psychology at Indiana University. She specializes in the study of social identity threat in educational and organizational settings, stereotyping and prejudice, and intergroup dynamics.

Handling Editor: Robyn Mallett