

PARIS NIGHT

BY KNITS WHO SAY NEEDLE



YARN: Malabrigo Chunky (100% Wool; 104 yd/ 100g); Paris Night, 1 skein

GAUGE: 16 stitches x 19 rows in cable pattern

NEEDLES: US Size 10 ½ (6.5 mm) circular/DPNs or size to obtain gauge, and a pair two sizes smaller

NOTIONS: cable needle, stitch marker, yarn needle

SIZES: Baby (Toddler, Child, Adult Woman, Adult Man)

FINISHED SIZES: 14 (16, 18, 20, 22) inches/ 36 (41, 46, 51, 56) cm

FITS HEAD SIZE OF: 16 (18, 20, 22, 24) inches/ 41 (46, 51, 56, 61) cm

HAT HEIGHT: 6.25(7, 7.75, 8.5, 9.25) inches/ 13.3 (15.9, 17.8, 20.2, 23.4) cm

For pattern support, contact kristentfanning@gmail.com

ABBREVIATIONS

C2B: Slip next stitch to cable needle and place at back of work, k1, then k1 from cable needle

C2F: Slip next stitch to cable needle and place at front of work, k1, then k1 from cable needle

C4F: Slip next 2 stitches to cable needle and place at front of work, k2, then k2 from cable needle

C6F: Slip next 3 stitches to cable needle and place at front of work, k3, then k3 from cable needle

C8F: Slip next 4 stitches to cable needle and place at front of work, k4, then k4 from cable needle

k: knit

k2tog: knit 2 stitches together

p: purl

ssk: slip, slip, knit

****:** repeat instructions between the asterisks.

INSTRUCTIONS

Note: did you match stitch gauge, but not row gauge? If you have a row gauge of 20+/4 inches, you may want to add more ribbing or work 4 or 8 more rows of the cable pattern. The hat should measure approximately 4.75 (5.5, 6.25, 7, 7.75) inches before decreasing. The decreases are approximately 1.5 inches.

Cast on 56 (64, 70, 80, 90) stitches using smaller needles. Place marker and join in the round.

k1, p1 around for 5 (4, 4, 4, 3) rounds.

Switch to larger needles.

Baby Size Only: work Cable Chart A 1 time, then work rows 1-4 of Cable Chart A 1 time. Work Crown Chart A 1 time.

Toddler Size Only: work Cable Chart B 2 times, then work rows 1-4 of Cable Chart B 1 time. Work Crown Chart B 1 time.

Child Size Only: work Cable Chart A two times. Work Crown Chart A 1 time.

Adult Woman Size Only: work Cable Chart B 3 times, then work rows 1-4 of Cable Chart B 1 time. Work Crown Chart B 1 time. *k2tog* around 1 time.

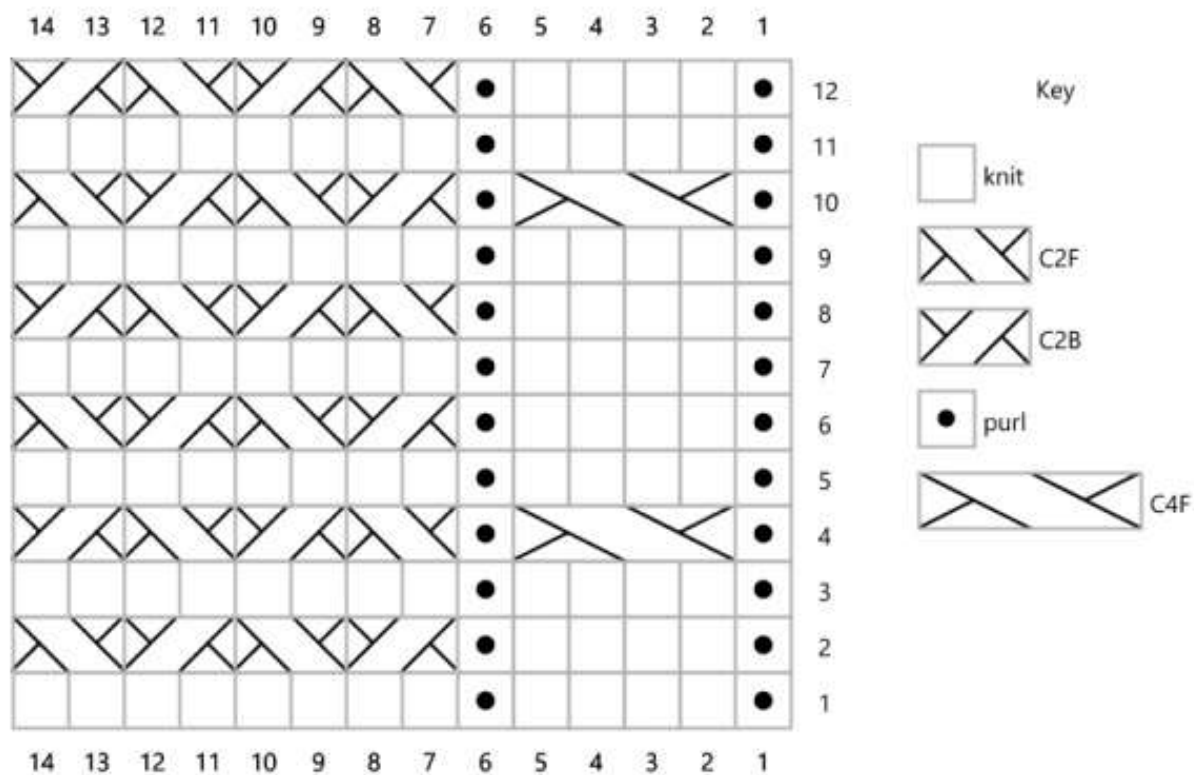
Adult Man Size Only: work Cable Chart C 1 time, then work rows 1-12 of Cable Chart C 1 time. Then work Crown Chart C 1 time. *k2tog* around 1 time.

All Sizes: Cut yarn leaving a 6 inch tail. Using your yarn needle, thread the tail through the remaining stitches and pull tight.

Weave in all ends.

Block as desired.

CABLE CHART A



Round 1: *p1, k4, p1, k8* around.

Round 2: *p1, k4, p1, (C2B, C2F) x 2* around.

Round 3: *p1, k4, p1, k8* around.

Round 4: *p1, C4F, p1, (C2F, C2B) x 2* around.

Round 5: *p1, k4, p1, k8* around.

Round 6: *p1, k4, p1, (C2B, C2F) x 2* around.

Round 7: *p1, k4, p1, k8* around.

Round 8: *p1, k4, p1, (C2F, C2B) x 2* around.

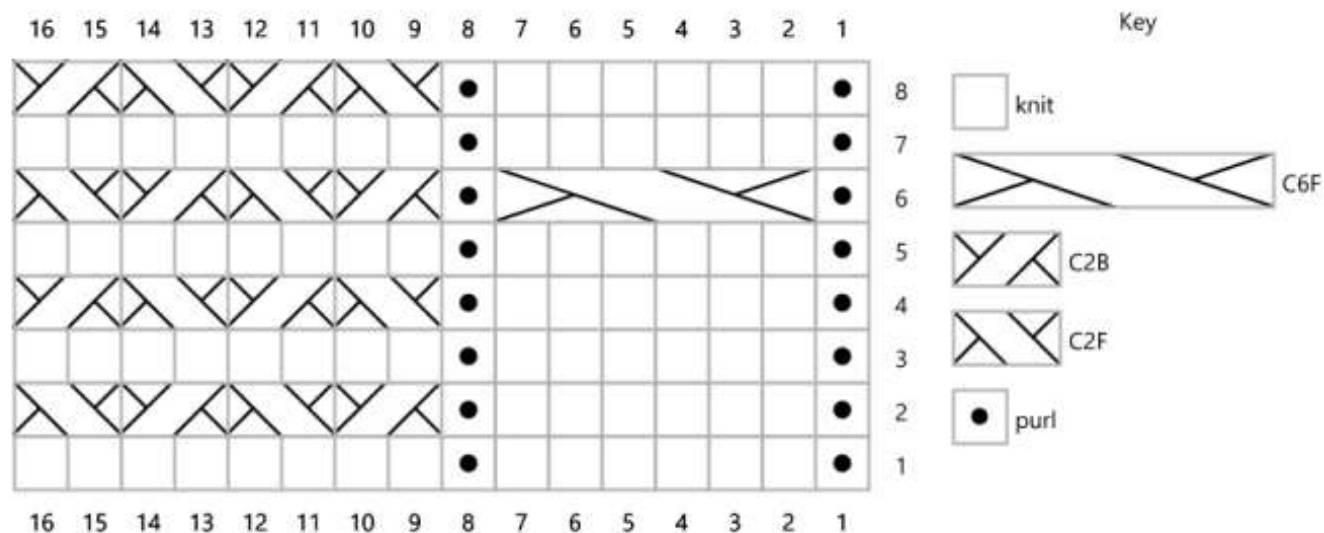
Round 9: *p1, k4, p1, k8* around.

Round 10: *p1, C4F, p1, (C2B, C2F) x 2* around.

Round 11: *p1, k4, p1, k8* around.

Round 12: *p1, k4, p1, (C2F, C2B) x 2* around.

CABLE CHART B



Round 1: *p1, k6, p1, k8* around.

Round 2: *p1, k6, p1, (C2B, C2F) x 2* around.

Round 3: *p1, k6, p1, k8* around.

Round 4: *p1, k6, p1, (C2F, C2B) x 2* around.

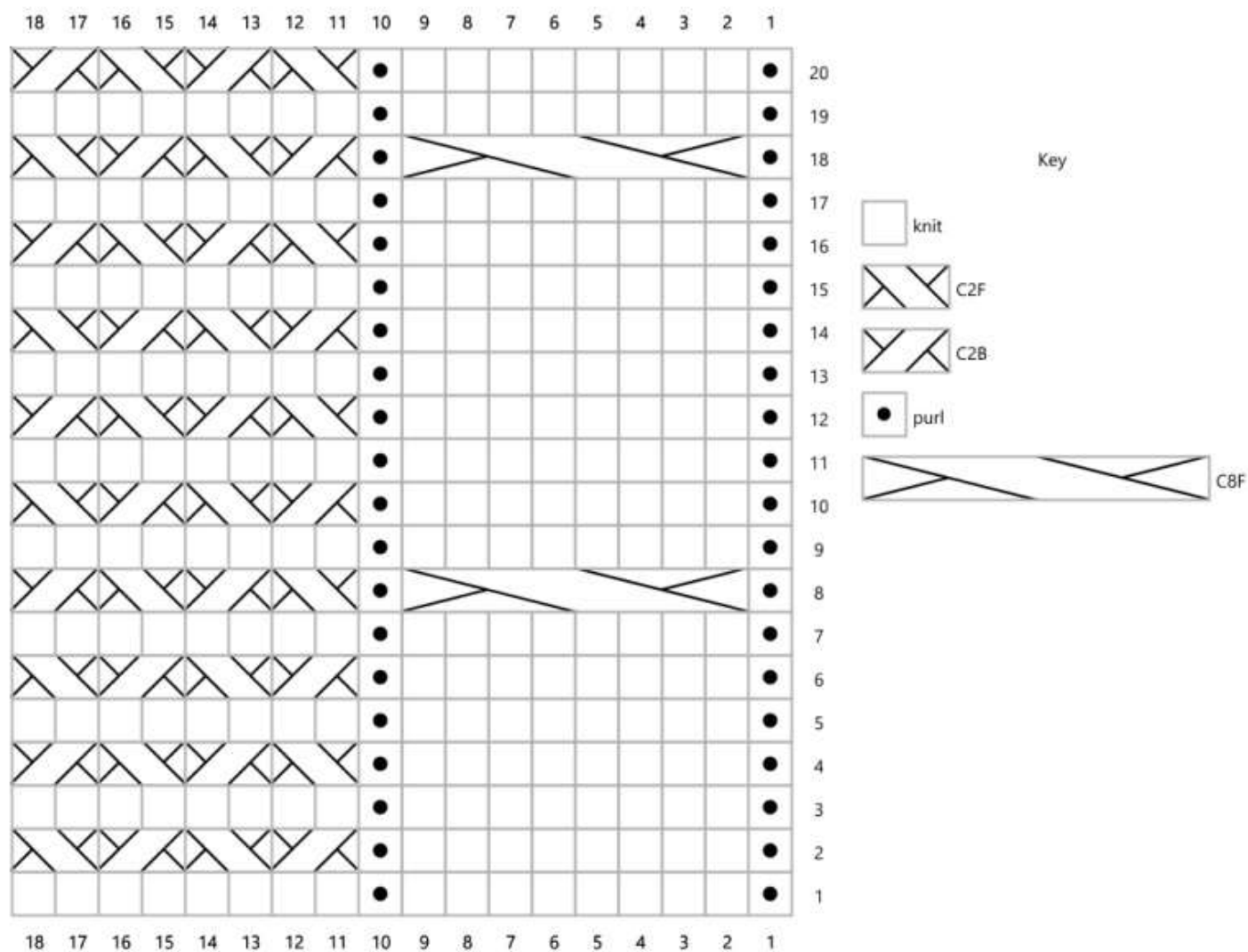
Round 5: *p1, k6, p1, k8* around.

Round 6: *p1, C6F, p1, (C2B, C2F) x 2* around.

Round 7: *p1, k6, p1, k8* around.

Round 8: *p1, k6, p1, (C2F, C2B) x 2* around.

CABLE CHART C



Round 1: *p1, k8* around.

Round 2: *p1, k8, p1, (C2B, C2F) x 2* around.

Round 3: *p1, k8* around.

Round 4: *p1, k8, p1, (C2F, C2B) x 2* around.

Round 5: *p1, k8* around.

Round 6: *p1, k8, p1, (C2B, C2F) x 2* around.

Round 7: *p1, k8* around.

Round 8: *p1, C8F, p1, (C2F, C2B) x 2* around.

Round 9: *p1, k8* around.

Round 10: *p1, k8, p1, (C2B, C2F) x 2* around.

Round 11: *p1, k8* around.

Round 12: *p1, k8, p1, (C2F, C2B) x 2* around.

Round 13: *p1, k8* around.

Round 14: *p1, k8, p1, (C2B, C2F) x 2* around.

Round 15: *p1, k8* around.

Round 16: *p1, k8, p1, (C2F, C2B) x 2*.

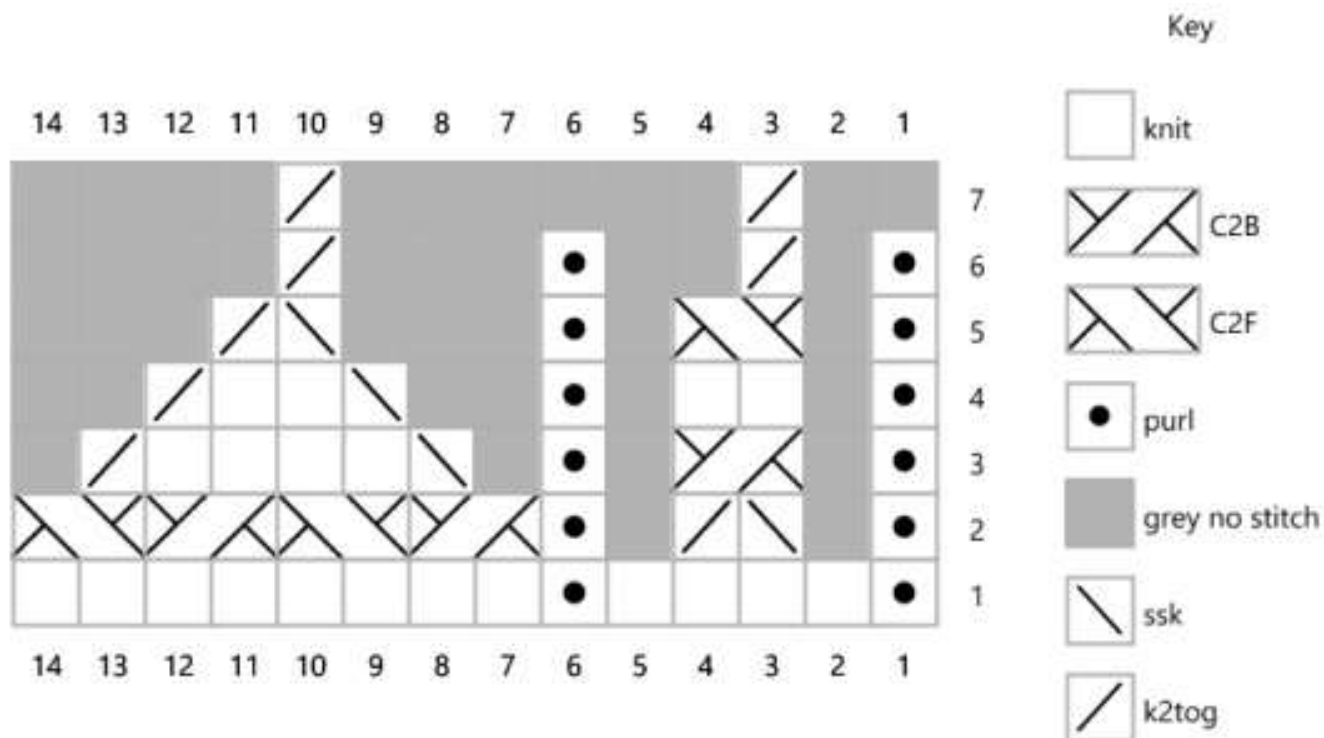
Round 17: *p1, k8* around.

Round 18: *p1, C8F, p1, (C2B, C2F) x 2* around.

Round 19: *p1, k8* around.

Round 20: *p1, k8, p1, (C2F, C2B) x 2* around.

CROWN CHART A



Round 1: *p1, k4, p1, k8* around.

Round 2: *p1, ssk, k2tog, p1, (C2B, C2F) x 2* around.

Round 3: *p1, C2B, p1, ssk, k4, k2tog* around.

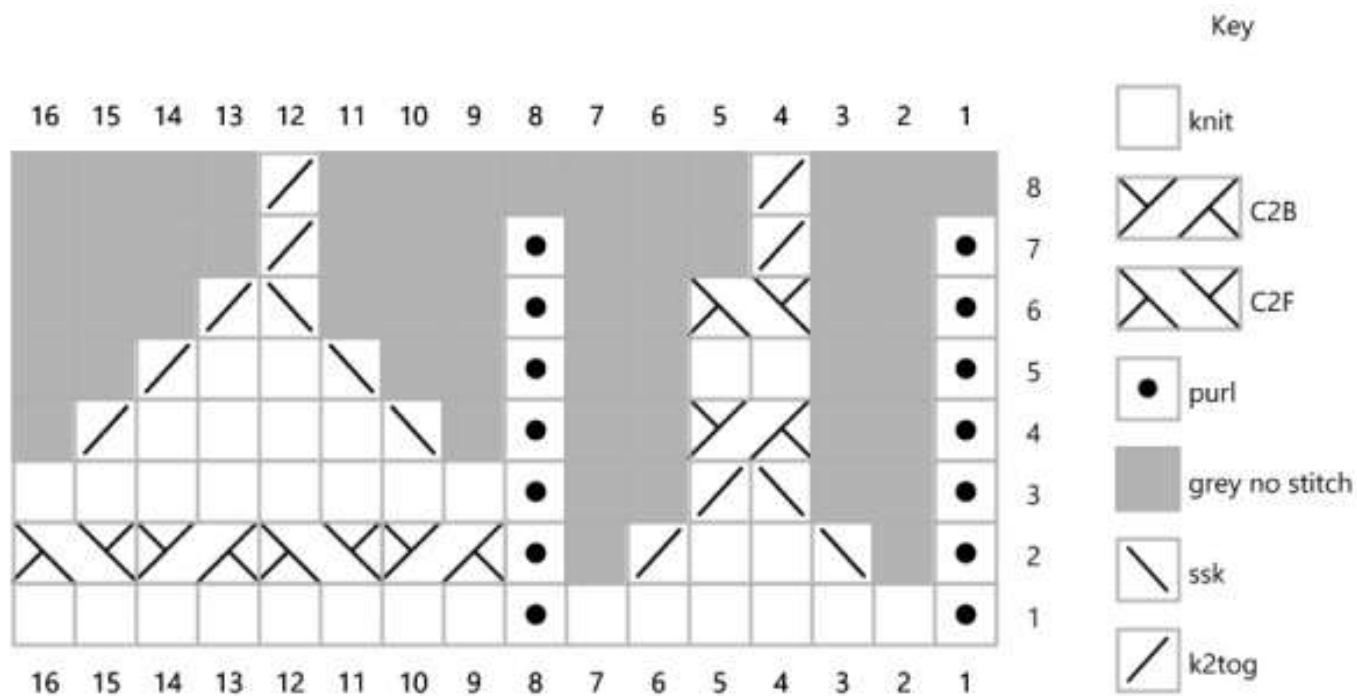
Round 4: *p1, k2, p1, ssk, k2, k2tog* around.

Round 5: *p1, C2F, p1, ssk, k2tog* around.

Round 6: *p1, k2tog* around.

Round 7: *k2tog* around.

CROWN CHART B



Round 1: *p1, k6, p1, k8* around.

Round 2: *p1, ssk, k2, k2tog, p1, (C2B, C2F) x 2* around.

Round 3: *p1, ssk, k2tog, p1, k8* around.

Round 4: *p1, C2B, p1, ssk, k4, k2tog* around.

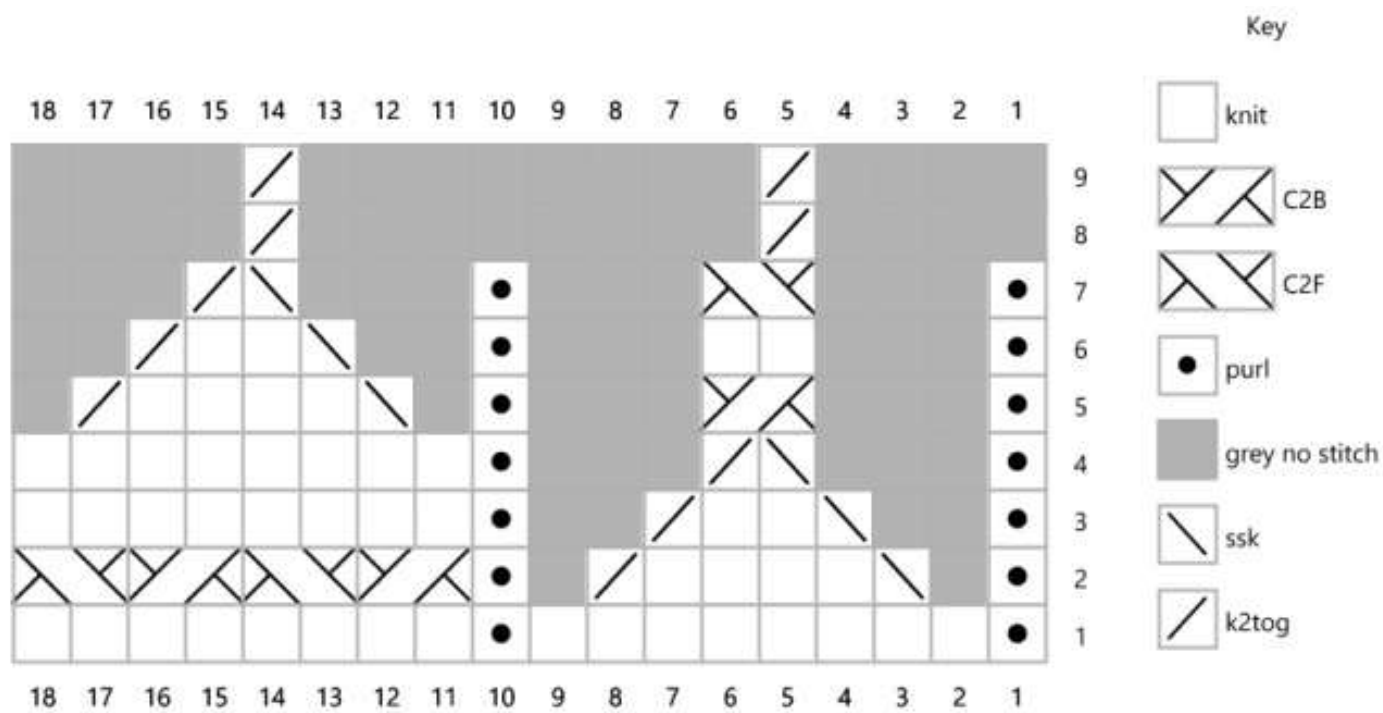
Round 5: *p1, k2, p1, ssk, k2, k2tog* around.

Round 6: *p1, C2F, p1, ssk, k2tog* around.

Round 7: *p1, k2tog* around.

Round 8: k2tog* around.

CROWN CHART C



Round 1: *p1, k8* around.

Round 2: *p1, ssk, k4, k2tog, p1, (C2B, C2F) x 2* around.

Round 3: *p1, ssk, k2, k2tog, p1, k8* around.

Round 4: *p1, ssk, k2tog, p1, k8* around.

Round 5: *p1, C2B, p1, ssk, k4, k2tog* around.

Round 6: *p1, k2, p1, ssk, k2, k2tog* around.

Round 7: *p1, C2F, p1, ssk, k2tog* around.

Round 8: *p1, k2tog* around.

Round 9: *k2tog* around.