



Home

Overview

Vehicle

Revenue

Rider

Location



Uber

Auto



Completed

Ride which completed successfully.



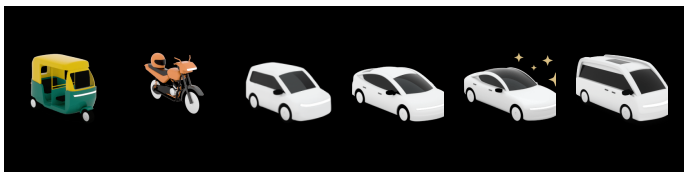
Cancelled

Ride which Cancel by any reason



Incomplete

Ride which incomplete due to any issue.



93K

Completed



57K

Lost_Bookings



51.85M

Revenue



2.51M

Total_Distance



24.64

avg_Distance

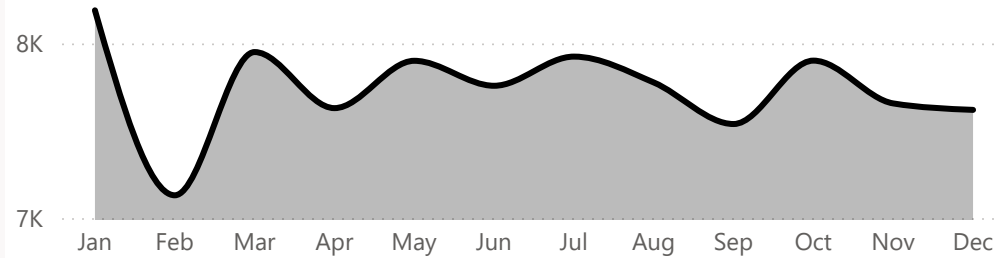


93K

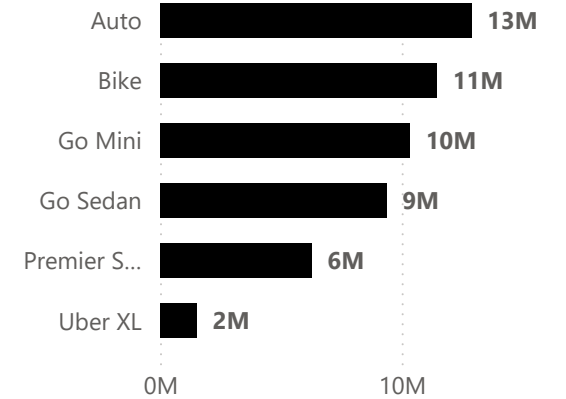
Completed Booking

Month

Quater



Revenue by Vehicle ype

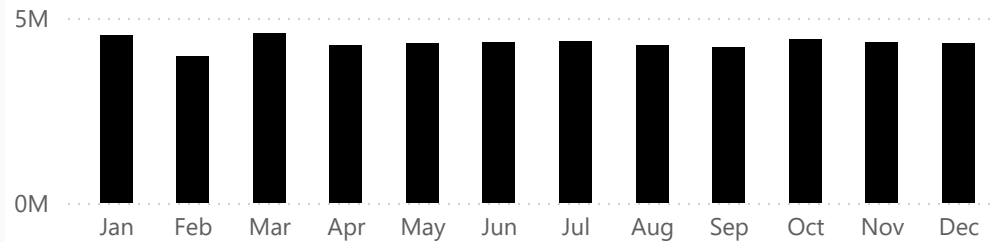


51.85M

Revenue

Month

Quater



Khandsa

600

Top PickUp

Ashram

592

Top Drop

4.40

Average of Customer Rating

4.23

Average of Driver Ratings



Uber

Auto



Completed

Ride which completed successfully.



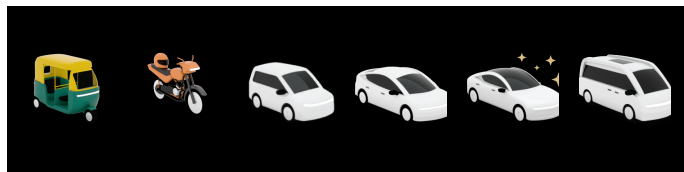
Cancelled

Ride which Cancel by any reason



Incomplete

Ride which incomplete due to any issue.



93K

Completed



57K

Lost_Bookings



51.85M

Revenue



2.51M

Total_Distance



24.64

avg_Distance



Img	Ve_Type	Customer_Count	Revenue	Completed_Bookings	Count%	Completed_Bookings by Month
	Auto	32948	12,878,422.00	23128	100%	
	Bike	29138	11,456,182.00	20560	100%	
	Go Mini	28358	10,338,496.00	18529	100%	
	Go Sedan	23330	9,369,719.00	16666	100%	
	Premier Sedan	16827	6,275,332.00	11247	100%	
	Uber XL	4447	1,528,032.00	2783	100%	
Total		104114	51,846,183.00	92551	100%	



Uber

Auto



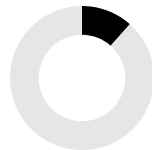
Completed

Ride which completed successfully.



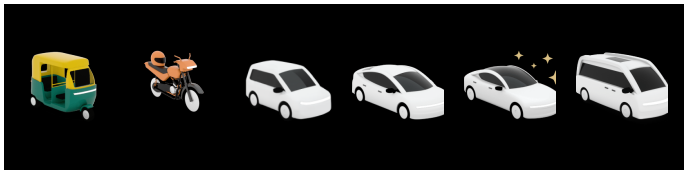
Cancelled

Ride which Cancel by any reason



Incomplete

Ride which incomplete due to any issue.



93K

Completed



57K

Lost_Bookings



51.85M

Revenue



2.51M

Total_Distance



24.64

avg_Distance



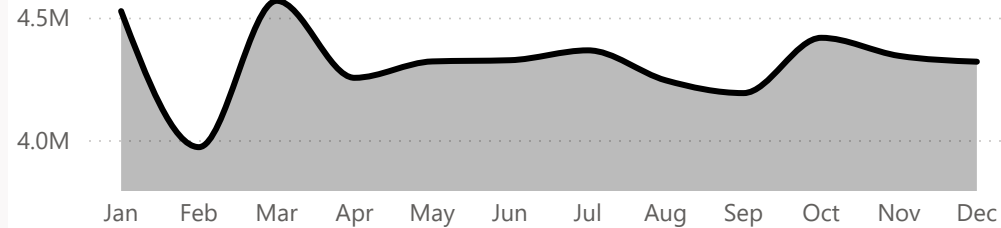
Revenue

51.85M

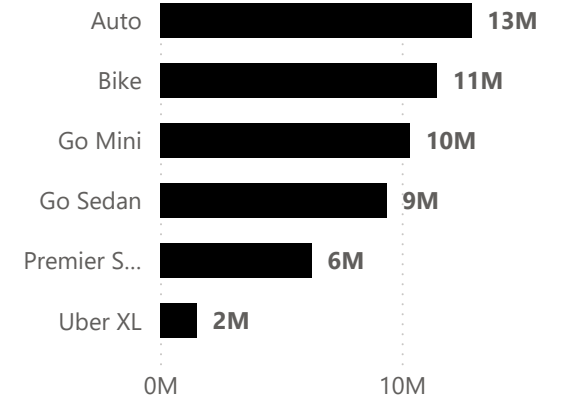
Monthly and Quarty Revenue

Month

Quarter

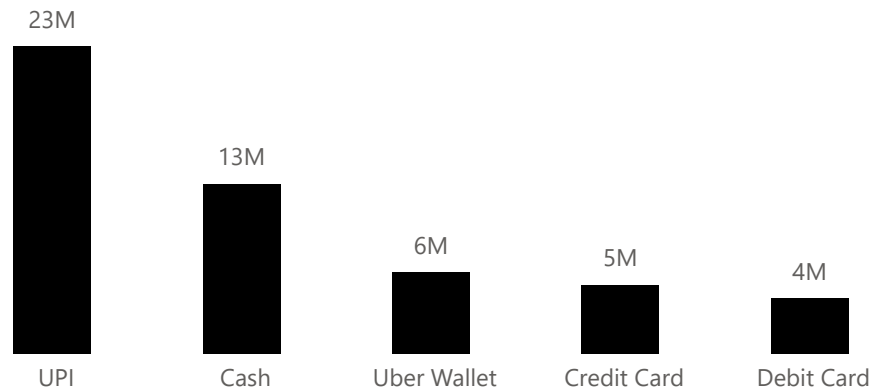


Revenue by Vehicle ype



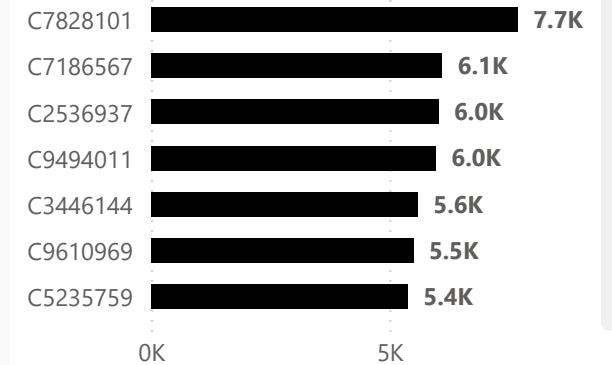
Revenue

Booking Value by Payment Method



Revenue

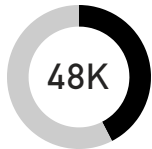
By Customer





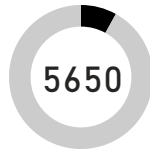
Uber

Auto



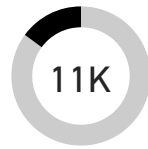
First Time

Ride who take ride first time.



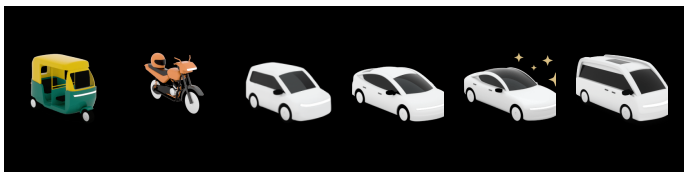
Return Ride

Ride who take ride two times.



Regular Ride

Ride who take ride three or more times.



93K

Completed



57K

Lost_Bookings



51.85M

Revenue



2.51M

Total_Distance



24.64

avg_Distance



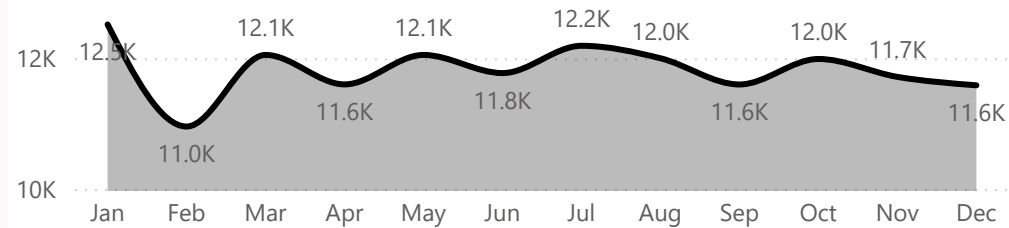
Customer

104K

Monthly & quarterly Customer

Month

Quarter



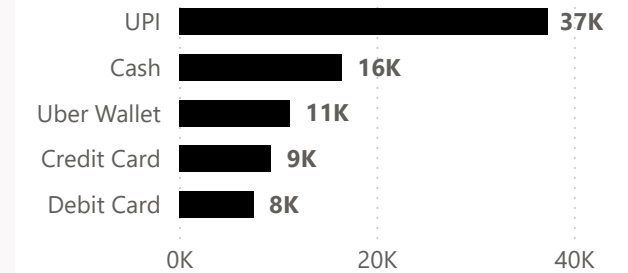
Details

Details of Customers

Customer ID	Revenue	Completed	Lost	avg_Distance	Total_Distance
C1000157			1		
C1000434			1		
C1000930			1		
C1000955			1		
C1000971			1		
C1001022			1		
C1001214			1		
C1001276			1		
C1001485			2		
Total	51,846,183.00	92551	56817	24.64	2,512,975.19

Payment Method

By Customer



Cancel Rides

By Reason

(Blank)

29942

Booking_count

Customer related issue

6835

Booking_count

More than permitted people in there

6684

Booking count

Driver

Incomplete

Customer



Uber

Auto



Completed

Ride which completed successfully.



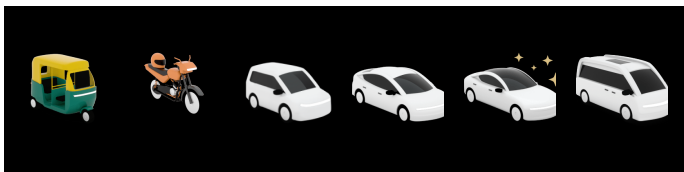
Cancelled

Ride which Cancel by any reason



Incomplete

Ride which incomplete due to any issue.



93K

Completed



57K

Lost_Bookings



51.85M

Revenue



2.51M

Total_Distance



24.64

avg_Distance



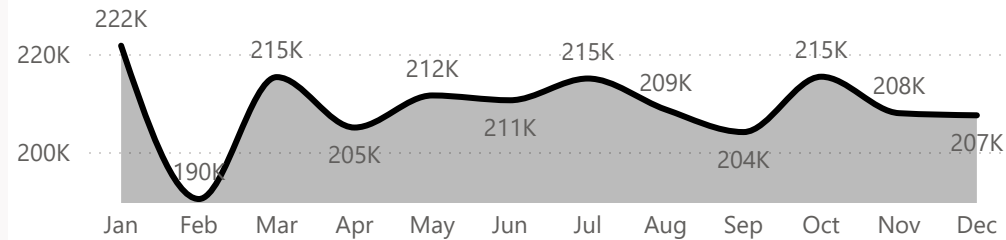
Customers

2.51M

Total Distance

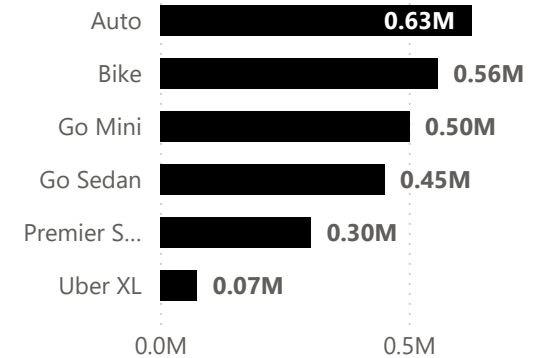
Month

Quarter



Vehicle

Total Distance



Time Slots

	Sun	Mon	Tue	Wed	Thu	Fri	Sat
12 AM - 03 AM	562	553	628	570	581	601	576
03 AM - 06 AM	812	764	831	806	738	765	774
06 AM - 09 AM	2313	2335	2397	2444	2388	2232	2360
09 AM - 12 PM	3813	3732	3755	3634	3751	3719	3792
12 PM - 03 PM	2868	2726	2802	2766	2762	2772	2811
03 PM - 06 PM	4160	4066	4194	4020	4148	4141	4148
06 PM - 09 PM	4731	4731	4798	4758	4796	4563	4687
09 PM - 12 AM	2372	2361	2337	2337	2359	2304	2233

Pickup Location

By Customer

