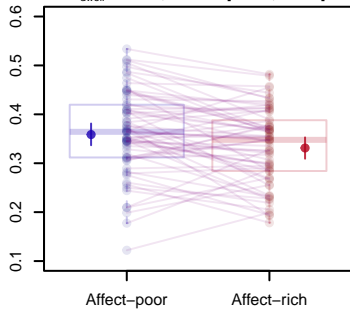
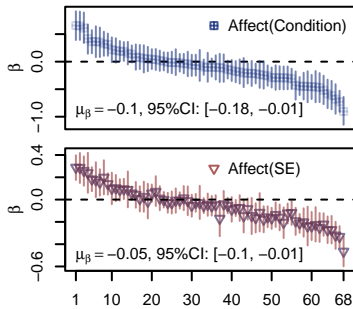


**a****Attention to P(SE) ~ Affect(Condition)** $\Delta_{\text{dwell}} = -0.03$ , 95%CI: [-0.05, -0.01]

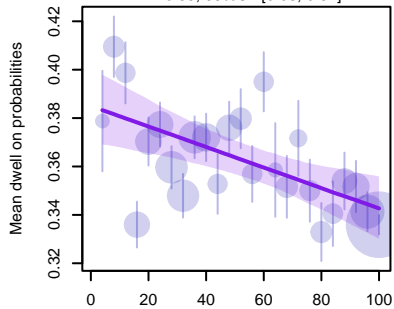
Individual dwell on probabilities



Condition

**b****Attention to P(SE) ~ Affect:  
within-individual effects**

Participant

**c****Attention to P(SE) ~ Affect(SE)** $R^2 = 0.35$ , 95%CI: [0.08, 0.54]

Affect rating [binned]