

Credit Card Customer Report

Q4

Q3

Q2

Q1

Week Start Date

All

Revenue
55M

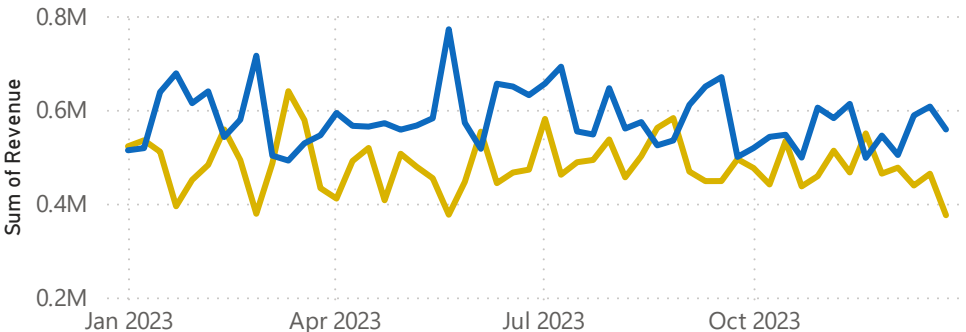
Interest
8M

Income
576M

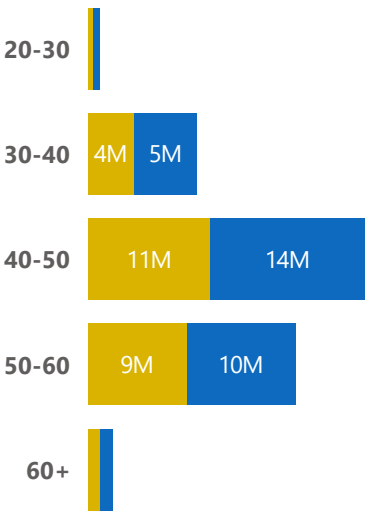
CSS
3.19

Revenue by Week

Gender ● F ● M



Revenue by Age Group



M

30M

F

25M

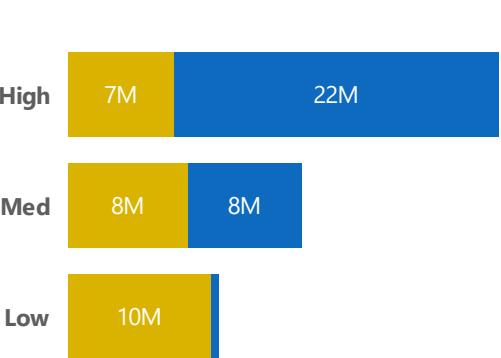
Swipe

Online

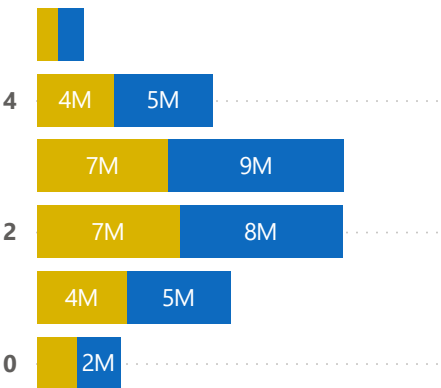
Chip

Customer_Job	Sum of Revenue	Sum of Interest_Earned	Sum of Income
Blue-collar	6904279	952801	72262158
Businessman	17387832	2539390	186959919
Govt	8111701	1160016	88773989
Retirees	4535184	630359	48675030
Selfemployee	8261758	1119742	75313288
White-collar	10114656	1441074	103930055
Total	55315410	7843382	575914439

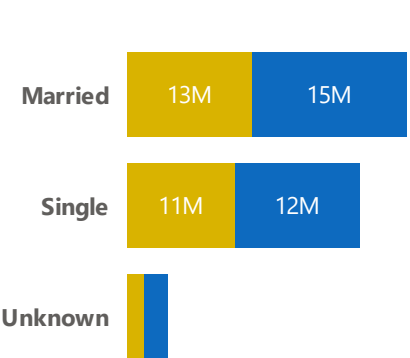
Revenue by Income Group



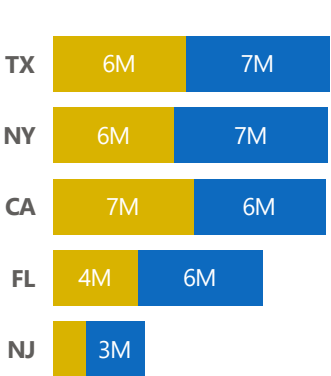
Revenue by Dependent



Marital Status Revenue



Top 5 States



Revenue by Customer job

