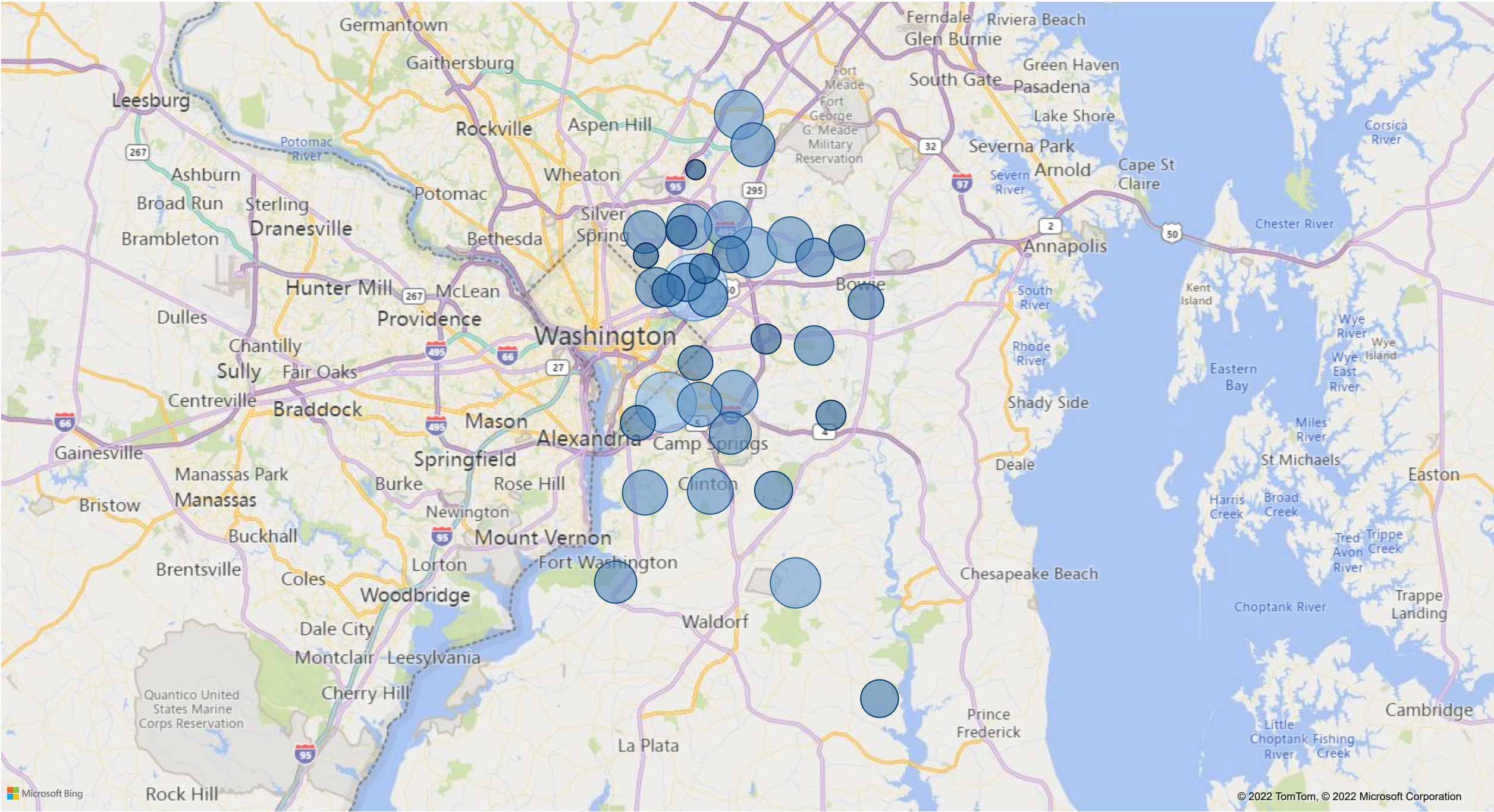
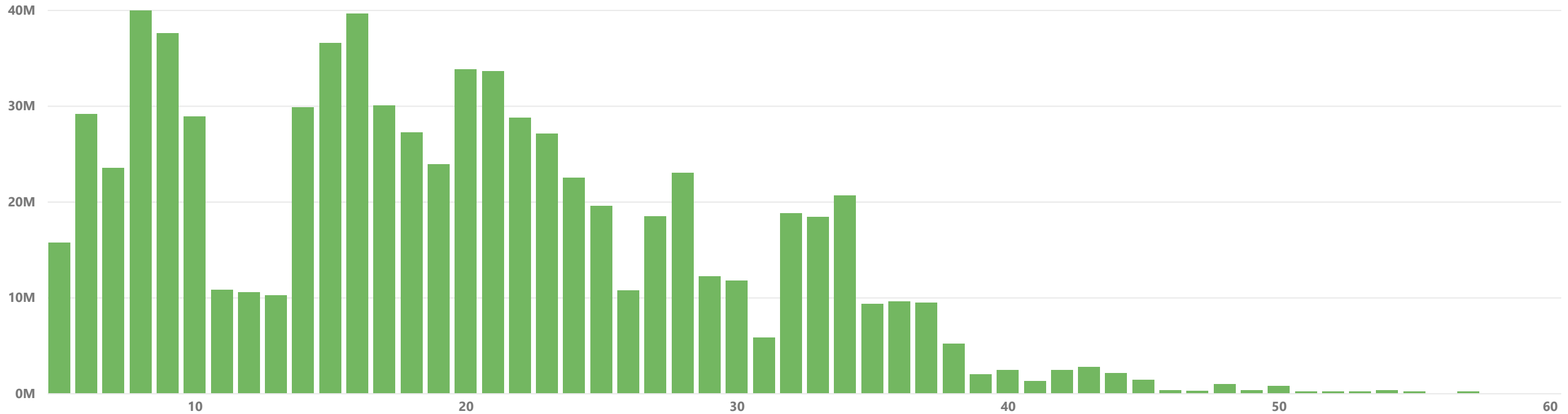


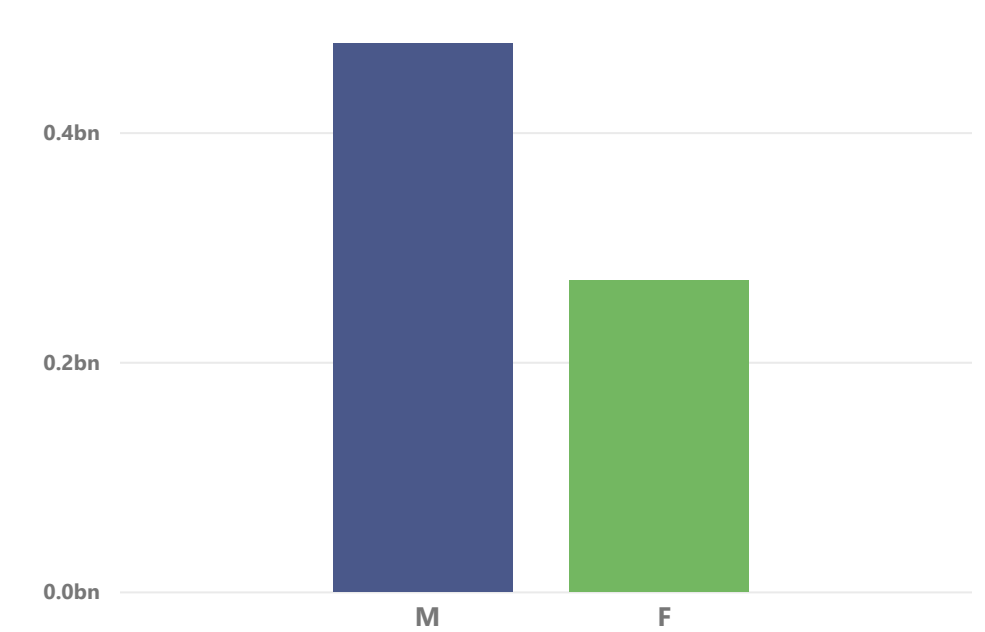
Average of 2017 Gross Pay Received by Zip and Zip Name



2017 Gross Pay Received by number of years	
0-1	1
2-3	1
4-5	1
6-7	1
8-9	1
10-11	1
12-13	1
14-15	1
16-17	1
18-19	1
20-21	1
22-23	1
24-25	1
26-27	1
28-29	1
30-31	1
32-33	1
34-35	1
36-37	1
38-39	1
40-41	1
42-43	1
44-45	1
46-47	1
48-49	1
50-51	1
52-53	1
54-55	1
56-57	1
58-59	1
60-61	1
62-63	1
64-65	1
66-67	1
68-69	1
70-71	1
72-73	1
74-75	1
76-77	1
78-79	1
80-81	1
82-83	1
84-85	1
86-87	1
88-89	1
90-91	1
92-93	1
94-95	1
96-97	1
98-99	1
100-101	1
102-103	1
104-105	1
106-107	1
108-109	1
110-111	1
112-113	1
114-115	1
116-117	1
118-119	1
120-121	1
122-123	1
124-125	1
126-127	1
128-129	1
130-131	1
132-133	1
134-135	1
136-137	1
138-139	1
140-141	1
142-143	1
144-145	1
146-147	1
148-149	1
150-151	1
152-153	1
154-155	1
156-157	1
158-159	1
160-161	1
162-163	1
164-165	1
166-167	1
168-169	1
170-171	1
172-173	1
174-175	1
176-177	1
178-179	1
180-181	1
182-183	1
184-185	1
186-187	1
188-189	1
190-191	1
192-193	1
194-195	1
196-197	1
198-199	1
200-201	1
202-203	1
204-205	1
206-207	1
208-209	1
210-211	1
212-213	1
214-215	1
216-217	1
218-219	1
220-221	1
222-223	1
224-225	1
226-227	1
228-229	1
230-231	1
232-233	1
234-235	1
236-237	1
238-239	1
240-241	1
242-243	1
244-245	1
246-247	1
248-249	1
250-251	1
252-253	1
254-255	1
256-257	1
258-259	1
260-261	1
262-263	1
264-265	1
266-267	1
268-269	1
270-271	1
272-273	1
274-275	1
276-277	1
278-279	1
280-281	1
282-283	1
284-285	1
286-287	1
288-289	1
290-291	1
292-293	1
294-295	1
296-297	1
298-299	1
300-301	1
302-303	1
304-305	1
306-307	1



### 2017 Gross Pay Received by Gender



### 2017 Overtime Pay by Department Name

