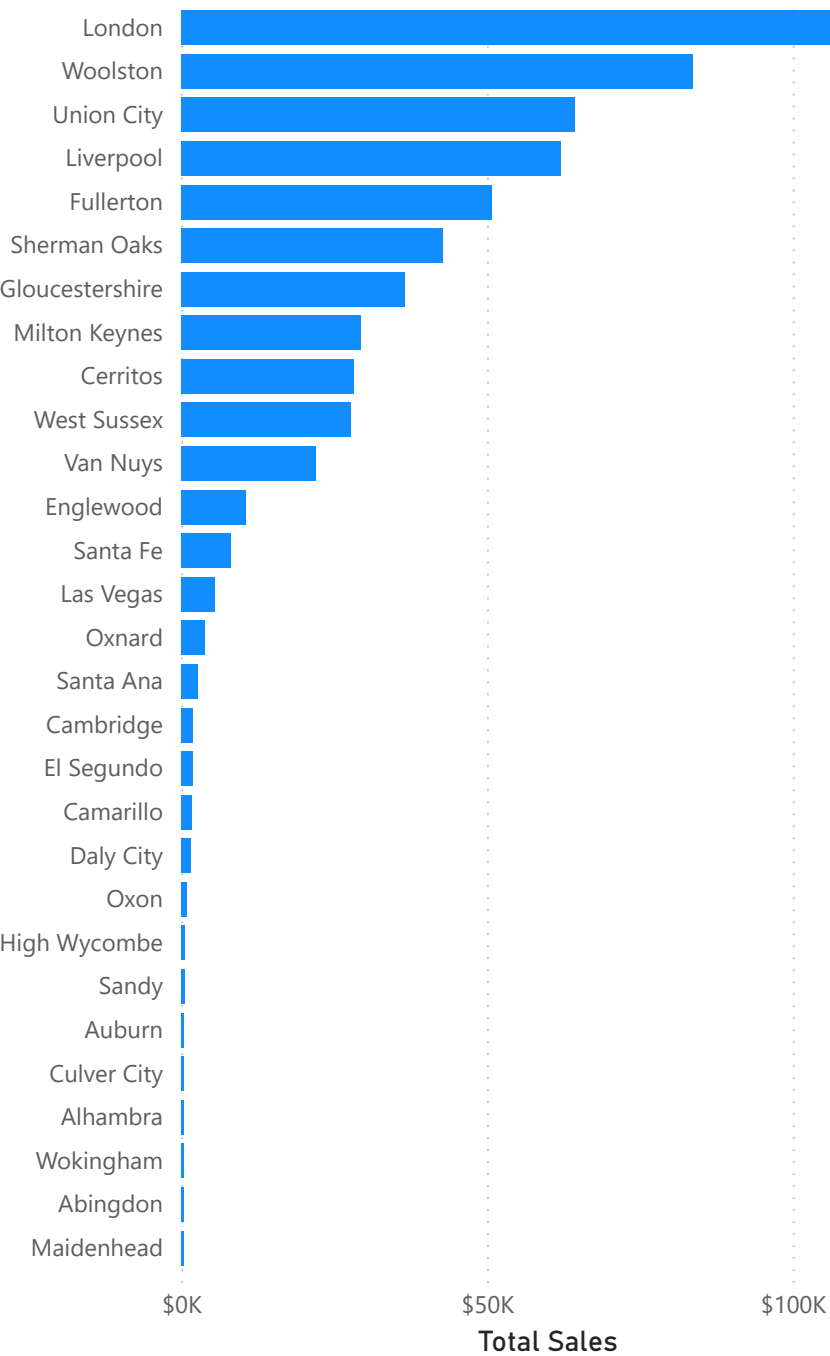
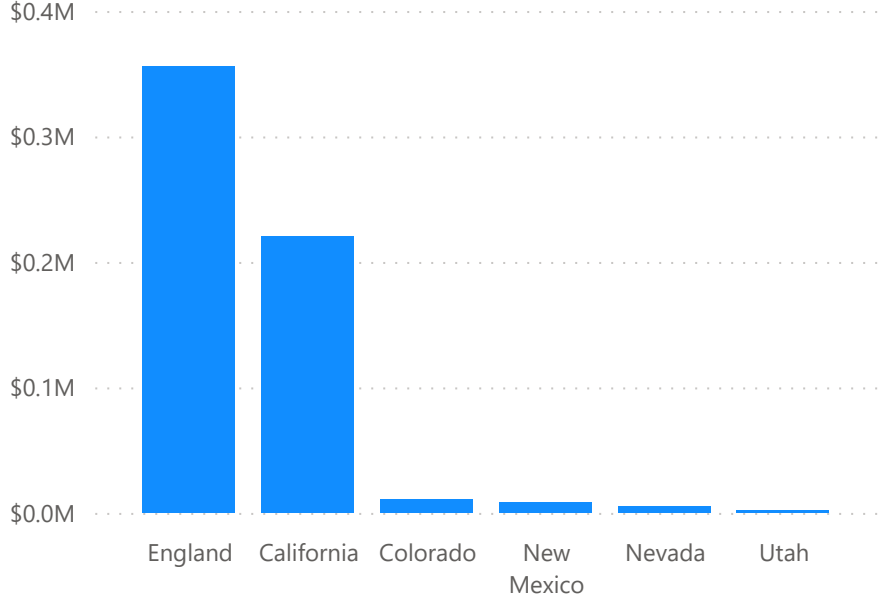


Sales by Company



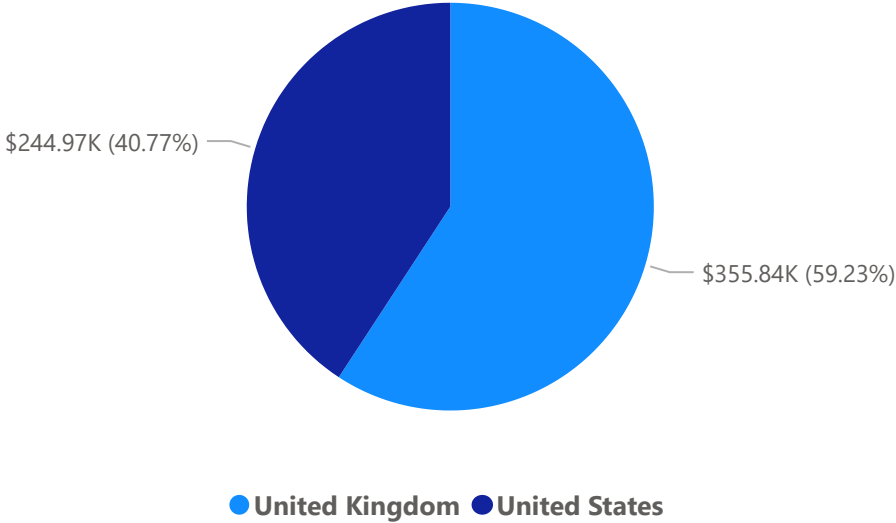
Total Sales by State



Total Sales

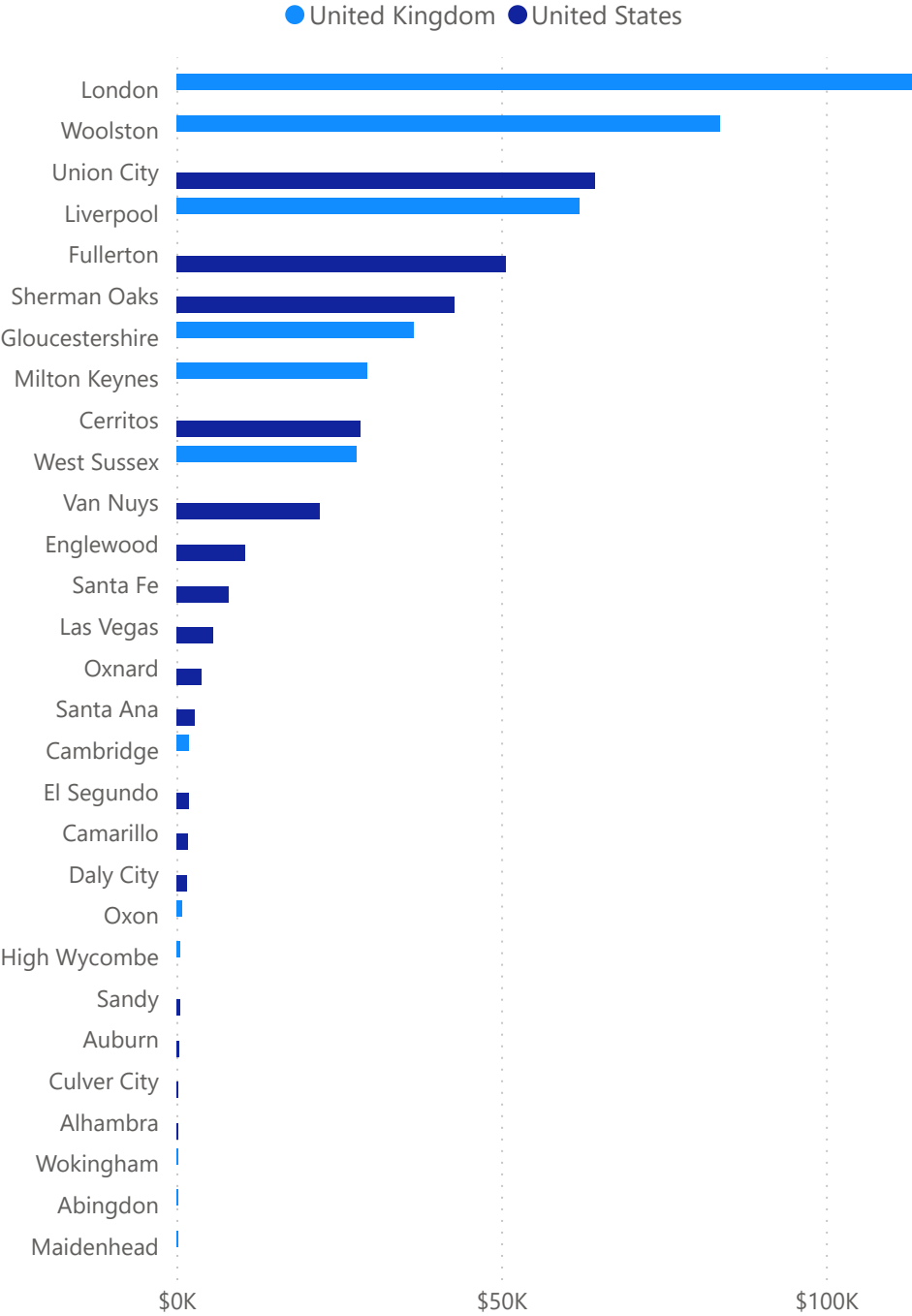
\$600.81K

Total Sales by Country

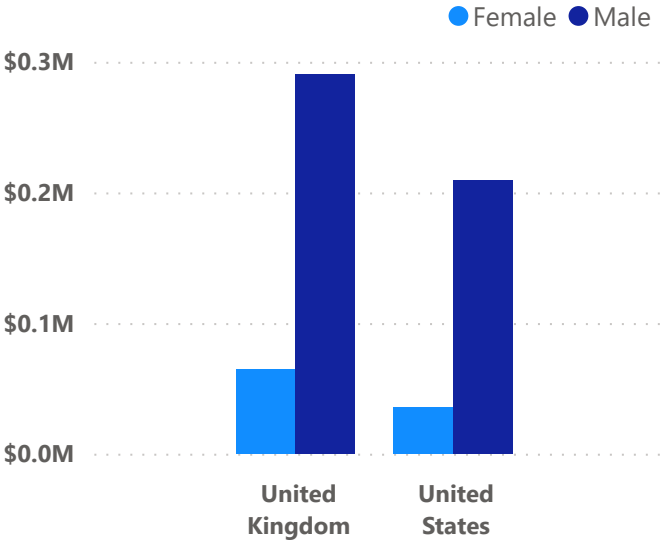


- ☐ Abingdon
- ☐ Alhambra
- ☐ Auburn
- ☐ Camarillo
- ☐ Cambridge
- ☐ Cerritos
- ☐ Culver City
- ☐ Daly City
- ☐ El Segundo
- ☐ Englewood
- ☐ Fullerton
- ☐ Gloucestershire
- ☐ High Wycombe
- ☐ Las Vegas
- ☐ Liverpool
- ☐ London
- ☐ Maidenhead
- ☐ Milton Keynes

Sales by City and Country



Sales by Country



Average sales by City

\$1.25K

Average of Total Sales

City	United Kingdom	United States
Abingdon	\$37.758	
Alhambra		\$96.1088
Auburn		\$356.898
Camarillo		\$1,732.89
Cambridge	\$1,884.3948	
Cerritos		\$28,263.6996
Culver City		\$221.256
Daly City		\$1,506.534
El Segundo		\$1,856.2068
Englewood		\$10,585.05
Fullerton		\$50,694.6744
Gloucestershire	\$36,473.178	
High Wycombe	\$524.664	
Las Vegas		\$5,533.8689
Liverpool	\$62,002.2995	
London	\$113,328.522	
Maidenhead	\$31.584	
Milton Keynes	\$29,271.6301	
Oxnard		\$3,774.324
Oxon	\$858.9	
Sandy		\$500.304
Santa Ana		\$2,777.1431
Santa Fe		\$8,033.262
Sherman Oaks		\$42,754.302
Union City		\$64,338.7801
Van Nuys		\$21,940.272
West Sussex	\$27,674.3676	
Wokingham	\$63.9	
Woolston	\$83,692.6484	