

# Credit Card Transaction Report

Revenue

55M

Amount

45M

T-Interest

7.8M

Count

655....

Card_Category	Sum of Revenue	Sum of Total_Trans_Amt	Sum of Interest_Earned
Platinum	11,35,608.05	953314	1,61,629.05
Gold	24,54,072.16	2024078	3,73,784.16
Silver	55,86,332.28	4586746	8,12,081.28
Blue	4,61,39,397.74	36957875	64,95,887.74
Total	5,53,15,410.23	44522013	78,43,382.23



Week\_Start\_Date

All

F

M

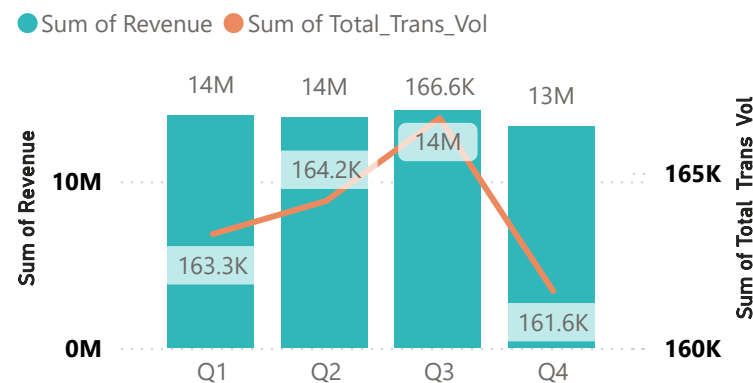
Low

High

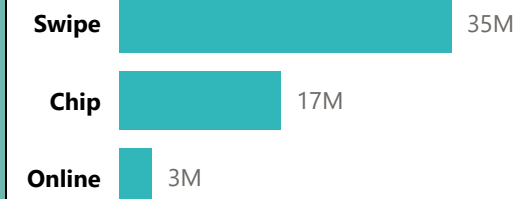
Med

Blue

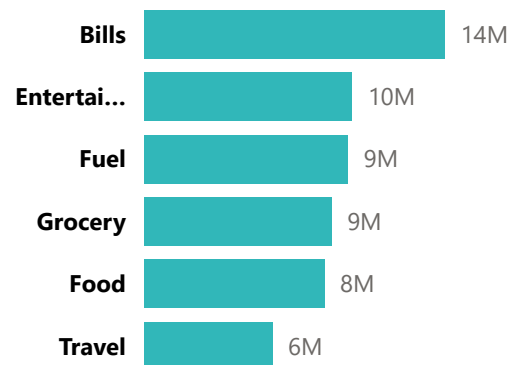
## QTR Revenue and Total trans count



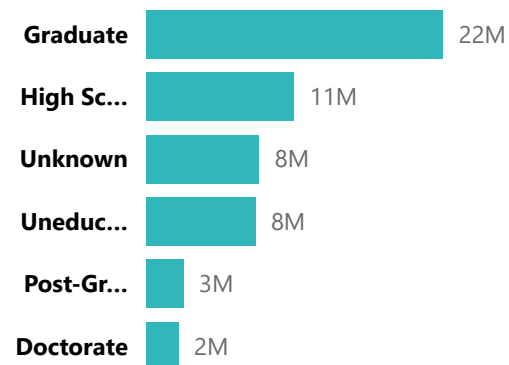
## Revenue by Use Chip



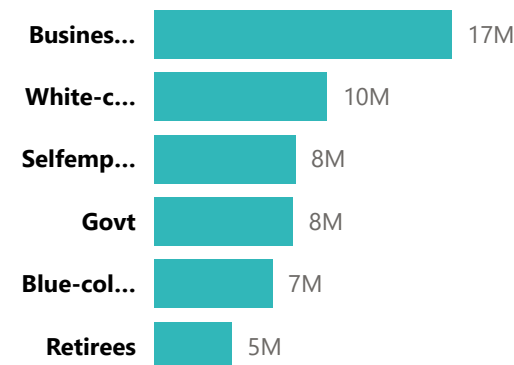
## Revenue by Exp Type



## Revenue by Education\_Level



## Revenue by Customer\_Job



## Revenue by Card\_Category

