



MOBILE SALES DASHBOARD



Mobile Model

All

Payment Method

All

Brand

All

MRD Report

SamePeriod...


Total_Sales

769M



Total_quantity

19K



Average-Price

40K

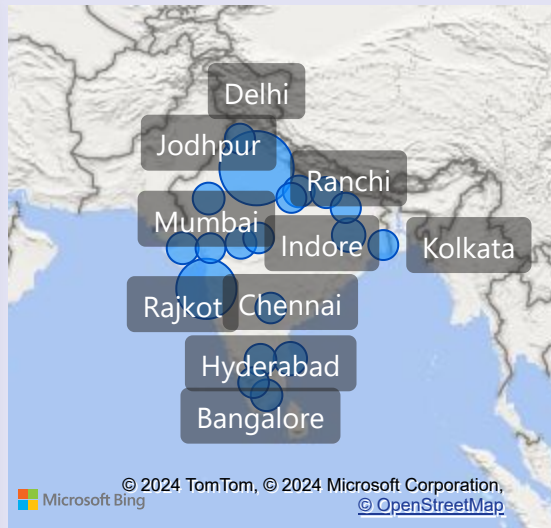


Total-Transaction

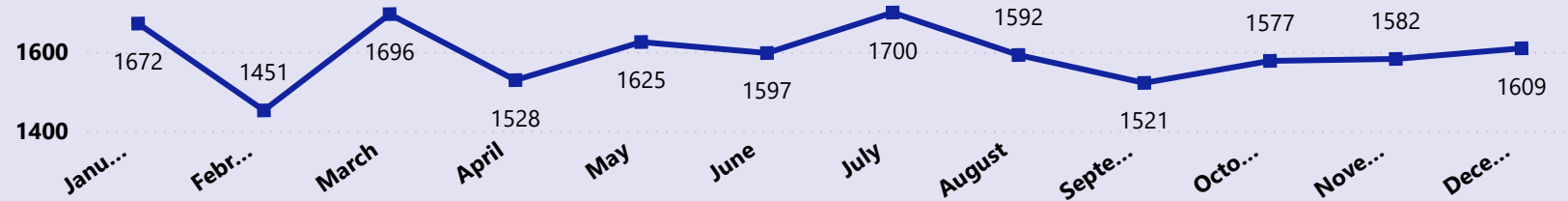
4K



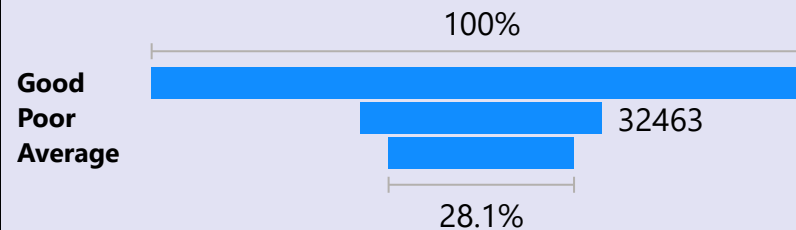
Total_Sales by City



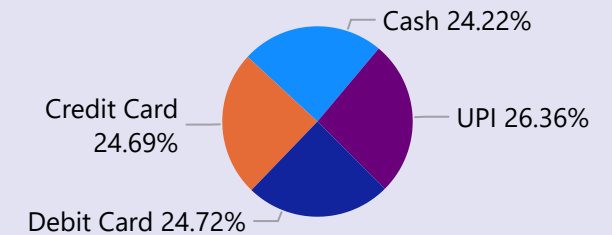
Total_quantity by Month



Customer Rating by Rating Status




Transaction by Payment Method



Total_Sales by Mobile Model



Total_Sales by Day Name



Brand	Total_Sales	Total_quantity
Apple	161615730	3932
Samsung	160038055	3923
OnePlus	153719439	3830
Vivo	150078428	3801
Xiaomi	142752227	3664
Total	769204988	19150