




## HR Analytics Dashboard



Human Resources



Research & Development



Sales

COUNT OF EMP ID

1470

AVG OF AGE

36.92

AVG OF MONTHLY INCOME

6,502.93

AVG YRS IN COMPONY

7.01

Analyze Report



6.50K

Average of MonthlyIncome

7.01

Average of YearsAtCompany

1470

Count of EmpID

36.92

Average of Age

16%

AttritionRate

Human Resources

Research & Development

Sales

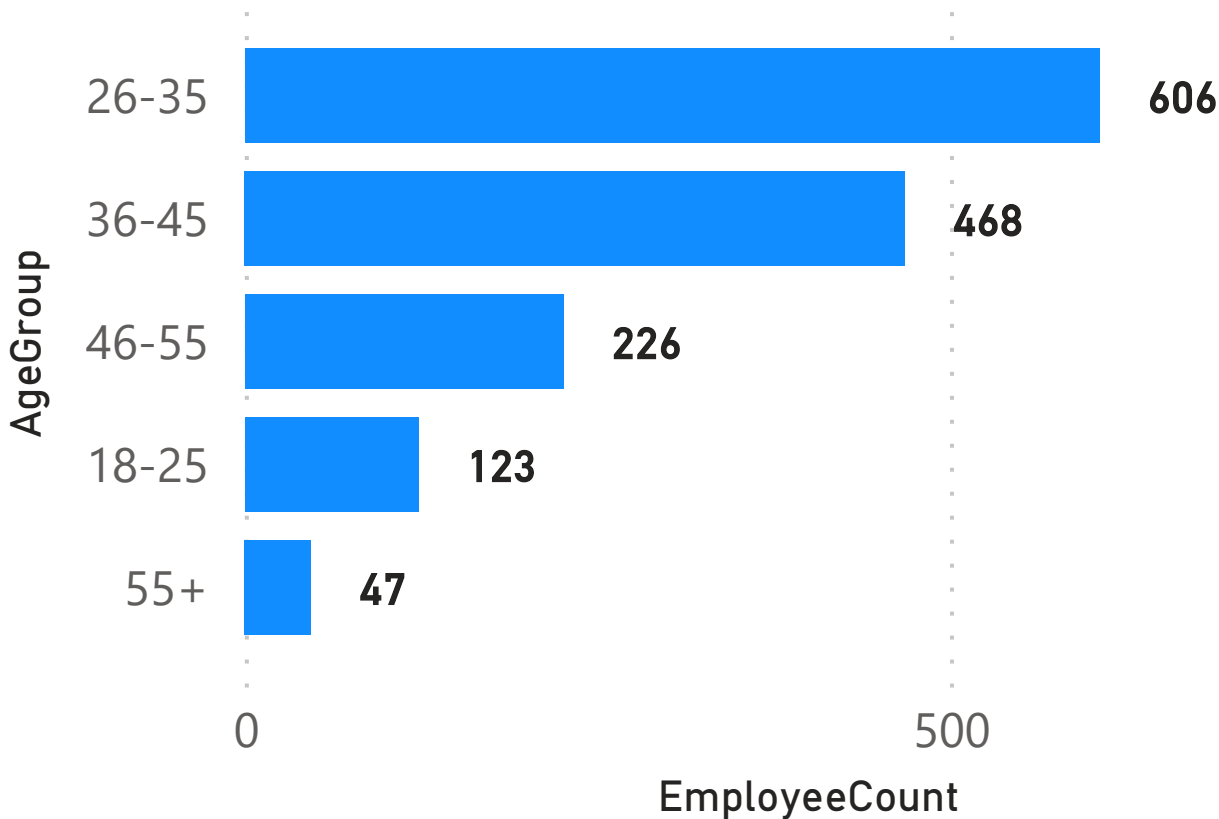
Male

150

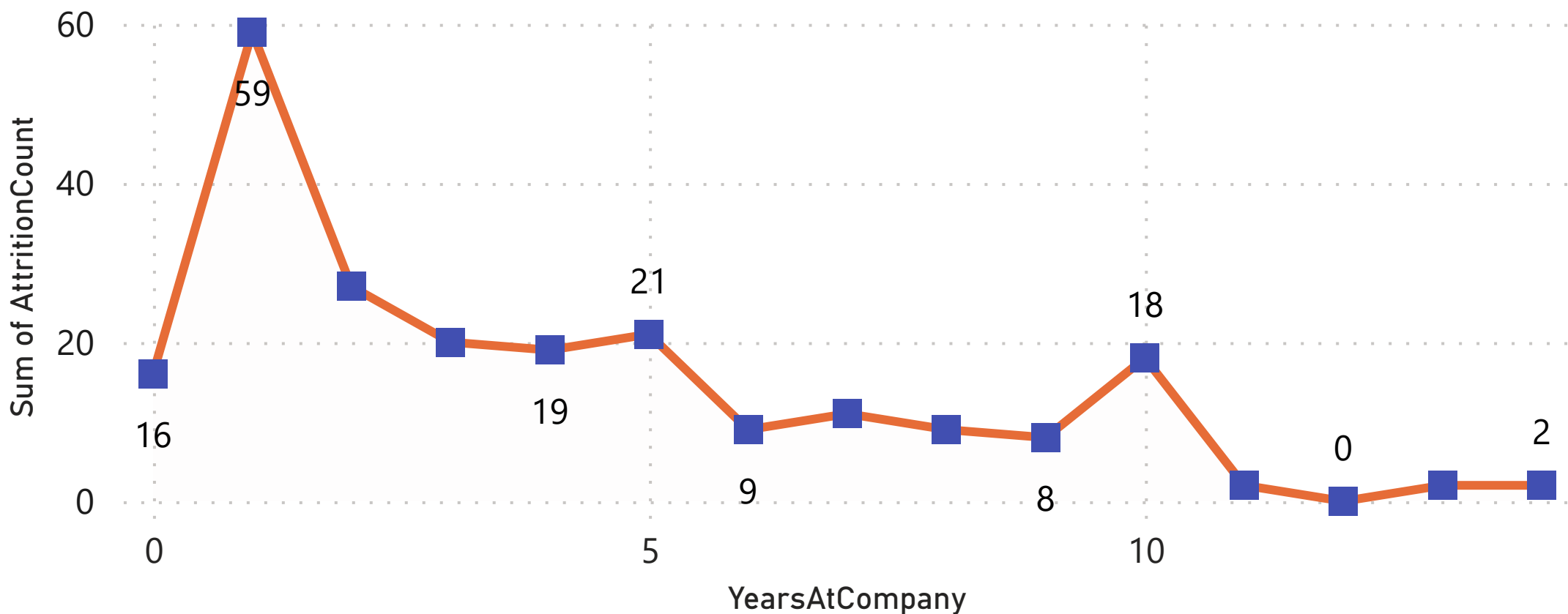
Female

87

EmployeeCount by AgeGroup




Attrition by Years At Company



| Gender<br>EmpID | Female          |                        | Male            |                        |
|-----------------|-----------------|------------------------|-----------------|------------------------|
|                 | Human Resources | Research & Development | Human Resources | Research & Development |
| RM001           | 5k-10k          |                        |                 |                        |
| RM002           | 5k-10k          |                        |                 |                        |
| RM003           | Upto 5k         |                        |                 |                        |
| RM004           | Upto 5k         |                        |                 |                        |
| RM005           | Upto 5k         |                        |                 |                        |
| RM006           | Upto 5k         |                        |                 |                        |
| RM007           | Upto 5k         |                        |                 |                        |
| RM008           | Upto 5k         |                        |                 |                        |
| RM009           | 5k-10k          |                        |                 |                        |
| Total           | 15k+            | 10k-15k                | 10k-15k         | 10k-15k                |

1



237

Sum of AttritionCount

4282

Sum of Education

6.50K

Average of Monthlyl...

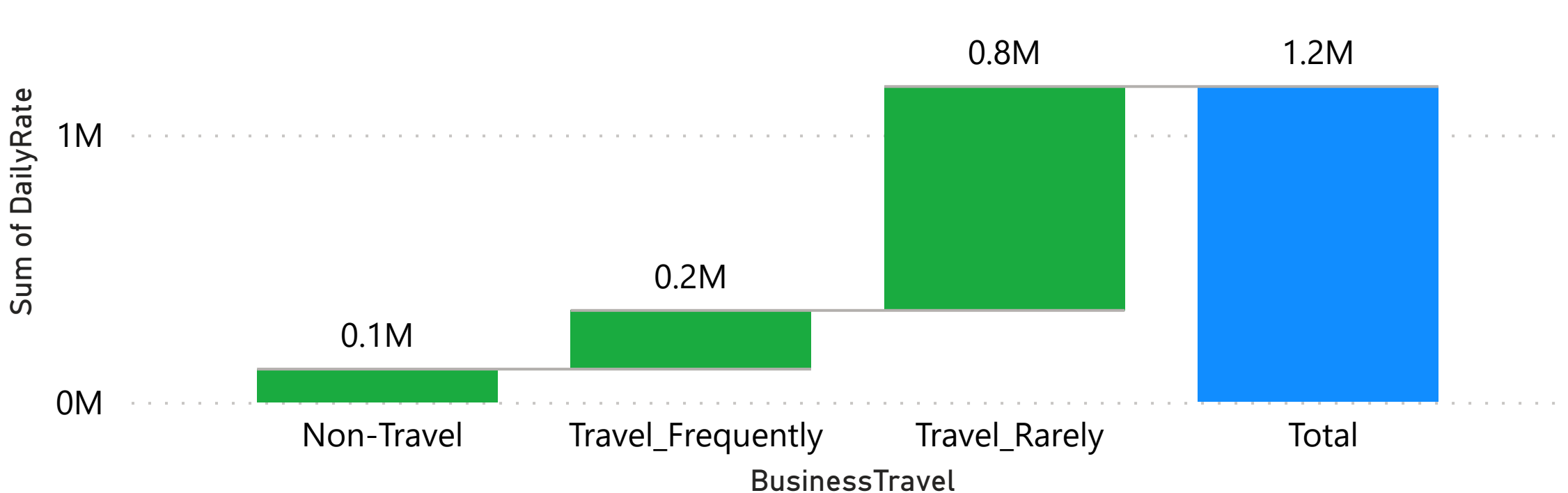
Human Resources

Research &  
Development

Sales

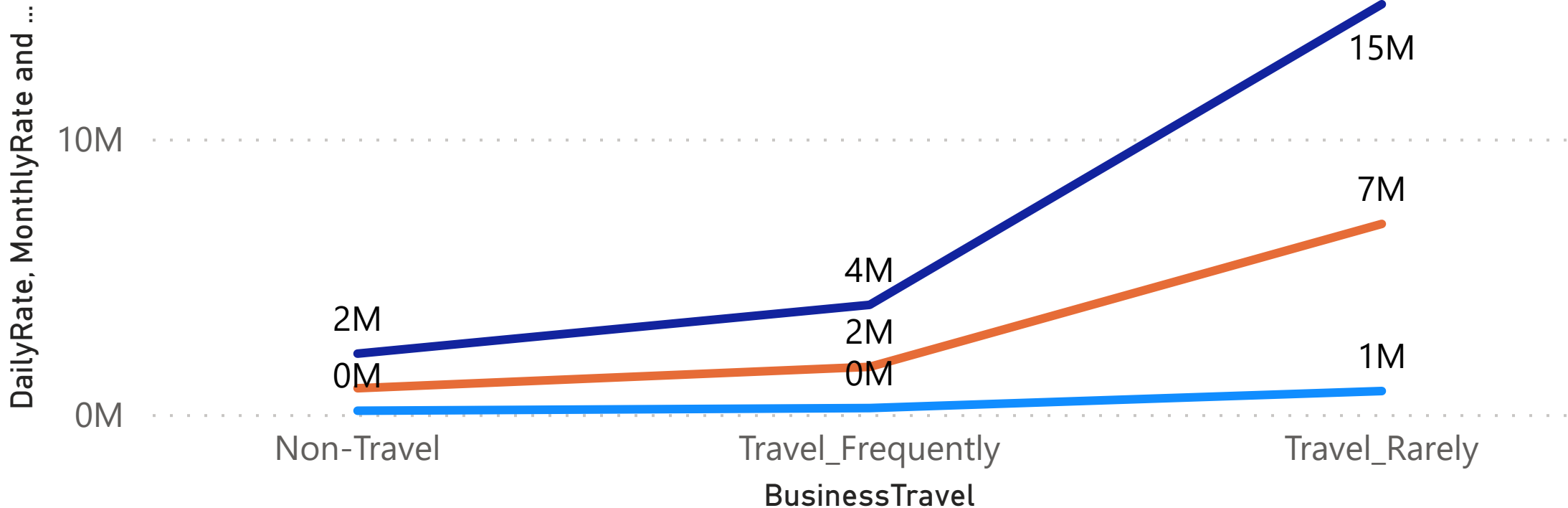
Sum of DailyRate by BusinessTravel

● Increase ● Decrease ● Total



DailyRate, MonthlyRate and MonthlyIncome by BusinessTravel

● DailyRate ● MonthlyRate ● MonthlyIncome



| EmpID | EmployeeNumber | Gender | MaritalStatus | BusinessTravel    | Department             | EducationField | Attrition | MonthlyIncome | Sum of HourlyRate | AttritionR |
|-------|----------------|--------|---------------|-------------------|------------------------|----------------|-----------|---------------|-------------------|------------|
| RM001 | 1              | Female | Single        | Travel_Rarely     | Sales                  | Life Sciences  | Yes       | 5,993         | 94                | 10         |
| RM002 | 2              | Male   | Married       | Travel_Frequently | Research & Development | Life Sciences  | No        | 5,130         | 61                |            |
| RM003 | 4              | Male   | Single        | Travel_Rarely     | Research & Development | Other          | Yes       | 2,090         | 92                | 10         |
| RM004 | 5              | Female | Married       | Travel_Frequently | Research & Development | Life Sciences  | No        | 2,909         | 56                |            |
| RM005 | 7              | Male   | Married       | Travel_Rarely     | Research & Development | Medical        | No        | 3,468         | 40                |            |
| RM006 | 8              | Male   | Single        | Travel_Frequently | Research & Development | Life Sciences  | No        | 3,068         | 79                |            |
| RM007 | 10             | Female | Married       | Travel_Rarely     | Research & Development | Medical        | No        | 2,670         | 81                |            |
| RM008 | 11             | Male   | Divorced      | Travel_Rarely     | Research & Development | Life Sciences  | No        | 2,693         | 67                |            |
| Total |                |        |               |                   |                        |                |           |               | 96860             | 1          |

AttritionRate

Total

15k+

10k-15k

10k-15k

10k-15k

10k-15k

1