



Overall



Vehicle Type



Revenue



Cancellation



Ratings

01-07-2024

31-07-2024



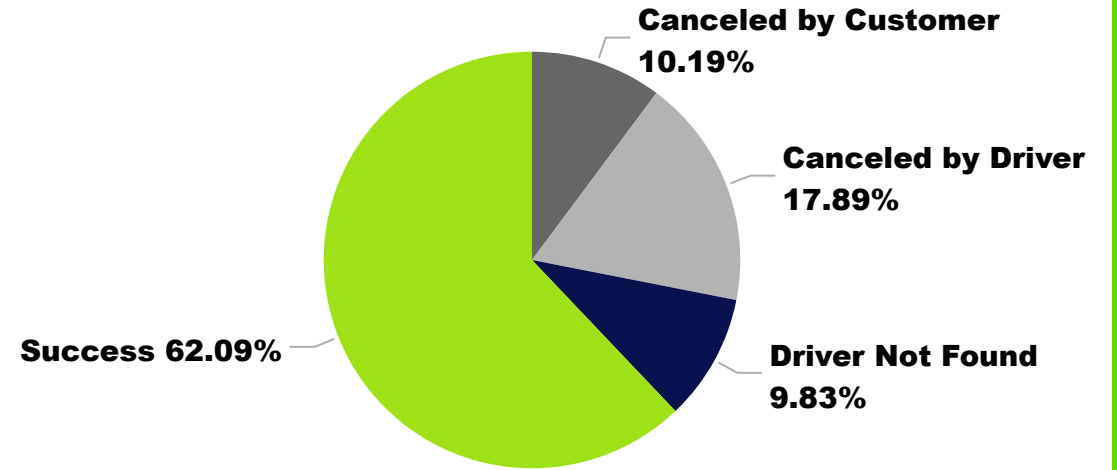
Total Revenue

35M

Total Bookings

103024

Booking Status Breakdown



Ride Volume Over Time





OLA



Overall



Vehicle Type



Revenue



Cancellation










Ratings

01-07-2024



31-07-2024



Vehicle Type	Total Booking Value	Success Booking Value	Avg. Distance Travelled	Total Distance Travelled
 Prime Sedan	8.30M	5.22M	25.01	235K
 Prime SUV	7.93M	4.88M	24.88	224K
 Prime Plus	8.05M	5.02M	25.03	227K
 Mini	7.99M	4.89M	24.98	226K
 Auto	8.09M	5.05M	10.04	92K
 Bike	7.99M	4.97M	24.93	228K
 E-Bike	8.18M	5.05M	25.15	231K



Overall



Vehicle Type



Revenue

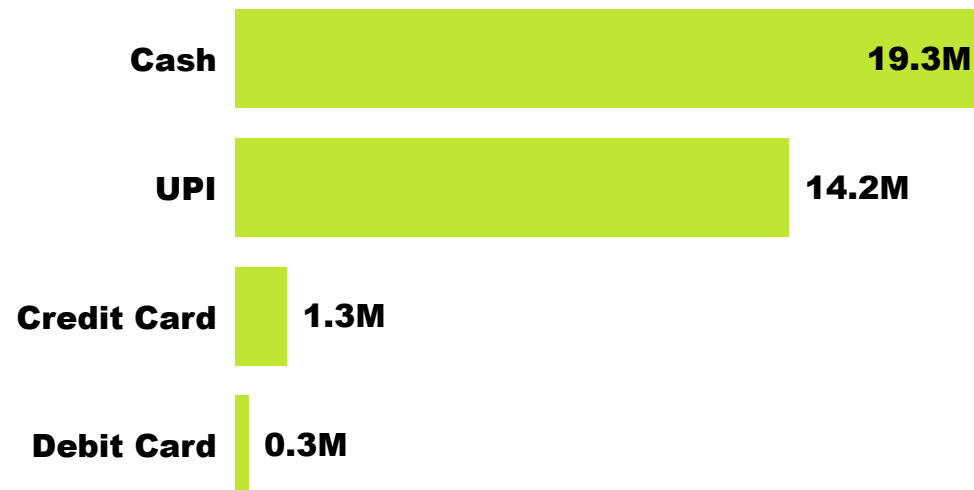


Cancellation



Ratings

Revenue By Payment Method



01-07-2024

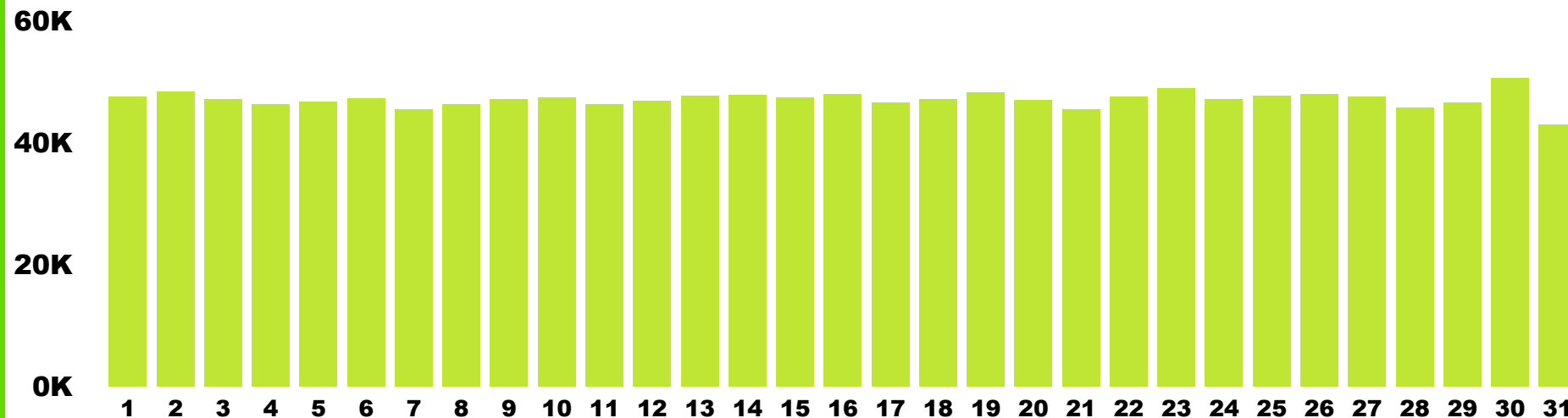
31-07-2024



Top 5 Customers By Revenue

Customer ID	Revenue
CID836942	6019
CID868113	5986
CID695232	5962
CID176493	5944
CID902403	5938

Ride Distribution By Day





Overall



Vehicle Type



Revenue




Cancellation



Ratings

01-07-2024

31-07-2024



Total Bookings

103024

Successful Bookings

63967

Cancelled Bookings

28933

Cancellation Percentage

28.08%

Ride Cancellation Trend By Customer

Driver is not moving towards pickup location

30.24%

Wrong Address 9.57%

Driver asked to cancel
25.43%

AC is Not working 14.93%

Change of plans 19.82%

Ride Cancellation Trend By Driver

Customer was coughing/sick
19.82%

More than permitted people in there
15.32%

Customer related issue
29.36%

Personal & Car related issue
35.49%



Overall



Vehicle Type



Revenue




Cancellation



Ratings

01-07-2024

31-07-2024



Driver Ratings

Prime Sedan	Prime SUV	Prime Plus	Mini	Auto	Bike	E-Bike
3.99	4.01	4.00	3.99	4.00	3.98	4.01

Customer Ratings

Prime Sedan	Prime SUV	Prime Plus	Mini	Auto	Bike	E-Bike
4.00	4.00	4.01	4.00	4.00	3.99	3.99