

DIGITAL PORTFOLIO

STUDENT NAME: KHATIJATUL KUBRA. N

REGISTRATION NO AND

NMID:astvu346M24351


/831104E1C078A35AC8E4B62E9394

DEPARTMENT:COMPUTER APPLICATION

COLLEGE UNIVERSITY:M.M.E.S.

**WOMEN'S ARTS AND SCIENCE COLLEGE/
THIRUVALLUR**

HELLO I'M KHATIJATUL KUBRA. N


- ▶  ABOUT ME
- ▶ I'm a student with a strong interest in technology, design, and problem-solving.
- ▶ I enjoy developing projects, experimenting with creative ideas, and exploring modern tools.
- ▶ I believe in combining technical skills with creativity to bring impactful solutions.

AGENDA

- ▶ 1. PROBLEM STATEMENT
- ▶ 2. PROJECT OVERVIEW
- ▶ 3. END USERS
- ▶ 4. TOOLS AND TECHNOLOGIES
- ▶ 5. PORTFOLIO DESIGN AND LAYOUT
- ▶ 6. FEATURES AND FUNCTIONALITY
- ▶ 7. RESULTS AND SCREENSHOT
- ▶ 8. CONCLUSION
- ▶ 9. GITHUB LINK

1. PROBLEM STATEMENT

- ▶ The key challenge is to design a well-structured and professional portfolio.
- ▶ It should effectively highlight skills, academic achievements, and project work in a digital format.
- ▶ The portfolio must be engaging, user-friendly, and easy to navigate while maintaining a modern and attractive design.



2.PROJECT OVERVIEW

- ▶ A digital portfolio showcasing academic and personal achievements Includes project details, screenshots, and GitHub links Acts as a bridge between academic work and professional opportunities.
- ▶ This is a personal portfolio website that highlights technical skills, education, projects, and contact details in a user-friendly design.

3.END USERS

- ▶ Students (academic projects, resumes).
- ▶ Job seekers (to share with recruiters).
- ▶ Freelancers (to show clients).
- ▶ Professionals (to highlight experience and achievement).

4. TOOLS AND TECHNOLOGIES

1. Frontend: HTML, CSS, JavaScript
2. Backend (Optional): Node.js, Python
3. Database: MySQL, MongoDB
4. Design Tools: Canva, Figma, PowerPoint

5.PORTFOLIO DESIGN AND LAYOUT

- ▶ A portfolio is a structured way to showcase your skills, projects, achievements, and personality. The design is how it looks (colors, fonts, visuals), while the layout is how content is arranged (sections, navigation, flow).
- ▶ Simple, clean, and professional design. Sections like Home, Education, skills, projects, and Contact arranged horizontally.

6. FEATURES AND FUNCTIONALITY

- ▶ Personal Information & Profile Picture.
- ▶ Academic details and certifications.
- ▶ Skills & technical expertise.
- ▶ Project descriptions with images/screenshots.
- ▶ Downloadable resume option.
- ▶ Links to GitHub/LinkedIn.

7.RESULTS AND SCREEN SHORTS



ABOUT ME AND SKILLS SECTION

About Me


Hi — I'm Khatijatul Kubra.N. I enjoy building user-friendly web interfaces, solving problems, and learning modern web tools. I focus on accessible, responsive, and enjoyable experiences.Iam a passionate web developer with a strong foundation in HTML,Css,javascript and basic frameworks like bootstrap I enjoy building Responsive and user-friendly websites, and iam eager to apply and apply skills to real-World Project.

Skills

HTML & CSS



Responsive Design



JavaScript



Problem Solving



PROJECTS SHOWCASE PAGE

Projects

Personal Portfolio

A responsive portfolio website showcasing projects and contact info. Built with HTML, CSS, and vanilla JS.

[Demo](#)[Code](#)

Todo App

Simple todo list with localStorage persistence and filters.

[Demo](#)[Code](#)

Color Picker

Interactive color generator with presets and copy-to-clipboard feature.

GET IN TOUCH CONTACT ME

Contact

If you'd like to collaborate, ask a question, or invite me to a project, email me at:

Khatijatulkubrak2@gmail.com

Or send a quick message:

Name

Email

Message

Send Message

8.CONCLUSION

- ▶ The portfolio highlights academic and personal skills Acts as a professional showcase for future opportunities Helps in career development and networking.
- ▶ It Helps Students and Professionals stand out by Going beyond a traditional Resume.

9. GITHUB LINK

► <https://github.com/username/My-Digital-Portfolio>

THANK YOU

