

Screenshots of Program

GROUP 4 SUPERMARKET BILLING SYSTEM

Main

The screenshot shows the main interface of the SuperMarket Billing System. It features a dark blue header with the title "SUPERMARKET BILLING SYSTEM". Below the header, there are sections for "Customer Details" (Name, Phone Number, Bill Number, and a SEARCH button), "Hygiene" products (Bioderm, OralB ToothBrush, Ethyl Alcohol, Joy Tissue, Julcy Cologne, Rexona Men/Women, Colgate ToothPaste), "Groceries" products (Hasmine Rice, White Sugar, Canola Oil, Argentina Cornbeef, Magic Sarap, Chopseuy Veggies, Boneless Bangus), and "Drinks" products (Mountain Dew, Coke, Sprite, Pepsi, GinBilog, Alfonso, GSM Mojito). A "Bill Area" is visible on the right. At the bottom, there are input fields for "Hygiene Price", "Hygiene Tax", "Grocery Price", "Grocery Tax", "Drinks Price", and "Drinks Tax", along with buttons for "Total", "Bill", "Email", "Print", and "Clear". The Windows taskbar at the bottom shows the date as 09/12/2023 and the time as 11:40 am.

When you fill up the information and put the quantity of products that customer bought with receipt on bill area

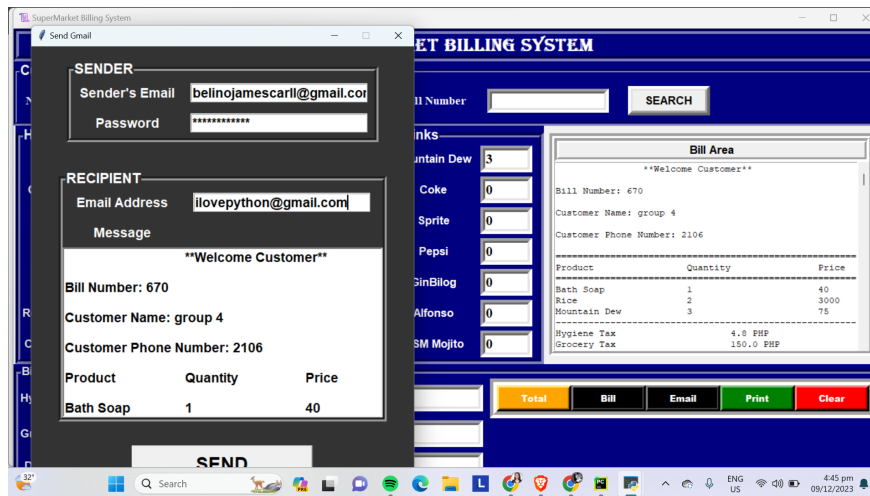
This screenshot shows the SuperMarket Billing System interface with data entered. The "Customer Details" section has "Name" set to "group 4" and "Phone Number" set to "2106". The "Hygiene" section has "Bioderm" set to 1, "OralB ToothBrush" set to 0, "Ethyl Alcohol" set to 0, "Joy Tissue" set to 0, "Julcy Cologne" set to 0, "Rexona Men/Women" set to 0, and "Colgate ToothPaste" set to 0. The "Groceries" section has "Hasmine Rice" set to 2, "White Sugar" set to 0, "Canola Oil" set to 0, "Argentina Cornbeef" set to 0, "Magic Sarap" set to 0, "Chopseuy Veggies" set to 0, and "Boneless Bangus" set to 0. The "Drinks" section has "Mountain Dew" set to 3, "Coke" set to 0, "Sprite" set to 0, "Pepsi" set to 0, "GinBilog" set to 0, "Alfonso" set to 0, and "GSM Mojito" set to 0. The "Bill Area" on the right displays the following information: "Welcome Customer", "Bill Number: 670", "Customer Name: group 4", "Customer Phone Number: 2106", and a table of products and prices. The "Bill Menu" section at the bottom shows "Hygiene Price" as 40 PHP, "Hygiene Tax" as 4.8 PHP, "Grocery Price" as 3000 PHP, "Grocery Tax" as 150.0 PHP, "Drinks Price" as 75 PHP, and "Drinks Tax" as 6.0 PHP. The Windows taskbar at the bottom shows the date as 09/12/2023 and the time as 4:45 pm.

Product	Quantity	Price
Bath Soap	1	40
Rice	2	3000
Mountain Dew	3	75
Hygiene Tax		4.8 PHP
Grocery Tax		150.0 PHP

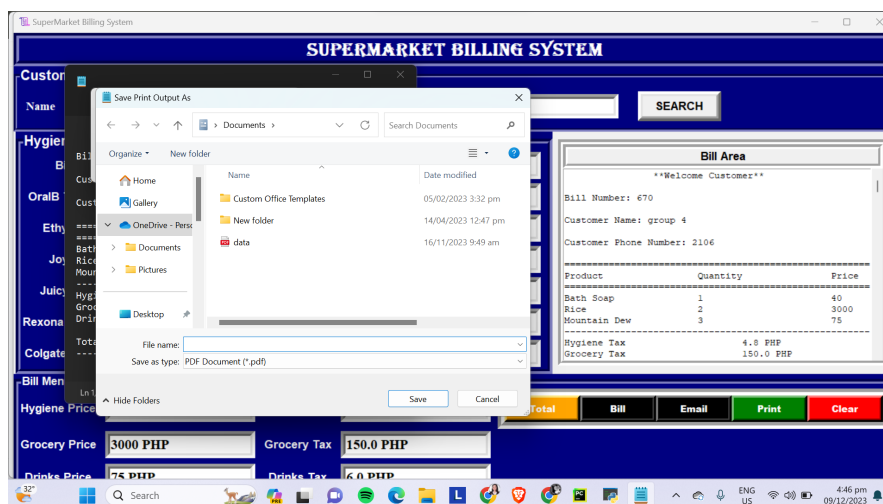
The system will ask if you want to save the bill

This screenshot shows the SuperMarket Billing System interface with a success dialog box displayed. The dialog box has a title bar "Success" and a message "Bill Number 670 is saved successfully". The background interface is the same as the previous screenshot, showing the "Customer Details", "Hygiene", "Groceries", "Drinks", "Bill Area", and "Bill Menu" sections. The Windows taskbar at the bottom shows the date as 09/12/2023 and the time as 4:46 pm.

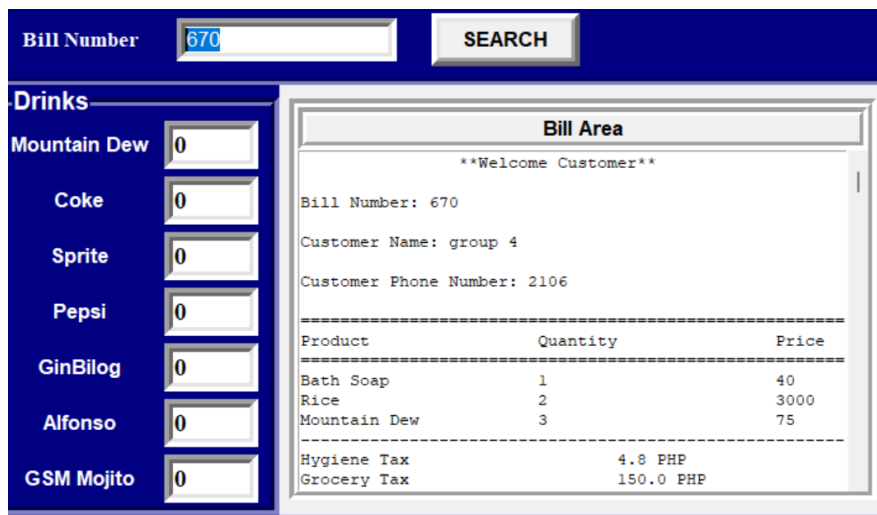
If you click the Email button it will display a tab like this



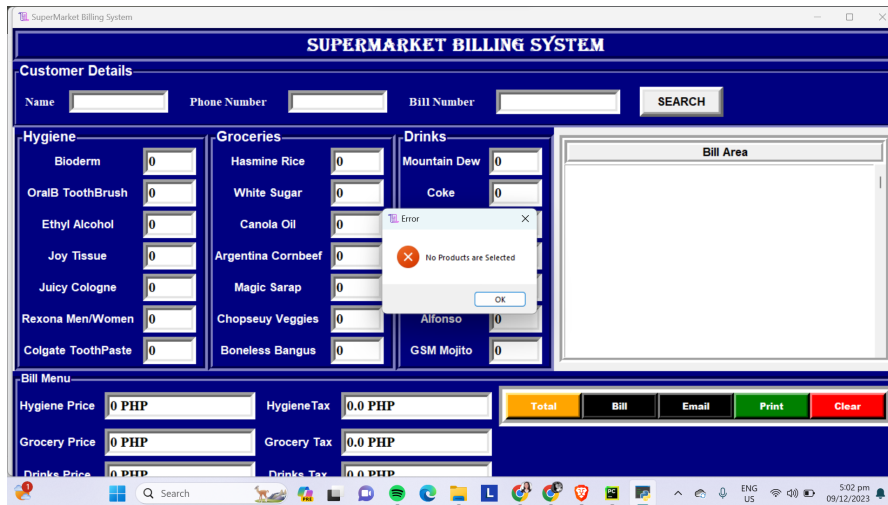
If you click the print button it will save it in your desire location of storage as a pdf file



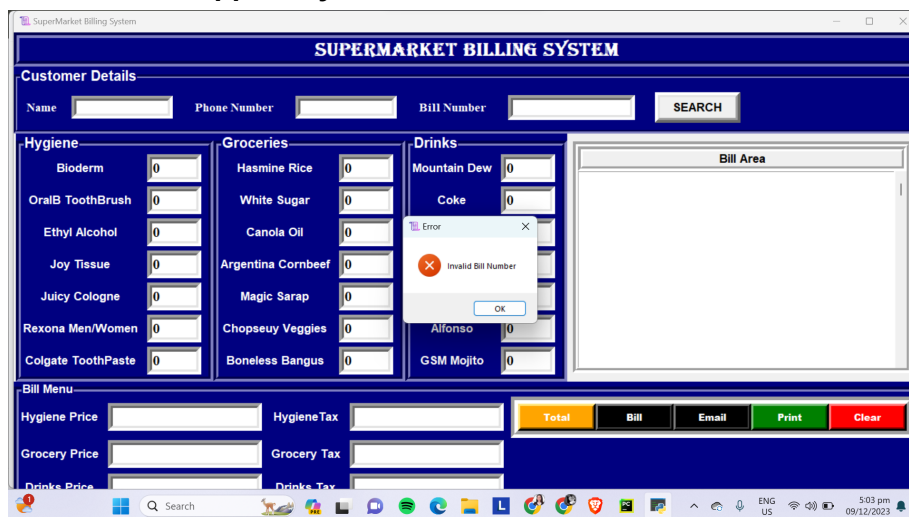
This is the bill area where we can see the receipt and if you type your bill number it will display your receipt



This what happen if you click the total button + bill button without selecting product



This is what happen if you click the search on bill number with a incorrect bill number



This is the screenshot of the sent email by program to customer

