

HR ANALYSTICS DASHBOARD



Employee Count
1,470

Attrition Count
237

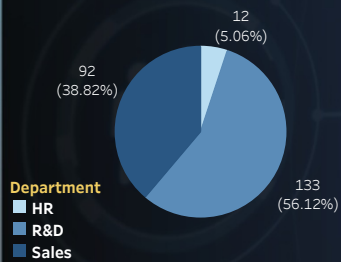
Attrition Rate
16.12%

Active Employees
1,233

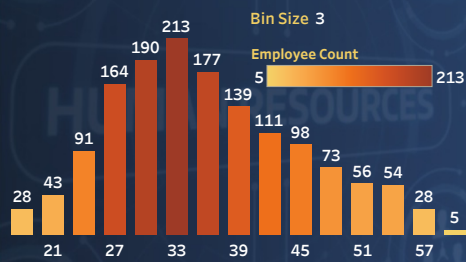
Avg. Age
37

Attrition by Gender
Female 
Male 

Department wise Attrition




No of Employee by Age Group



Job Satisfaction Rating

Job Role	1	2	3	4	Grand ..
Healthcare Re..	26	19	43	43	131
Human Resour..	10	16	13	13	52
Laboratory Te..	56	48	75	80	259
Manager	21	21	27	33	102
Manufacturin..	26	32	49	38	145
Research Dire..	15	16	27	22	80
Research Scie..	54	53	90	95	292
Sales Executive	69	54	91	112	326
Sales Represe..	12	21	27	23	83
Grand Total	289	280	442	459	1,470

Education Field wise Attrition



Attrition Rate by Gender for diffrent Age Group

