

Credit Card Customer Report

Week_Start_Date

All

Medium

Low

High

Revenue

55M

Income

576M

Total Interest

8M

CSS

3.19

M

30M

F

25M

Q4

Q3

Q2

Q1

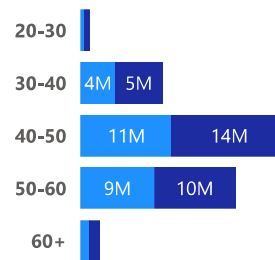
Swipe

Online

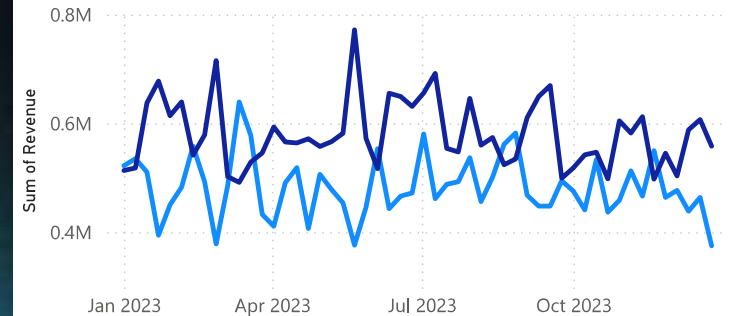
Chip

Customer_Job	Sum of Revenue	Sum of Income	Sum of Interest_Earned
Businessman	17387832	186959919	25,39,390.31
White-collar	10114656	103930055	14,41,073.93
Selfemployeed	8261758	75313288	11,19,741.81
Govt	8111701	88773989	11,60,016.37
Blue-collar	6904279	72262158	9,52,800.57
Retirees	4535184	48675030	6,30,359.24
Total	55315410	575914439	78,43,382.23

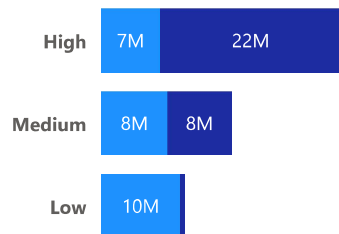
Revenue by Age Group



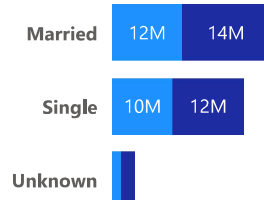
Revenue by Week



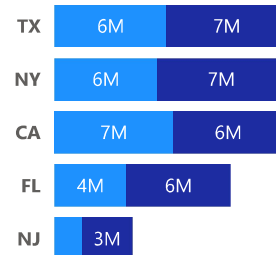
Revenue by Income Group



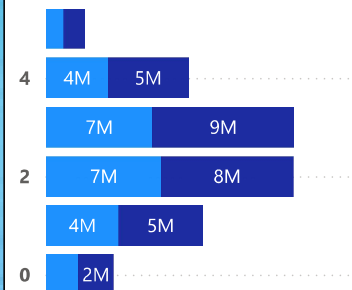
Revenue by Marital Status



Top 5 States



Dependent Count



Revenue by Education

