

# Bangalore Smart Building Dashboard

647

Water Usage

41

Indoor Air Quality

109

Energy Consumption

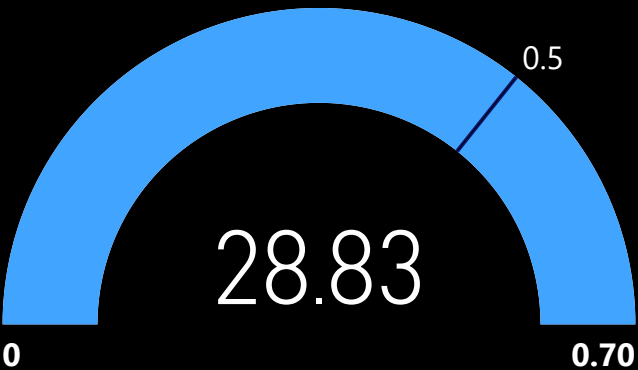
77

Occupancy Rate

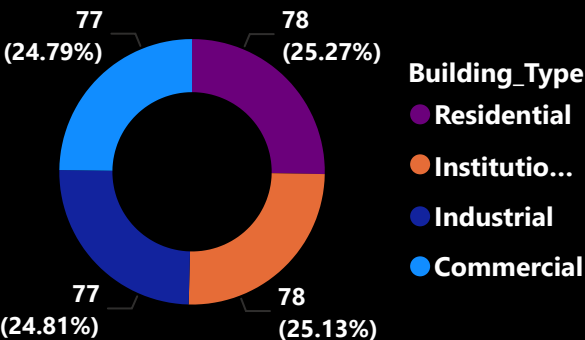
297

Green Certified

## Current Recycling Rate vs Target



## Average of Occupancy\_Rate by Building\_Type



Area

All

Building\_...

All

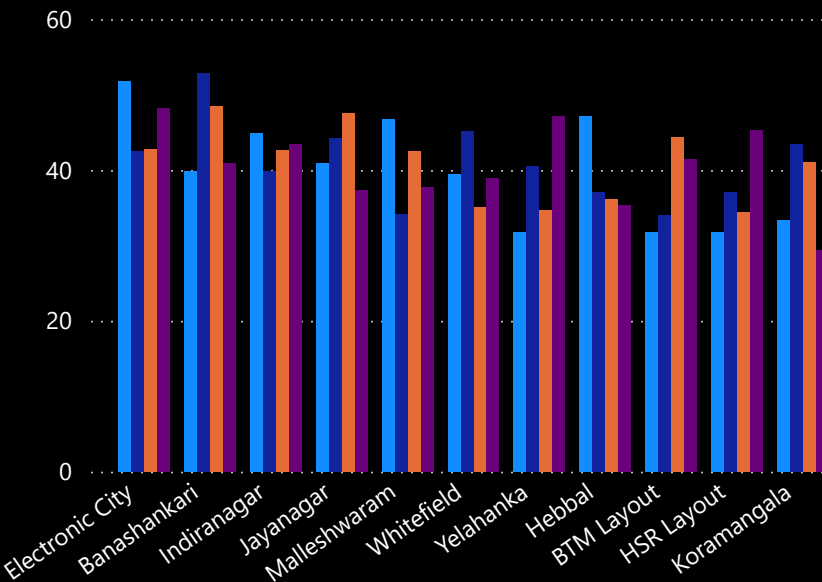
Construc...

All

Area	Avg Water Usage	Building_Type
Banashankari	618.58	Commercial
Banashankari	883.21	Industrial
Banashankari	600.47	Institutional
Banashankari	562.07	Residential
BTM Layout	644.04	Commercial
BTM Layout	647.85	Industrial
BTM Layout	641.48	Institutional
BTM Layout	621.45	Residential
Electronic City	672.83	Commercial
Electronic City	627.12	Industrial
Total	647.02	

## Average Indoor Air Quality by Building Type and Area

Building\_Type ● Commer... ● Industrial ● Instituti... ● Residen...



## Energy Consumption Per Square Meter by Building Type and Area

Building\_Type ● Commer... ● Industrial ● Instituti... ● Residen...

