



D2

Download

ppt



Category

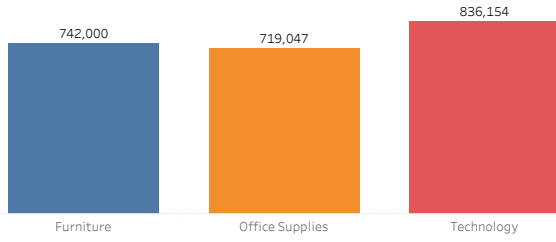
- ☒ Furniture
- ☒ Office Supplies
- ☒ Technology

Region

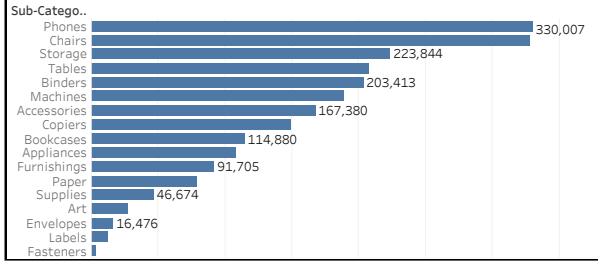
- ☒ Central
- ☒ East
- ☒ South
- ☒ West

Super Store Analysis

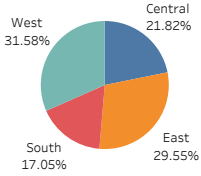
Category wise sales



Sub Category wise sales



Region based sales



KPI Info

Total Sales:
2,297,201

Total Profit:
286,397

Profit Margin:
12.47%

Mapping chart

